

# **LEARNER'S GUIDE TO PULAR (FUUTA JALLON)**

Includes 9 Competences & 4 Texts Funny Pictures Dialogues

Vocabulary Phrasebooks Grammar Exercises Cultural Notes

Reference Tables Historical Background Unsolicited Advice

# Contents

# Introduction

	About Pular	i
	A brief history of the Fuuta-Jallon Fulbe	i
	How to use this book	ii
	Tips on learning Pular at post	ii
	Working with an informant	iii
	About mixing Pular and French	iii
	Other Pular resources	iv
	Pular texts	
	About this edition	V
Con	npetences	
	[ Greetings ]	1
	[ Introductions ]	7
	[ Family ]	13
	[ Places & Things ]	23
	[ Food ]	33
	[ Body ]	43
	[ Shopping ]	
	[ Travel & Directions ]	
	[ Daily Activities ]	
Tex	ts	
	[ Ceremonies ]	87
	[ Fable ]	97
	[ Useful Advice ]	103
	[ Oral History ]	107
Ref	erence Tables	
	Table 1. Comprehensive chart of verb endings	109
	Table 2. Examples of the most common verb forms	110
	Table 3. Personal Pronouns	113
	Table 4. Class system summary	114
	Table 5. Class pronouns	
	Table 6. Some common irregular adjectives	
	<b>o</b>	

# Introduction

# **About Pular**

Pular is in the Atlantic branch of the Niger-Congo language family. Other languages in the Atlantic branch are Wolof, Serer, Koñagi, Baga, Landuma, and Kissi. The Mandé branch is also in the Niger-Congo family, and includes Maninka, Susu, Jakanke, Jalonke, and Soninke.

The dialect taught in this book, known as **Pular Fuuta**, is spoken in the area that once comprised the theocratic kingdom of the Fuuta Jallon (most of which is in modern-day Guinea). Other dialects in the area are **Fulakunda**, spoken in Casamance (southern Senegal) and parts of Guinea-Bissau and Gambia; and **Pulaar**, the language of the Toroobe (Toucouleur) in Northern and southeastern Senegal and southern Mauritania (as well as in Dinguiraye in Guinea). Other forms of Pular are spoken in Niger, Mali, Nigeria, Burkina Faso, and Cameroon. Linguists sometimes refer to Pular and its first cousins by the generic name of **Fulfulde**.

It is a useful language in West Africa, not only because it has relatives in so many different countries, but also because the Fulbe-Fuuta are everywhere. As a result of large emigration movements over the last 50-60 years, every West African capital has a colony of Fulbe traders, merchants, etc. Today there are over 2.5 million speakers of the Fuuta Jallon dialect, out of around 14 million Pular speakers total.

# A brief history of the Fuuta-Jallon Fulbe

You may hear a lot of stories about the origin of the Fulbe<sup>1</sup>: they came from Ethiopia, they came from Australia, they're the lost tribe of Israel, and so on. There are several causes for this speculation: The French wondered about their light skin and fine features, and their language seemed unrelated to any of the surrounding languages; add to this the fact that there are credible historical sightings of the Fulbe as far east as Libya and Egypt. And the Fulbe themselves like the idea that they are somehow mysterious, different from (and perhaps superior to) their neighbors.



More recent research in anthropology and linguistics lends support to the following story: The Fulbe originated north of the Senegal river, in what is now Mauritania. They traveled widely; some wandered east, where they were islamicized by Arabs or Berbers, and eventually returned west.

The Fuuta Jallon was settled by the Fulße in two waves: the first, possibly as early as the 13<sup>th</sup> century, consisted of pagan (non-Islamic) Fulße, known as **Pulli**. The second began in the 16<sup>th</sup> century and consisted of Moslem Fulße from Macina in what is now the republic of Mali.

This clan of Fulbe originally shared the Fuuta Jallon with its other inhabitants, non-Muslim Fulbe and Jallonke. Sometime in the 17<sup>th</sup> century, though, they became fed up with the pagans' drinking and dancing, and declared holy war. This **jihad** was long and bloody and featured a number of atrocities, if the Fulbe's own oral history is to be believed. When the dust settled (around 1725), the Muslim Fulbe had established a federal theocracy under Islamic law, with a central ruler in Timbo (near present-day Mamou), a holy city

Approximate extent of the Islamic kingdom of the Fuuta Jallon, 19th century. Towns established or made important by the French are in parentheses.

INTRODUCTION

<sup>&</sup>lt;sup>1</sup> Also known as the **Peulh** (the Wolof word for them) or the **Fula** (the Hausa word for them). **Fulbe** is what they call themselves (**Pullo** in the singular).

### MARGINALIA



A **tindol** is a proverb or pithy saying. We've featured a few of our favorites more or less at random throughout the chapters.



Pular is a lot more different from English than, say, Spanish or French. This means that many concepts are expressed in fundamentally different ways. Throughout this book we try to explain common words that may have no direct equivalent in English, but which are essential to the way the Fulbe express themselves.



No language exists in a vacuum; it is impossible to understand Pular without understanding the culture of the Fulbe. Each chapter includes cultural notes to provide context for the language and to prepare the learner for life in the Fuuta. Many of these notes include set phrases that are useful in certain situations. The grammar or vocabulary presented in these phrases may not be covered until later in the book.

in Fougoumba, and seven other provinces (**diwe**) with a certain amount of autonomy. Labe quickly became the wealthiest and most powerful of these, expanding its borders to the north and west until it encompassed an area nearly as long as the rest of the kingdom put together.

From the outset this kingdom was plagued by power struggles. The descendants of the first **Almaami** (Imam/king) quickly split into two houses, the **Alfaya** and the **Soriya**, which fought more or less incessantly throughout the history of the kingdom.

For a while a system of *bicephalism* was formalized, in which there were always two Almaamis, one from each house, who would trade off power every two years. In practice this didn't work out very well, as one might expect; and reigning Almaamis stood a good chance of having their heads cut off and delivered in a gourd to the Almaami-in-waiting.

The French were able to establish themselves in all the surrounding areas long before they made any headway in the Fuuta. They were finally able to capitalize on internal power struggles, and on Labe's hopes for greater autonomy. In 1896, at the battle of Pore-Daka, the French, along with the armies of **Alfa Yaya**, chief of Labe, defeated the last Almaami, **Buubakar Biro**.

The colonial authorities moved quickly to consolidate their power over the area, putting puppet chiefs in place, dividing the Fuuta in order to strengthen leaders favorable to them, and little by little diluting the role of the Almaami. As Alfa Yaya watched his authority slip away, he tried to organize an uprising against the colonists; but his plot was discovered, and he was sent into exile. He died in a prison colony in Mauritania.

# How to use this book

This book was written to complement and support an intensive 3-month training for Peace Corps volunteers. It is primarily intended to be used alongside daily classes led by an instructor who is a native speaker of Pular. It is also designed to serve as a reference and study tool for the volunteer once at site, whether or not they received extensive language training beforehand.

The vocabulary, texts, and examples draw heavily from the experience of volunteers, and the competences reflect the communications needs of someone living and working in a village or town in the Fuuta Jallon.

Having said all that, there is no reason why this book couldn't be used by someone learning en-

tirely on their own, or by someone with needs different from those of a PCV. We hope that travelers, researchers, development workers, missionaries, and others might find this guide useful.

The book is divided into two parts: 9 competence-based chapters, based on cartoon dialogues, which can be covered in three months of training; and 4 chapters based on texts, intended for independent study at site. These texts are considerably more difficult than the dialogues given in the competences; they are raw excerpts from documents written by and for native speakers, and have not been simplified for the learner. They offer a variety of writing styles and illustrate some more advanced grammatical structures.

Each chapter includes one or more dialogues or texts, a vocabulary list, one or more points of grammar, cultural notes, and exercises. For those using this book to study independently, we suggest the following approach to each chapter:

- Read the **dialogues** or text, trying to figure out words you don't understand from the pictures or the context, before peeking at the vocabulary list. In the vocabulary lists, we've tried to be comprehensive; don't be intimidated. The lists are intended to serve as a reference, and you shouldn't feel that you need to memorize every word right away. Sometimes the essential beginners' vocabulary is highlighted; focus on this, then learn more of the vocabulary when you can.
- ② Review the **grammar** points, looking back to the dialogue or text for examples. Don't be intimidated by the grammar either; it is there for your reference. Just read through it once, then refer back to it when necessary. These explanations are here to help answer any questions you may have about the way the language works, not to make you feel like you don't speak Pular until you master all the rules.
- Work the **exercises**, then have a native speaker help you correct your work (see below for more about working with an informant). Do them in pencil and fix any errors, so that the worked exercises themselves provide a useful resource.

# Tips on learning Pular at post

Not everyone has the benefit of months of intensive language training before arriving at post; even if you did have this training, you will need to continue to put effort into learning the language on your own once you're at your site.

Perhaps this goes without saying, but we'll say it anyway: this book should not be the focus of your self-directed language study. You will learn Pular from Pular speakers, not from a book; this manual is just a crutch, a reference to help answer your questions, a shortcut to understanding how the language works.

You need to spend a lot of time just listening to Pular being spoken, but you also need time focused on studying the language. Hire a tutor-/informant, make a schedule, and keep to it.

Much of the following advice is summarized from *Learning a Field Language* by Robbins Burling (Ann Arbor: U. Michigan Press, 1984), which is full of helpful hints and takes about an hour to read cover to cover. It is a small green paperback; Peace Corps has many copies.

- Focus on comprehension rather than production. Once you can understand a certain percentage of what is being said, you will begin to make much more rapid progress. You will come to speak correctly without having to think about the grammar involved, because you already have an ear for what "sounds right."
- When you do speak Pular, don't be afraid to make mistakes. Focus on getting out whatever message it is you want to communicate. In fact, it is better if your Pular is a little broken, because this indicates that you are learning, and prompts the other person to speak slowly and be patient with you.
- Focus on vocabulary rather than grammar. Your priority is to communicate, not to speak elegantly. You can get by with a minimum of grammar; "me want water" is understandable and unambiguous. Without vocabulary, you can neither speak nor understand.
- *Use mnemonic tricks* to learn many words quickly: associate a Pular word with a similar-sounding English word, and then make up a visual association between the two concepts, no matter how far-fetched. **Dogugol** means "to run"; so picture a dog running. **Ngesa** means "field"; so picture a flock of geese sitting in a field.

# Working with an informant

If you hire someone to help you learn Pular, you should not think of them as your teacher or tutor. Very few Fulbe have ever needed to think about how Pular grammar works or have been trained to teach Pular as a second language. If they are edu-

cated, they may try to shoehorn Pular into French grammatical structures they have studied.

You should think of this person as an *informant*, a natural source of authentic Pular speech. This book should be able to answer your grammatical questions. Your informant is there to provide you with spontaneous spoken language to learn from, and to help you build your vocabulary.

You will need to take the lead in giving structure to sessions with your informant; decide what you want to learn, and how you want to go about it.

More advice:

- Use a tape recorder. Give your tutor a topic and have them speak for three–five minutes into the tape recorder; even better, record a conversation between two people. Transcribe the recording with their help. Afterwards listen to the recording over and over until you can understand everything that is said without referring back to your notes. Completing this exercise just once can push your ability to understand spoken Pular to a new level.
- Don't start from French. Don't ask, "How do you say X in Pular?" This forces your informant to grope for a Pular equivalent to a French word, when such an equivalent may not really exist, or where several different words could be used in different contexts. Rather, have your informant generate speech, and then attempt to understand the words he or she has spontaneously used.
- Dedicate a lot of time to learning the language when you first arrive at post, particularly if you are a health or NRM volunteer and don't have a lot to do at first. This is the time you should spend getting to know your community, and learning Pular is an integral part of that process. Research shows that the more hours a day you spend studying a language, the more you get out of each hour; in other words, you get more from studying four hours a day for a week than from studying one hour a day for four weeks. This investment in time will serve you well once you shift into a more active role in your community.

# **About mixing Pular and French**

Pular borrows promiscuously from other languages—and this dialect does so more than

INTRODUCTION iii

others. For obvious reasons, most religious and legal terminology comes from Arabic; and huge amounts of French vocabulary have made their way into everyday conversation. There are also words from English, Portuguese, Malinke, Susu, Wolof, and others.

Every learner of Pular will need to strike a balance between using French words when appropriate, and speaking as pure a Pular as possible without using French as a crutch. On the one hand, if a French word is more widely used and understood than the "pure" Pular equivalent, then it makes more sense to use the borrowed term; for instance, fuleer (from fleur) is more widely used to say "flower" than pindi (the correct Pular word). And it makes little sense to make up words in Pular when there is already a French word being used; thus we prefer **soferjo** (from *chauffeur*) "driver," rather than the contrived doginoowo ("one who causes to run"). We don't tell you how to tell clock time in Pular because no one ever does so; everyone either uses the French words (or the Arabic prayer times).

On the other hand, one can easily get into the lazy habit of lapsing into French when the Pular word doesn't come to mind; in fact, many educated Fulbe speak this way. The danger is that this reliance on French may prevent you from expanding your vocabulary and refining your Pular.

In this book we try to teach Pular as it is spoken today by the average Pullo who speaks little or no French; if you are learning Pular, it is presumably in order to communicate with this person. This still includes borrowed vocabulary, but only those words that have been absorbed into the language and are universally understood by the Fulbe.

Depending on a given word's degree of assimilation into the Pular language, we either render it in the Pular orthography (**dwaagol**, to need to, from *doit*) or in its original French spelling, in italics (*huit heures trente*).

# **Other Pular resources**

This manual is intended to give an introduction to the basics of the Pular language. There is a great deal that has been deliberately left out or simplified to keep things accessible and friendly. The learner who wishes to study the language seriously on their own may find that this book doesn't go deep enough or that some of the complexities of the language have been smoothed over.

The Protestant missionaries in Labe and Conakry, some of whom are trained linguists working

to translate the Bible into Pular, are the best source of Pular learning materials. The Peace Corps resource centers in Conakry and Labe also have a variety of documents. Here are some of the most useful resources for continued study.

- Evans, Barrie. Teaching Grammar of Pular (Christian Reformed World Missions). This is the most complete and reliable Pular grammar around, and most of the grammatical explanations in this book are based on it. It was written by a missionary linguist, and some may find the technical language and occasional forays into obscure points of linguistics intimidating; but this is the definitive guide to the language and there are few grammatical questions it doesn't answer. It is available at cost from the missionaries in Labe. Fuzzy copies of an older draft version are floating around Peace Corps as well.
- Evans, Barrie. Dictionnaire Pular-Français-Anglais (Christian Reformed World Missions). This companion volume to the Teaching Grammar is the most thorough dictionary we know of. Although it is officially still a work in progress, the missionaries in Labe may provide you a copy of the most recent version for the cost of reproducing it.
- Fagerberg-Diallo, Sonja, Ph.D. *Pular: A* Guide for the Dialect of Fuuta Jallon (Guinea) (Joint Christian Mission to West Africa). Written by a linguist who has studied a number of Fufulde dialects, this book complements Evans in some ways: it provides a wealth of cultural and historical background, and a number of useful annotated texts; and it puts this dialect in the context of its near relatives. However, some of the grammar explanations are just wrong, and a number of phrases from other dialects—which would be incomprehensible to most Fulbe Fuuta—have crept in; so use with care, and with the help of a local informant. Peace Corps has a number of red, hard-bound copies.

# **Pular texts**

You may find written texts a useful tool for learning the language. One way to obtain large quantities of text to work with is to record *radio rurale* broadcasts (*Contes et légendes en langue Pular* or *Tinndi e Taali e Haala Pular*, Wednesdays at 11:00 p.m. is often good). Even better, give people a topic and have them talk into a tape recorder; and

then transcribe (see "Tips on learning Pular at post," above)

Here are some other sources of text:

- **Diallo, Abdalla.** *Taall.* These 19 folk tales were compiled as a masters' thesis at Kankan University. They provide a wealth of raw material, and the stories provide an interesting look at the Pullo imagination at work. Peace Corps has a few copies, and so do the missionaries in Labe.
- Diallo, Al-Hajji Malaado Baame-Kuree. *Taarixa Fii Alsilaamaaku* (History of the Islamic State). This is a transcription made by Barrie Evans of an oral history of the Islamic state of the Fuuta Jallon. The English translation is included, which makes it a very useful study tool; and the story itself is fascinating.
- Diallo, Aliou et Abdourahmane Diallo (trans.) Anndugol fii Danndugol: Savoir Pour Sauver en Pular (Service National d'Alphabétisation, 1995). This 90-page guide to basic health care is particularly useful for health volunteers. There are chapters on birth control, childhood diseases, AIDS, etc.

There are a few publishers in Conakry, such as Editions Ganndal, producing Pular-language books—mostly poetry and songs. These can be found in bookstores around Conakry. The poetry is interesting but often the vocabulary is so elevated and the language so stylized that even native speakers end up scratching their heads trying to decipher them.

There are also a number of Pular texts available on the Internet; just type "Pular" into a search engine and see what turns up. Another good starting point is **www.fuuta-jaloo.org**.

# **About this edition**

This is the second edition of this book. The first was written by Alfa Oumar Kona Baldé, with technical assistance and supervision from Mane Sylla of the CHP/Peace Corps training center in Thies, Senegal, in 1998. This second edition was produced by Herb Caudill (PCV Guinea 1997-99) and Ousmane Besseko Diallo.

We have attempted to add in this edition:

- the perspective of recent learners of Pular on how to approach the language;
- volunteers' views on what language (grammar, vocabulary) is most useful;
- enough substance to be useful as a reference at post;
- a functional and compact layout and design to lower reproduction costs; and
- a sense of humor to keep the learner interested and to make the whole process of learning a strange tongue a little more bearable.

We suggest that this approach—collaboration between a Peace Corps volunteer who has learned the language and a trainer who speaks it as his or her mother tongue—is the best way to come up with a manual that is relevant, useful, and user-friendly for volunteers, while remaining accurate.

This is a work in progress, and we welcome advice and criticism from all sides: trainers, trainees, volunteers, Peace Corps staff, and others. This manual is available online at **www.ibamba.net/pular**; the authors' email addresses are given below.

Herb Caudill thanks Ibrahima Barry, Oumar Diallo, Ousmane Besseko Diallo and Mamadou Ciré Pellal Diallo, as well as the people of Maali-Yamberen and surrounding villages, for teaching him Pular before, during, and after his service as a volunteer.

In addition the authors thank those who have looked over the first drafts of this document and who have suggested improvements: in particular, Becky Furth and Beverly Roberts.

### **Herbert Caudill**

herb@ibamba.net

### **Ousmane Besseko Diallo**

besseko@yahoo.fr

Conakry, Guinea, July 2000

INTRODUCTION

# Overview

		VOCABULARY	GRAMMAR	CULTURAL NOTES	KEY WORDS
	0	Basic greetings Questions to which "Jam tun" is the correct answer Alternatives to "Jam tun" Taking leave Polite words Useful phrases for the beginner	■ Spelling and pronunciation	Respect Women and Islam Body language Greetings during prayertime The Will of God Living up to your predecessor	
	0	<ul> <li>Occupations</li> <li>Nationalities &amp; ethnicities</li> <li>Social roles</li> <li>Phrasebook: Introductions</li> <li>A couple of handy words</li> <li>C'est madame ou mademoiselle?</li> </ul>	■ Personal pronouns	■ Will you marry me? ■ Last name games	ko wonaa
S	€	<ul><li>Family Members</li><li>Phrasebook: Introductions</li><li>Numbers (Up to 99)</li></ul>	■ Possessive pronouns	<ul><li>Family terminology</li><li>Polygamy</li><li>Age</li></ul>	woo
CE	4	Some good interjections to know Nouns: A starter kit Verbs: A starter kit Prepositions Phrasebook: Places & Things More useful lines for the beginner	Plurals Generic noun forms Nouns: An overview of the class system Articles Verbs: An overview The imperative Prolocatives		
E	6	Some stative verbs Some active verbs Some adjectives and adverbs Food nouns Essential everyday objects Asking questions Phrasebook: Food, drink & basic needs	<ul> <li>The stative</li> <li>Stative pronouns and the no particle</li> <li>The focused perfective</li> <li>Intensifiers</li> </ul>	■ Fasting and Ramadan ■ Dinner's almost ready	yo wata
P E T	6	Nouns: Gore and disease Verbs: Sickness and pestilence Possibility Body parts: Things you only have one of Body parts: Things you have two or more of Phrasebook: Describing people Phrasebook: Health Physical traits	Object pronouns Time vs. aspect The focused imperfective The progressive	Visiting the sick Are you better? Attitudes towards the body	waawugol wonugol
M	0	Merchandise Verbs Nouns Numbers over 100 Measures Phrasebook: Food, drink, & basic needs	The asserted perfective and imperfective Active verbs, stative verbs Demonstratives	Cewdi alaa!     How to bargain     When not to bargain	kaa maa marugol jogagol hebugol jeyugol, jon
О О	8	Verbs Adverbs Directions Phrasebook: Lost and found Places Everybody talks about the weather Phrasebook: Weather At the taxi park Phrasebook: Traveling	<ul> <li>Introduction to infixes</li> <li>The incremental infix -it-</li> <li>The manner infix -ir-</li> </ul>	Gifts and village hospitality Bush-taxi travel  Gifts and village hospitality  Gifts and vil	duudugol suusugol hulugol
	9	<ul> <li>Verbs</li> <li>Phrasebook: Time</li> <li>Days of the week</li> <li>Prayer times</li> <li>Nouns</li> <li>Time words</li> </ul>	The simple imperfective Saying "when" Putting things into sequence The distantive infix -oy- The associative infix -id-	Clock time Synchronize your watches	
S	0	<ul> <li>Phrasebook: Naming ceremonies</li> <li>Phrasebook: Weddings</li> <li>Phrasebook: Funerals</li> <li>Phrasebook: Holidays</li> </ul>	<ul> <li>The benefactive infix -an-</li> <li>The causative infix -in-</li> <li>Participles</li> <li>The true adjectives</li> <li>Subordination</li> </ul>	■ Gifts at ceremonies	goddo goo gooto
Т	0		Talking about the past Class pronouns The aliative pronoun The narrative verb form		sikkugol
T E >	6		■ The short question form ■ Haray and Hara		tawugol bee, maa haanugol fotugol
	4				


		THEME	TITLE		PAGE
	0	GREETINGS	No wa'i?	What's up?	1
	2	INTRODUCTIONS	Wonaa mi Faranseejo, ɗey!	No, I'm not French!	7
S	€	FAMILY	Beyngure nden no e jam?	How's the family?	13
C E	4	PLACES & THINGS	Ko honɗun nii?	What's this?	23
E	6	FOOD	Ɓeydu seeɗa!	Eat some more!	33
P E T	6	воду	No ɓutti seeɗa?	Are you better?	43
M		SHOPPING	Duytu seeɗa!	Come down a little.	55
О О	8	TRAVEL & DIRECTIONS	Enee, Porto! A majju?	Hey, white boy, you lost?	67
	0	DAILY ACTIVITIES	Hunde kala e saa'i mun.	Everything in its own time.	79
S	0	CEREMONIES	Dennaboo, dewgal, faatunde.	Naming ceremonies, weddings, funerals.	87
Т 3	0	FABLE	Fii nafa jeyeede.	The advantages of being owned.	97
T E X	€	USEFUL ADVICE	Ko ɓeyngure kala haani andude fii laabal.	What every family should know about hygiene.	103
	4	ORAL HISTORY	Almaami sakkitoro on.	The last Almaami.	107

# Competence 1 [ GREETINGS ]

# No wa'i?

(What's up?)

# Salminagol mawbe (Greeting an old person)



# Salminagol sukaajo (Greeting a young person)



# In this chapter

## Vocabulary

- Basic greetings
- Questions to which "Jam tun" is the correct answer
- Alternatives to "Jam tun"
- Taking leave
- Polite words
- Useful phrases for the beginner

# Grammar

Spelling and pronunciation

# **Cultural Notes**

- Respect
- Women and Islam
- Body language
- Greetings during prayertime
- The Will of God
- Living up to your predecessor



Lekkun bee e dowkal mun.

Every little tree gives its little bit of shade.



CULTURAL NOTES

# Respect

As in French, older people, authority figures, and strangers are referred to in the plural. In Pular this also applies when referring to someone in the third person; when referring to your father, for instance, you would say respectfully "they are sleeping" rather than "he is sleeping."

That's the easy part. To complicate things further, there is a special vocabulary of respect-verbs like "to come" or "to sleep" or nouns like "head" or "hand" have completely different forms when applied to someone of status.

# VOCABULARY

This is a rather complete list of greetings. Do not think you need to know all of these at first; focus on the basics.

# **Basic greetings**

I greet vou. A iaraama. On jaraama. I greet you. [plural or respectful] Tanna alaa? Is there no evil? lam tun Peace only. No wa'i? What's up? No marsude? Ça marche? No marsude seeda. Ça marche un peu. No marsude fota. Ça marche bien.

# Questions to which "Jam tun" is the correct answer

Tanna alaa ton?

Is there no evil there?

Tanna alaa gaa?

Is there no evil here?22

Beyngure nden no e jam?

Is the family well?

Faybe ben no e jam?

Are the children well?

Boobo on no selli?

Is your baby healthy? Honno beyngu maa waɗi?

How is your wife doing?

Golle den?

[And your] work?

Paykoy koy?

[And] the children?

A walli e jam?

Did you sleep in peace?

On belike e jam?

Did you sleep in peace? [respectful]

On ñalli e jam?

Have you spent the day in peace?

On hiiri e jam?

Have you spent the evening in peace?

Hiɗa e jam?

Are you well?

Kori hidon e jam?

I hope you are well? [respectful]

Onon le?

And you?

# Alternatives to "Jam tun"

Hiɓe e jam. They are well. Thanks be to God. Ko yettude Alla. Alhamdullilahi. Thanks be to God.

......

# Taking leave

Oo-o!3 Bye! En jango. See you tomorrow. En bimbi. See you in the morning. En ontuma. See you later. En ñalorma. See you later today. En kiikiide. See you this afternoon. En jemma. See you tonight. Si Alla jaɓi. God willing. Thanks, hear? A jaraama, naani? Let's pass the day in peace. Ñallen e jam.

Let's pass the evening in peace. Hiiren e jam. Let us sleep well. Waalen e jam.

Let us sleep well. [respectful] Beloden e jam.

# **Polite words**

Hii-hi. Yes Eyyo.4 Yes. 0°o. No. O'owooye. No. Thank you. A jaraama. Awa. OK.

Accee hakkee Please excuse me.

# Useful phrases for the beginner

## Pular an lannii!

That's all the Pular I know!

# Mi waawataa Pular buy.

I don't speak much Pular.

# Mido waawi Pular seeda tun.

I speak Pular small-small.

# Mi faamaali.

I don't understand.

## Mido ekitaade.

I am learning.

Competence [GREETINGS]

<sup>&</sup>lt;sup>1</sup> Said to s/o at a distance or coming from elsewhere.

<sup>&</sup>lt;sup>2</sup> Said upon arriving at s/o's home or place of work.

<sup>&</sup>lt;sup>3</sup> Have a native speaker say **o'o** (no) and then **oo-o** (goodbye) to see the difference in intonation.

<sup>&</sup>lt;sup>4</sup> Northern Fuuta Jallon; Senegal.



# **Spelling and pronunciation**

**P** ular is written the way it is pronounced. The orthography used in this book was adopted in 1966 at a UNESCO conference in Bamako, and abides by the principle of one symbol/one sound.

Speakers of Spanish or Italian should find Pular pronunciation easy; the five vowel sounds are the same as in those languages ( $\mathbf{a}$ ,  $\mathbf{e}$ ,  $\mathbf{i}$ ,  $\mathbf{o}$ ,  $\mathbf{u}$ ). There are only three sounds in Pular that are completely unfamiliar: these are the implosive consonants  $\mathbf{b}$ ,  $\mathbf{d}$ , and  $\mathbf{y}$  (also known as funky  $\mathbf{b}$ , funky  $\mathbf{d}$ , and funky  $\mathbf{y}$ ).

The velar **ŋ** sound (which is like the **ng** in "sing") as well as the **mb**, **mg**, **nj**, and **nd** combinations all exist in English, but may seem a bit strange at the beginning of a word. The palatal **ñ** is pronounced **ny**, just like in Spanish.<sup>1</sup>

Two more things: **c** is actually a **ch** sound like in Italian ("**c**ello"); and the **r** is rolled like in Spanish ("**r**umba").

Double vowels (**aa**, **ee**, etc.) indicate a long vowel; double consonants (**bb**, **cc**, etc.) indicate a stressed consonant. These differences are very important in Pular and can be frustratingly subtle for the beginner.

You should not worry too much about pronouncing all these sounds exactly right; getting rid of a foreign accent can take years, and isn't really necessary; it is possible to be fluent in a language and still have a heavy accent. You do, however, need to learn to differentiate between contrasting sounds, both when listening and when speaking. From the beginning, you should exaggerate the difference between similar soundsb vs. b, aa vs. a, tt vs. t. Make the long vowels really long, and the short vowels very, very short, and so on. It may feel silly at first, but it will help you fix the differences in your mind and it will help you make yourself understood. The drills at the end of the chapter, worked with a patient informant, can help get you off to a good start.

We suggest here a somewhat unorthodox handwritten form of the harmonized alphabet, which we find easier to write and highlights the differences between "regular" and "funky" consonants.

There are other writing systems for Pular in use; the correspondences are listed in the above

use; the correspondences are listed in the above table. Most Fulbe use a form of Arabic script to write Pular; if you need to communicate in writing

LETTER USED IN THIS BOOK	ENGLISH Example	PULAR Example	OTHER WRITING SYSTEMS
аа	father	awdi (seed)	
<b>ь</b> /	boy	<b>b</b> aaba <i>(father)</i>	
b ∳		<b>b</b> eyngu (wife)	bh
<b>c</b> <i>c</i>	<b>c</b> ello	<b>c</b> oggu <i>(price)</i>	ty
d d	dog	<b>d</b> anki <i>(bed)</i>	
đ đ		<b>d</b> atal (path)	dh
e e	p <b>e</b> t	esiraawo (in-law)	
f f	<b>f</b> un	<b>f</b> ayande (cooking pot)	
g <i>9</i>	<b>g</b> irl	<b>g</b> atal (prayer mat)	
h h	house	<b>h</b> anki <i>(yesterday)</i>	
Ιί	sk <b>i</b>	innde <i>(name)</i>	
j J	<b>j</b> ump	<b>j</b> ungo (hand or arm)	dy, di
k k	<b>k</b> ite	kosan (sour milk)	
ιl	leg	lekki <i>(tree)</i>	
m m	mouse	mawdo (old person)	
mb <i>m</i> ∮	a <b>mb</b> er	mbeewa (goat)	
n n	note	<b>n</b> ebban <i>(oil)</i>	
nd nd	ma <b>nd</b> ate	ndowru (mouse)	
ng ng	anger	ngayuuri (lion)	
nj Nj	e <b>nj</b> oy	<b>nj</b> aatigi <i>(friend)</i>	
ŋ ń	si <b>ng</b>	<b>ŋ</b> ari <i>(beauty)</i>	nh
ññ	te <b>n</b> ure	ñaari <i>(cat)</i>	ny, ñ
<b>o</b> 0	<b>o</b> pen	o'owooye (no)	
р <i>þ</i>	<b>p</b> ath	<b>p</b> uyɗo <i>(lazy person)</i>	
r r		reedu (stomach)	
<b>S</b> \	<b>s</b> alt	saare (town)	
<b>t</b> †	<b>t</b> alk	teew (meat)	
uи	t <b>u</b> tu	<b>u</b> nirgal <i>(pestle)</i>	ои
w w	<b>w</b> ater	<b>w</b> oyndu <i>(well)</i>	ои
<b>y</b> <i>y</i>	<b>y</b> ellow	<b>y</b> eeso (face)	
<b>y</b> ý		<b>y</b> iiyan <i>(blood)</i>	yh
<del>,,</del>	(1411)		

yi'al (bone)

(alottal stop)

with people, and feel up to a challenge, have someone teach you the letters. It's not that hard and it can earn you a lot of respect.

<sup>&</sup>lt;sup>1</sup>The palatal  $\tilde{\mathbf{n}}$  is usually written  $\tilde{\mathbf{n}}$ ; this is the glyph adopted by the Bamako conference. We have chosen to go against convention here for three reasons:  $\mathbf{0}$  because American learners are more likely to be familiar with the  $\tilde{\mathbf{n}}$  already, from Spanish;  $\mathbf{2}$  because we find it easier to write by hand; and  $\mathbf{3}$  because we always get  $\tilde{\mathbf{n}}$  mixed up with  $\mathbf{2}$ .



# **Body language**

Shaking hands with both hands, or holding your forearm or elbow, are signs of deference. So is looking to the ground or away from the person you are greeting.

Looking someone straight in the eye, like your father told you to, can be interpreted as aggressiveness.

### WRONG



### RIGHT

On jaraama, mawbe.



# Greetings during prayertime

Often older men pray while walking home around sunset. They cannot interrupt their prayer, and will answer a greeting with a nod or a grunt. If you see someone walking home holding prayer beads and with their lips moving, you may greet them by smiling, nodding, or clasping your hands together in front of your chest.

# EXERCISES

# A. Sounds like..

- Have someone pronounce the following sets of words; notice the stressed/non-stressed consonants (b/bb, etc.) long/short vowels (a/aa, etc.), and normal/funky consonants (b/b, etc.). Then try to pronounce the words yourself, and see if your helper understands which word you are saying. (Don't worry about the meaning of the words, just their pronunciation.)
- habbagol (to wait)
   habbagol (to tie o.s. up)
- tuttugol (to spit) tuutugol (to vomit) tutugol (to plant a tree)
- haadugol (to be spicy) hadugol (to prevent)
- 4 sokugol (to lock) sokkugol (to eat a lot)
- bullal (thorn)bullal (swelling)
- 6 Alla (God)
  aala (tool)
  alaa (there is none)
- no woddi (it's far)no woodi (it exists)
- hubbugol (to light)
   hubugol (to sprain)
   huubugol (to surround)
- yaawugol (to be fast) yawugol (to despise) yawugol (to climb)

- noyỹa (well [adv.]) moyỹaa (bad [adj.])
- yettugol (to greet)
  yettugol (to take)
- 12 duudugol (to be numerous) duudegol (to long for)
- wallugol (to help)
  waalugol (to pass the night)
- faatagol (to die)
  fattagol (to seek refuge)
- 15 sellugol (to be healthy) selugol (to turn) seelugol (to cut into strips)
- si'ugol (to leak) siiwugol (to pour)
- 17 raddagol (to go in single file) radagol (to chase away)
- **18** hulugol (to be afraid of) huulugol (to take aim)
- iilugol (to sneeze)
  ilugol (to flow)
- **20** jaabagol (to reply) jabbagol (to welcome)
- 21 haɓugol (to fight) haaɓugol (to be fed up)
- finugol (to wake up) fiinugol (to flower)
- lubugol (to lend) luubugol (to stink)

# **B.** Matching

■ N/I	atch each	n Dullar s	entence	with its	closest	Fnalish	equivalent

d	1	En ontuma.	a	How's the family?
	2	Jam tun.	b	Did you sleep well?
	3	Tanaa alaa?	c	What's up?
	4	A ñalli e jam?	d	See you later.
	5	Beyngure nden?	e	Yes.
	6	No wa'i?	f	Have you spent the day in peace?
	7	On belike e jam?	g	Peace only.
	8	En bimbi.	h	God willing.
	9	Hii-hi.	i	Is everything OK?
	10	Si Alla jabi.	j	See you in the morning.

C. Translation drill	
■ Write the closest equivalent i	n Pular.
1 Good morning.	On belike e jam?
2 See you later.	
3 How is work going?	
4 Thanks be to God.	
<b>s</b> How's it going?	
6 See you tonight.	
7 Thanks.	
8 Is the baby well?	
• How are the kids?	
10 Bye bye.	
D. Fill in the blanks	
■ Complete the following dialo	ogue.
A jaraama.	Jam Beyngure nden ?
Tanaa ?  An le	No marsude / Awa, ,



# The Will of God

Si Alla jabi means "God willing" (literally, "If God accepts") and is a common response to "see you tomorrow" or other assertions about the future. Even the firmest of arrangements with someone will always have this caveat.

# Living up to your predecessor

If you replace another volunteer, you will soon learn what a remarkable human being they were. In particular you will be told that they spoke Pular like a native-born Pullo, even if all they could say was **jaraama**. Here are some appropriate responses to the question "Why don't you speak Pular?"

# Mi neebaali gaa.

I just got here.

Mido ekitaade. I'm learning.

Muñño, neebata mi

waawa. Be patient, I'll learn soon.

Mido ekitaade haala Faransi taho.

I need to learn French first.

# E. Write your own Come up with an exchange of greetings between the following pairs: Moodi Binnta Aliu Bobo Susan

# CULTURAL NOTES

### Women and Islam

The Fulbe are not as strict with women as other Islamic societies; women are not segregated from men in day-to-day life, and they are not required to cover their heads or faces.

In general, in the Fuuta as in most of the world, women have a harder time than men getting respect and being taken seriously outside traditional feminine roles. Although white women receive more respect simply for being white, and in some cases are treated as honorary men, they will still likely find that they are accorded less respect than their male peers.

# Competence **2** [ INTRODUCTIONS ]


# Wonaa mi Faranseejo, ɗey!

(No, I'm not French!)

# Ka diskotek (At the dance club)



# Ka gaar watiir (At the taxi park)



# In this chapter

## Vocabulary

- Occupations
- Nationalities & ethnicities
- Social roles
- Phrasebook: Introductions
- A couple of handy words
- C'est madame ... ou mademoiselle?

### Grammar

Personal pronouns

### **Cultural Notes**

- Will you marry me?
- Last name games

### **Key Words**

lacksquare ko — wonaa

# VOCABULARY



ANCIENT
WISDOM
OF THE FULBE

si tawi
hodo fow
ko bumbe,
ombu yiitere
haa feýýaa.

If you come to the village of the blind, close an eye until you leave.



KEY WORDS

ko • wonaa

An, ko a jannoowo?

Are you a teacher?

Hii-hi, ko mi jannoowo matematik.

Yes, I am a math teacher.

Kanko, ko o Amerikenjo? Is he an American?

**O'o, wonaa o Amerikenjo.**No. he is not American.

Ko o Faranseejo.

He is French.

The particle **ko** fills in for the verb "to be" in these sentences. The negation of **ko** is **wonaa** (also pronounced **wanaa**, **hinaa**, or just **naa**)

# **Occupations**

SINGULAR PLURAL jannoowo jannoobe teacher jangoowo jangoobe student lekkolbe student lekkoljo dofturjo dofturbe doctor ñawndoobe ñawndoowo healer; doctor lando lambe chief defoowo defoobe cook remoobe farmer remoowo baylo wayluɓe blacksmith almaamiijo almaamiibe imam yeeyoowo yeeyoobe seller njulaabe njulaajo merchant ño'oowo ño'ooɓe tailor garankeejo garankeebe leatherworker ñamakalaajo ñamakalaaɓe praise singer (griot) golloowo golloobe worker feetuɓe feetudo crazy person wañooɓe wañoowo hunter karamokoojo karamokooɓe marabout; teacher herdsman ngaynaako ngaynaabe wolonteerjo wolonteerbe volunteer tutoowo ledde tutoobe ledde tree-planter wolonteerjo health wolonteerbe cellal cellal volunteer yimoobe yimoowo singer fijoowo fijoobe actor; player dogoowo dogooɓe runner; athlete meniisiyeejo meniisiyeebe carpenter polisiijo polisiibe policeman

### Nationalities & ethnicities

SINGULAR	PLURAL	
pullo	fulbe	Peuhl
pullo-fuuta	fulbe-fuuta	Guinean Peuhl
maninkaajo	maninkaaɓe	Malinké
sosoojo	sosoobe	Soussou
forestieejo	forestieebe	Forestier
portojo	portoobe	White
ɓaleejo	baleebe	Black
gine'enjo	gine'enbe	Guinean
amerikeenjo	amerikeenbe	American
faranseejo	faranseebe	French
senegaleejo	senegaleebe	Senegalese

### **Social roles**

SINGULAR	PLURAL	
gorko	worbe	man
debbo	rewbe	woman
paykun	paykoy	child
suka	sukaaɓe	young person
jiwo	jiwɓe	girl
mawɗo	mawɓe	old person
boobo	booboobe	baby

### **Phrasebook: Introductions**

Ko honno inneteda? What is your name? Ko honno wi'eteda? What is your name? Ko honno yetteteda? What is your last name? Innde maa? Your name? Yettoore maa? Your last name? Ko honto iwuɗaa? Where do you come from? Ko Amerik mi iwi. I come from America. Ko mo a honto? Where are you from? Ko mo mi Dakar. I'm from Dakar. Ko honɗun gollataa? What do you do? Ko mi jannoowo. I am a teacher. Wonaa mi jannoowo. I am not a teacher. Ko honto hodudaa? Where do you live? Ko Maamu mi hoɗi. I live in Mamou. An le? And you?

# A couple of handy words

kadi also tigi tigi truly, specifically

# C'est madame ... ou mademoiselle?

MEN WOMEN
A jombii? A jombaama? Are you married?
Mi jombaali. Mi jombaaka. I'm not married.
Mi jombii. Mi jombaama. I am married.



# Personal pronouns

We will introduce two types of personal pronouns now: the subject and the independent. (We give the French here because the independent pronoun is used similarly in Pular).

Min, ko mi jannoowo. *Moi, je suis professeur. Me, I am a teacher.*An, ko a jangoowo. *Toi, tu es élève. You, you are a student.* 

Two differences between pronouns in English and in Pular: First, there are no masculine or feminine terms: • can mean "he" or "she".

Second, there are two ways to say "we": If the person being spoken to is included, you use **en**; if the person being spoken to is not included, you use **men** (see sidebar).

Note that the plural pronouns also serve to denote respect, as they do in French.

A jaraama. Hello (familiar)
On jaraama. Hello. (respectful)
On jaraama. Hello. (to two or more people)

# SUBJECT & INDEPENDENT PRONOUNS

	PERSON	ENGLISH	SUBJECT	INDEPENDENT
R	1 <sup>ST</sup> PERSON	ı	mi	min
SINGULAR	2 <sup>ND</sup> PERSON	you	a	an
SING	3 <sup>RD</sup> PERSON	he she	О	kanko
	1 <sup>ST</sup> PERSON Exclusive	<b>we</b> <i>excluding the listener</i>	men	menen
PLURAL	1 <sup>st</sup> Person Inclusive	<b>we</b> including the listener	en	enen
PL	2 <sup>ND</sup> PERSON	you	on	onon
	3 <sup>RD</sup> PERSON	they	bе	kanɓe

# -

PLEASE NOTE

The **inclusive** "we": The person being spoken to is included.

### Enen, ko en rewbe.



"We (all of us) are women."

The **exclusive** "we": the person being spoken to is not included.

# Menen, ko men rewbe.




"We are women (not you).

# EXERCISES

# A. Getting to know you

■ Complete the following dialogue.





### Will you marry me? .....

Female volunteers will likely deal with marriage proposals on a nearly daily basis. This is almost always done in a joking manner, and the best response is to not take things to seriously; play along with the joke. If someone really wants to propose, they will do it privately or through someone else.

The proposal:

Mido faala jombude ma.

I want to marry you.

How to "accept":

Awa, mi salataako.

OK, that's fine.

Ko honto tene an woni?

Where's my dowry?

Dun no fandi.

That's not adequate.

Hiɗa haani okkude mawbe an ben na'i sappo.

You'll have to give my folks ten cows.

Some gentle refusals:

Mido mari moodi.

I have a husband.

Mi yettaama.

I'm already taken.

Mi andaa maa.

I don't know you.

Mi falaaka jombeede.

I don't want to get married.

Mi hewtaali jombeede taho.

I'm not old enough to marry.

Some not-so-gentle refusals (use with care):

Mi falaaka maa.

I don't like you.

Hiɗa kaani.

You're ugly.

Hiɗa fandi.

You're small

Ko sagata mi faalaa. I want a young man.

Ko mawdo mi faalaa.

I want an old man.

# B. Who are you? Answer in the affirmative, then in the negative. Be sure to use the right pronoun in the response. An, ko a Gine'enjo? yes: Hil, ko mi Giné eyo. no: O'o, wonaa mi Gine'enjo. Ko mi senegaleejo. 2 Kanko, ko o jannoowo Angle? yes: 3 An, ko a Pullo-Fuuta? yes: Kambe, ko be Senegaleebe? 5 Onon, ko on Amerikenbe? yes: no: 6 Menen, ko men Fulbe? yes: no: 7 An, ko a lando? yes: no: 8 Kanko, ko o almaamiijo? yes: no: Kambe, ko be yeeyoobe? yes: no: 10 An, ko a mawdo? yes: no: 11 Min, ko mi jiwo? yes: no: 12 Kanbe, ko be rewbe? yes: no: 13 An, ko a debbo? yes: no:

14 Onon, ko on sukaabe?

15 An, ko a lekkoljo?

yes: no:

yes:

■ Write the Pular word for each of the following characters' profession.





# Last name games

An interesting custom in the Fuuta is **sanakuyaagal** or joking between clans. Here's how it works: the Diallos tease the Baldes (or Bahs) and the Sows joke with the Barrys. These are the four "noble" last names of the Fulbe-Fuuta; people with humbler last names (who are often descendants of slaves from other ethnic groups) don't get to play.

For example, a Barry might call a Sow a thief (**gujjo**) or a slave (**maccudo**) and otherwise ridicule their character and lineage, all in good fun. The cross-cousins don't have to know each other well to start play-insulting each other.


Some portos take a Pullo last name and jump into the **sana-kuyaagal** game with enthusiasm; this is usually good for laughs. Others are uncomfortable making jokes about slavery and the Fulbe social hierarchy.

Write a paragraph in which you introduce yourself.	
. Matching	
Connect the question with the answer:	
1 Ko Lynne mi innete. Ko honno innetedaa?	a Ko Diallo mi yettete.
2 Tanaa alaa?	ь O'o, ko mi tutoowo ledde.
3 An ko a jannoowo?	c O'o, ko mi Maninkaajo.
4 A jombaama?	d 0'o, mi jombaaka taho.
5 Ko a Pullo?	e Ko mo mi Labe.
6 Ko Faransi iwuɗaa?	f Hii-hi, mi jombii.
7 Ko honno yetteteɗaa?	g Ko Saliu mi innete.
8 No marsude?	н Hii-hi, ko Faransi mi iwi.
9 Ko mo a honto?	i Seeda.
10 A jombii?	j Jam tun.
Put the following into Pular.  I am a health volunteer. Ko mi wolonteerjo ce	ellal.
Put the following into Pular. I am a health volunteer. Ko mi wolonteerjo a	ellal.
Put the following into Pular.  I am a health volunteer. Ko mi wolonteerjo ce  You are children.	
Put the following into Pular.  I am a health volunteer.  You are children.  Ablaye lives in Mamou.  Lam not a doctor.	
I am a health volunteer.  You are children. Ablaye lives in Mamou. I am not a doctor. She is American.	
Put the following into Pular.  I am a health volunteer.  You are children.  Ablaye lives in Mamou. I am not a doctor.  She is American.	
I am a health volunteer. You are children. Ablaye lives in Mamou. I am not a doctor. She is American. We are from America.	
Put the following into Pular.  I am a health volunteer.  You are children.  Ablaye lives in Mamou.  I am not a doctor.  She is American.  We are from America.  (said to a Guinean)	
Put the following into Pular.  I am a health volunteer.  You are children. Ablaye lives in Mamou. I am not a doctor. She is American. We are from America. (said to a Guinean) They are teachers.	
Put the following into Pular.  I am a health volunteer.  You are children. Ablaye lives in Mamou. I am not a doctor. She is American. We are from America. (said to a Guinean) They are teachers. She is not married. Me, I'm from New York.	
I Put the following into Pular.  I am a health volunteer.  You are children. Ablaye lives in Mamou. I am not a doctor. She is American. We are from America. (said to a Guinean) They are teachers. She is not married. Me, I'm from New York. We (you and I) are old.	
Put the following into Pular.  I am a health volunteer.  You are children. Ablaye lives in Mamou. I am not a doctor. She is American. We are from America. (said to a Guinean) They are teachers. She is not married. Me, I'm from New York.	
I Put the following into Pular.  I am a health volunteer.  You are children. Ablaye lives in Mamou. I am not a doctor. She is American. We are from America. (said to a Guinean) They are teachers. She is not married. Me, I'm from New York. We (you and I) are old.	
I Put the following into Pular.  I am a health volunteer.  You are children. Ablaye lives in Mamou. I am not a doctor. She is American. We are from America. (said to a Guinean) They are teachers. She is not married. Me, I'm from New York. We (you and I) are old.	
I Put the following into Pular.  I am a health volunteer.  You are children. Ablaye lives in Mamou. I am not a doctor. She is American. We are from America. (said to a Guinean) They are teachers. She is not married. Me, I'm from New York. We (you and I) are old.	
I Put the following into Pular.  I am a health volunteer.  You are children. Ablaye lives in Mamou. I am not a doctor. She is American. We are from America. (said to a Guinean) They are teachers. She is not married. Me, I'm from New York. We (you and I) are old.	
I Put the following into Pular.  I am a health volunteer.  You are children. Ablaye lives in Mamou. I am not a doctor. She is American. We are from America. (said to a Guinean) They are teachers. She is not married. Me, I'm from New York. We (you and I) are old.	
I Put the following into Pular.  I am a health volunteer.  You are children. Ablaye lives in Mamou. I am not a doctor. She is American. We are from America. (said to a Guinean) They are teachers. She is not married. Me, I'm from New York. We (you and I) are old.	

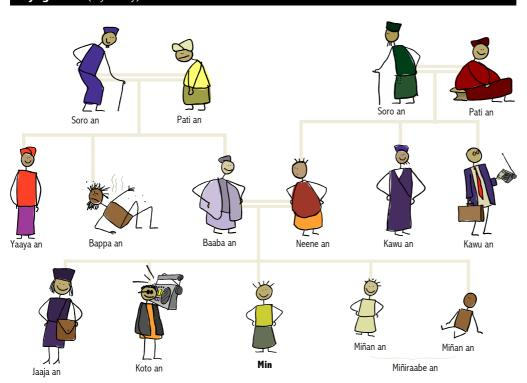
# Competence **3** [ FAMILY ]

# Beyngure nden no e jam? (Is your family well?)

# Miñan an Bubakar (My little brother Bubakar)



# Beyngure an (My family)



# In this chapter

# Vocabulary

- Family Members
- Phrasebook: Introductions
- Numbers (Up to 99)

### Grammar

Possessive pronouns

.....

### **Cultural Notes**

- Family terminology
- Polygamy
- Age

# **Key Words**

■ woo

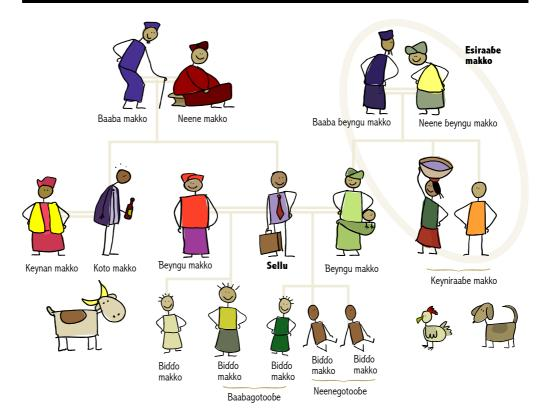
# Beyngure Sellu (Sellu's family)



# Family terminology

The words brother, father, mother, uncle, etc. are applied loosely in Fulbe society;
Aamadu's "brother" may in fact be his half-brother, cousin, a distant relative, someone from the same village, or just a good buddy. "Father" can mean uncle or grandfather; my "child" could be my son, daughter, nephew, grandchild, etc.

If you want to establish the exact genealogical relationship, you need to ask specific questions: Do you have the same mother? Is he your mother's older brother?





# **Family Members**

baaba father mother neene father (respectful) ben mother (respectful) yuuma ben mawdo father's older brother younger brother or sister miñan older brother koto jaaja older sister mother's brother kaawu father's younger brother bappa father's sister yaaye grandfather soro pati grandmother wife **beyngu** moodi husband keynan older sister's husband OR wife's younger brother esiraawo in-law full sibling neenegooto (same mother, same father) baabagooto half sibling (same father, different mothers) siinaa co-wife taanira grandchild parents, older relatives mawɓe (literally,. old ones) biɗɗo child (son, daughter, nephew, etc.) goreejo age-mate nuclear family (wives & children) **beynguure** nden musidal ngal extended family musiddo or siddo relative njaatigi friend OR lover giɗo friend

# **Phrasebook: Introductions**

(The grammar behind these structures is explained on page 36).

Ko hombo nii?	Who is that?
Ko Saliu nii.	That is Saliou.
Ko koto an nii.	That is my older brother.
Ko miñiraaɓe njelo maruɗaa?	How many younger sib- lings do you have?
Ko miñiraaɓe tato mi mari.	I have three younger siblings.
Ko duuɓi jelu maruɗaa?	How old are you?
Ko duuɓi nogay e jeetati mi mari.	l am twenty-eight years old.
Ko duuɓi jelu o mari?	How old is he?
Ko duuɓi sappo e goo o mari.	He is eleven years old.
Adama Hawa ko jaaja an.	Adama Hawa is my older sister.
Jariatu ko ɓeyngu Yunuusa.	Jariatou is Younoussa's wife.

# Numbers (Up to 99)

Amerikenbe nielo

When counting people instead of things or animals, the numbers are slightly different.

Amerikenbe **tato**duubi **tati**three Americans
three years

Similarly, the words for "how many" are different

how many Americans

AIIICI	ikelibe iljelo	HOW Many AMERIC	alis		
duuɓi <b>jelu</b>		how many years			
	THINGS, ANIMALS	PEOPLE			
1	go'o¹	gooto	one		
2	ɗiɗi	dido	two		
3	tati	tato	three		
4	nay	nayo	four		
5	jowi	jowo	five		
6	jeego	jeego	SİX		
7	jeeɗiɗi	jeeɗiɗo	seven		
8	jeetati	jeetato	eight		
9	jeenay	jeenayo	nine		
10	sappo	sappo	ten		
11	sappo e go'o	sappo e go'o	eleven		
12	sappo e didi	sappo e dido	twelve		
19	sappo e jeenay	sappo e jeenayo	nineteen		
20	nogay	nogayo	twenty		
21	nogay e go'o	nogayo e go'o	twenty-on		
30	cappande tati	cappande tato	thirty		
31	cappande tati e go'o	cappande tato e go'o	thirty-one		
•••					
40	cappande nay		torty		
50	cappande jowi		fifty		
60	cappande jeego		sixty		
70	cappande jeeɗi		seventy		
80	cappande jeeta		eighty		
90	cappande jeena	ıy	ninety		

(The numbers from 100 up are on page 56).



Wata
boobotihun
hawjan
gala; ko
ko kun
maydaa.

The calf shouldn't be in a hurry to grow horns; he'll have them until he dies.

<sup>&</sup>lt;sup>1</sup>The word "one" has many different forms; this is the counting form. If there is a noun attached to the number "one" (one sheep, one rock) there is a different form for each noun class. See page 92 for details.



# **Possessive pronouns**

The possessive pronoun follows the noun:

Ko baaba **an** nii.

That is my father.

It can be replaced by a person's name:

Ko baaba Aamadu nii.

That is Amadou's father.

The table to the right shows all the pronouns we've seen so far.

The pronouns **an, maa, men,** and **amen** are particularly hard to keep straight because they sound like other pronouns.

Two of these pronouns, **men** and **mon**, have lengthened forms as well, which are perhaps more insistent: **me'en** and **mo'on**, respectively.

baaba men baaba me'en } our father

baaba mon baaba mo'on } your father

	SUBJECT	INDEPENDENT	POSSESSIVE	
I	mi	min	an	
you	a	an	maa	
he/she	0	kanko	makko	
we (incl)	en	enen	men	
we (excl)	men	menen	amen	
you (pl)	on	onon	mo'on	
they	бе	kanɓe	mabbe	



### woo

The little word **woo** has a number of uses. One is to precede reported speech.

Andy to Binta:

# **Mi waawataa Pular.** I don't speak Pular.

Binta to Cerno:

# Woo, o wawataa Pular.

(He says) he doesn't speak Pular.

The original speaker may be definite; or, it may be vague, as in "they say" or "I heard".

# Woo himo mari bibbe nogayo.

They say he has twenty children.

We'll see other uses of **woo** later.

# EXERCISES

A.		numbers,	•

	Write out the following numbers in Pular.			
1	33	cappande tati e tati		
2	twelve			
3	43			
4	twenty-nine			
5	2			
6	fifteen			
7	34			
8	seventy			
9	85			
10	20			
11	fifty-nine			
12	ten			
13	13			
14	sixty-five			
15	7			
16	22			

# B. How's the wife and kids?

■ Write out greetings based on the following model, then translate into English. Be sure to use the appropriate pronoun (himo or hibe) based on the level of respect.

1	beyngu maa	
A:	Honno beyngu maa wadi?	(HOW IS YOUR WIFE DOING?)
B:	Himo e jam.	(SHE IS WELL)
	mawɓe maa	
A:		
B:		
3	miñan maa	
A:		
B:		
4	Ayssatu	
A:		
B:		
5	neene Sulayman	
A:		
B:		
6	beynguure maa	
A:		
B:		
7	kotiraabe an	
A:		
B:		
8	faybe maa	
A:		
B:		
9	moodi maa	
A:		
B:		
10	baaba men	
A:		

# C. Field work

B:

- 1 Ask someone (preferably someone in your homestay household) to describe their family. Sketch a family tree. Take note of new words you hear. Report the answers you get in class.
- **2** Show someone pictures of your family. Tell them what everyone does and how they're related to you.



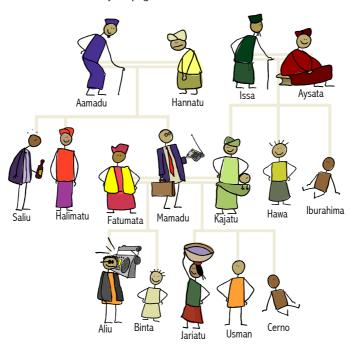
# CULTURAL NOTES

# **Polygamy**

Many men have two, three or four wives. This complicates family relationships from a westerner's point of view—cowives, half-brothers, etc. are new concepts.

# D. Family ties

■ Use the vocabulary on page 15 to fill in the blanks...



A	ANCIENT
900	WISDOM
	OF THE FULBE

Gerto landetaake ñande eggudu.

You don't ask the chickens what day to move house.

1	Aliu ko	koto	Binta.
2	Mamadu ko		Hannatu.
3	Binta e Jariat	u, ko ɓe	·
4			Jariatu.
5	Issa e Aysata	ko	Mamadu.
6	Hawa ko		Usman.
7	Cerno ko		Saliu.
8	Saliu ko		Cerno.
9	Hannatu ko		Aamadu.
10	Issa ko		Aliu.
11	Aliu ko		Aysata.
12	Issa ko		Ibrahima.
13	Mamadu ko		Kajatu.
14	Jariatu e Usm	ian e Cerr	o, ko ɓe
15	Ibrahima ko		Jariatu.
16	Jariatu ko		Usman.
17	Binta ko		Aliu.
18	Fatumata ko		Binta.
19	Mamadu ko		Hawa.
20	Hannatu ko		Binta.
21	Bibbe Ibrahin	na ko	Cerno.

E.	Questions & answers	
	Answer the following questions in comple	ete sentences, based on the family tree above.
1	Cerno, ko kotiraabe njelo mari? Ko kotiraawo gooto o mari.	
2	Mamadu, ko rewɓe njelo mari?	
3	Aysata, ko ɓiɓɓe njelo mari?	
4	Mamadu, ko ɓiɓɓe njelo mari?	
5	Issa, ko rewɓe njelo mari?	
6	Hawa, ko miñiraaɓe njelo mari?	
7	Cerno, ko baabagootooɓe njelo m	ari?
F.	Fun with numbers, part 2	
•	Write the following numbers in ciphers	
1	nogay e jeenay	29
2	gooto	
3	cappande tati e jeetati	
4	nogay e jeetati	
5	sappo	
6	cappande jeetati e tati	
7	nogay	
8	cappande jeenay e jeenayo	
9	tati	
10	sappo e jeenay	
11	jeedidi	
12	cappande jeedidi	
13	cappande jeetati e go'o	
14	cappande nay e dido	
15	jeenay	
16	cappande jowi	



CULTURAL NOTES

# Age

Traditionally, the Fulbe don't make a big deal out of birth-dates, and it is not unusual for someone not to be sure exactly how old they are.

G.	How many	of them are there?
•	Write this sente	ence with each of the numbers given; keep in mind that these are people being counted.
1	four	KO be nayo. (THERE ARE FOUR OF THEM)
2	three	
3	ten	
4	one	
5	seven	
6	nine	
7	twenty	
8	fifty	
9	thirty-five	
10	fourteen	
Н.	Fill in the b	lanks
•	Complete the fo	ollowing dialogue:
A:	Ко	ben maa innetee?
B:	Ben an	·
A:	Ko honno ne	eene innetee?
B:	Yumma	··
A:	kotir	aaɓe maruɗaa?
B:		gooto.
A:		gollataa?
B:		remoowo.
I.		ily back together
•	Reconstruct a fa	amily tree based on the following information:
Al	iu e Harissatu	ko mawɓe Kajatu.
M	amudu ko sor	o Alfa e Sellu.
Ka	ijatu e Baata k	o miñiraaɓe Jan.
Sa	mba ko baaba	Sori.
Al	fa e Idrissa ko	baabagotooɓe
Id	rissa ko taanir	a Assiatu.
So	ri ko denɗan S	Sellu.
Αí	ĭaa e Bataa ko	siinaabe.
Se	llu e Alfa ko ɓ	iɓɓe Bataa.
Ja	n ko kaawu Se	llu.
На	abi ko neene S	ori.
M	oodi Baata ko	biddo Assiatu.
Ва	aba moodi Ha	abi ko Mamudu.
Sa	liu ko bappa I	drissa.
M	iñan Kajatu ko	o ɓeyngu Sajo.
M	oodi Habi ko i	miñan Saliu.
M	oodi Añaa ko	koto Samba.

# J. Translation drill

	Put the following into Pular.	
1	How many (younger) brothers and sisters do you have?	Ko miñiraabe njelo marudaa?
2	How old are you?	
3	I have three (older) sisters.	
4	He is fifty-three years old.	
5	This is his younger brother.	
6	How old is their father?	
7	Who is that?	
В	Karim's mother is a cook.	
9	His grandmother is Susu.	
10	My father has four wives.	
11	I am twenty-eight years old.	
12	Saliu is Ablaye's older brother.	
13	What is his big sister's name?	
14	My maternal uncle is a carpenter.	
15	My grandfather's name is Cerno Aliu.	

K.	Desc	ribe	this	fan	rilv
	DESC	IIDE	CIIIS	1411	

■ Give them names and occupations, and tell how they are related.

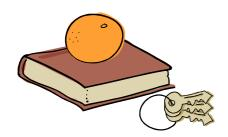



# Competence 4 [ PLACES & THINGS ]

# Ko hondun nii?

(What's this?)

# Leemuneere nden, deftere nden, e caabiije den (The orange, the book, and the keys)



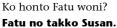
Leemuneere nden no ka hoore deftere.

Deftere nden no ka ley karambol.

Caabiije ɗen no ka takko deftere.

# Ko honto Fatu woni? (Where is Fatu?)







Ko honto Susan woni?

Fatu no hakkunde Sajo e Fatu.




Ko honto Sajo woni? **Sajo no ka ley taabal ngal.** Ko honto Fatu woni?

Fatu no ka ɗow taabal ngal.

# Mawbe maa ben no gaa? (Are your parents here?)









# In this chapter

# Vocabulary

- Some good interjections to know
- Nouns: A starter kit
- Verbs: A starter kit
- Prepositions
- Phrasebook: Places & Things
- More useful lines for the beginner

### Grammar

- Plurals
- Generic noun forms
- Nouns: An overview of the class system
- Articles
- Verbs: An overview
- The imperative
- Prolocatives





Labi lesataa falawal mun.

A knife can't carve its own handle.

# Nouns: A starter kit

SINGULAR	PLURAL	
saaku on	<b>saakuuji</b> ɗin	bag
danki kin	dande den	bed
tablo on	<b>tablooji</b> ɗin	blackboard
deftere nden	defte den	book
siyon on	siyonje ɗen	bucket
<b>jullere</b> nden	<b>julle</b> ɗen	chair
lakre on	lakreeje ɗen	chalk
nagge ngen	na'i ɗin	COW
baafal ngal	baafe ɗen	door
<b>mbeewa</b> mban	<b>be'i</b> ɗin	goat
labi kin	ladde den	knife
kayee on	<b>kayeeji</b> ɗin	notebook
karambol ngol	karambi ɗin	pen
<b>jiifa</b> on	<b>jiifaaji</b> ɗin	pocket
gatal ngal	gate ɗen	prayer mat
suudu ndun	<b>cuudi</b> ɗin	room, house
lekkol ngol	<b>lekkolji</b> ɗin	school
<b>baalii</b> ngii	<b>baali</b> ɗin	sheep
wudere nden	<b>gude</b> ɗen	sheet
dolokke on	<b>dolokkaaji</b> ɗin	shirt
paɗal ngal	pade den	shoe
mboddi ndin	bolle den	snake
saabunde nden	caabune ɗen	soap
saare nden	ca'e ɗen	town
leggal ngal	ledde den	tree
maadi ndin	<b>maadiiji</b> ɗin	wall

# Some good interjections to know

Most of these need to be heard to be used correctly.

kaa? Isn't that so? Ou bien?

nee? Right? Is that a fact! nee! Well I declare! jaka!

Yes? (answer when one's naamu?

name is called)

naamu. (fills in the pauses in someone else's speech)

(mild oath; literally, "Oh, god.")

Laa illaaha illallahu. (stronger oath; literally, "There is

no god but Allah.")

pellet. truly.

### Verbs: A starter kit

yahugol	go	ndaarugol	look
arugol	come	addugol	bring
jonnugol	give	naɓugol	take, send
<b>y</b> ettugol	take	habbagol	wait
wattugol	put	fittugol	sweep, wipe clean
daragol	stand	fijugol	play
jooɗagol	sit	amugol	dance
ƴawugol	climb	yimugol	sing
cippagol	get down	gollugol	work
ombugol	close	windugol	write
udditugol	open	jangugol	study
yaltugol	leave	jannugol	teach
naatugol	enter		

# **Prepositions**

ley	below, under	baawo	behind
dow	above, over	nder	inside
hoore	on top of	hakkunde	between
takko	beside, next to	yaasi	outside
yeeso	in front of		

# Phrasebook: Places & Things

Ko hondun nii? What is this?

Ko karambol nii. This is a pen.

Ko honto Saajo woni?

Where is Saajo?

Saajo no Maamun. Saajo is in Mamou.

Saajo no ka maakiti.

Saajo is at the market.

# More useful lines for the beginner

Ko honno ɗun innete e Pular?

What's this called in Pular?

Ko honno "livre" innete e Pular?

How do you say "book" in Pular?

Ko hondun woni "fijugol"?

What does "fijugol" mean?

Haliree doy.

Speak slowly.

Fillitee.

Please repeat.



### **Plurals**

In English, most plurals are formed by adding an **s** to the end of the word (one cat, two cat**s**). There are a few rules beyond that (one penny, two pennies) and a handful of irregularities (one **mouse**, two **mice**).

In Pular, plurals are very irregular; the whole word changes, and there are no easy rules—although there are patterns that will soon become apparent. Our advice is just to memorize the plural form of each noun along with the singular, and eventually you'll get the hang of it.

The table to the right gives a sampler of plural forms.

### SOME SAMPLE PLURALS

SINGULAR	PLURAL	MEANING
pullo on	fulbe ben	Pullo
fello ngon	pelle ɗen	hill
koɗo on	hoɓɓe ɓen	guest
mboddi ndin	<b>bolle</b> ɗen	snake
lewru ndun	<b>lebbi</b> ɗin	month
finkaari ndin	<b>pinkaaje</b> ɗen	rifle
otowal ngal	otooje ɗen	car
dolokke nden	dolokaaji ɗin	shirt
karambol ngol	karambi ɗin	pen
ngesa mban	gese ɗen	field
paykun kun	paykoy koy	child

### **Generic noun forms**

Here's another twist: In addition to the singular and plural noun forms, there is often a *generic* noun form that is neither singular nor plural.

Some English nouns are essentially generic: "corn," as in "corn is good for you," refers to the grain in a general sense. You don't say "one corn" or "two corns"; to discuss individual items, in this case, you say "one *ear of* corn."

In Pular, you would say **kaaba** (corn), **kaabawal** (ear of corn), or **kaabaaje** (ears of corn). The following table gives some examples of nouns with generic, singular, and plural forms.

SOME GENERIC NOUNS

SINGULAR	PLURAL	GENERIC	MEANING
bareeru ndun	<b>bareeji</b> ɗin	<b>bare</b> on	dog
biiniiri ndin	<b>biniije</b> ɗen	<b>biini</b> on	bottle
otowal ngal	otooje ɗen	oto on	car
<b>ñariiru</b> ndun	<b>ñariiji</b> ɗin	<b>ñaari</b> on	cat
bareeru ndun	<b>bareeji</b> ɗin	bare on	dog
saabiwal ngal	caabiije ɗen	<b>saabi</b> on	key
kotiraawo on	kotiraaɓe ɓen	<b>koto</b> on	older brother
leemunneere nden	leemunneeje den	leemunne on	orange
bireediwal ngal	<b>bireediije</b> ɗen	<b>bireedi</b> on	bread

Often the generic form is the most commonly heard, and the singular is only used to emphasize that a single item is being referred to.

The generic always takes the **on** article (leemune **on**) regardless of the class of the singular (leemuneere **nden**).

# Nouns: An overview of the class system

English has no noun class system. French has two classes: masculine and feminine. Every noun falls into one class or the other, and words that modify the noun must agree with its class: articles (**le** livre, **la** table), adjectives (**un bon** livre, **une bonne** table), demonstratives (**ce** livre, **cette** table) and so on.

Pular has 24 classes. This sounds scary, but it's not really that complicated: as with French, with a little practice it's easy to guess what class a noun belongs to. While some classes are associated with certain *meanings*, it's often easier to learn noun classes by the *sound* of the words. Let's look at some of the most important classes (an exhaustive summary is on page 114).

# on, ben

The **on** class is used for singular human nouns:

gorko **on the** man

portojo **on the** white person

Most words borrowed from other languages also fall into this class.

Bik on the pen maakiti on the market

Generic terms (as opposed to plural or singular, see above) are also in this class.

kaaba on the corn

The **ben** class is used for plural human nouns exclusively.

worbe **ben the** men
portoobe **ben the** white people

# • den, din

Almost all other plurals fall into either the **den** class or the **din** class.

defte **den the** books
bareeji **din the** dogs

All plurals ending in **e** take **den**; all plurals ending in **i** take **din**.

# kun, koy

The kun class is used for diminutives.

paykun **kun**pootihun **kun**the (small) child
the little jar

The **koy** class is used for the plurals of nouns in the **kun** class.

paykoy **koy the** small children pootihoy **koy the** small jars

# EXAMPLES OF NOUNS IN OTHER CLASSES

IN OTHER C	LNSSLS
saare <b>nden</b>	the town
mboddi <b>ndin</b>	the snake
bareeru <b>ndun</b>	the dog
naange <b>ngen</b>	the sun
fello <b>ngon</b>	the hill
coggu <b>ngun</b>	the price
gertogal <b>ngal</b>	the chicken
sonsoliwii <b>ngii</b>	the mosquito
laawol <b>ngol</b>	the road
mbeewa <b>mban</b>	the goat
haala <b>kan</b>	the language
laɓi <b>kin</b>	the knife
maaro <b>kon</b>	the rice
ndiyan <b>ɗan</b>	the water

# Other classes

The remaining classes aren't as easy to categorize semantically or grammatically, so you'll just have to learn what words go in which class, and train your ear as you go along. The above table gives an example for each of the remaining classes.

### **Articles**

In all of the above examples we have given the word with its *definite article* (equivalent to **the** in English or **le/la** in French). There is no *indefinite article* in Pular (equivalent to **a** in English or **un/une** in French).

gorko **a** man gorko **on the** man

The article can be used in addition to the possessive pronoun.

Deftere makko no ka suudu.

A book of his is in the house.

Deftere makko nden no ka suudu.

His book is in the house.

# ALL 24 CLASS ARTICLES

on. ben

on, ben	
ɗen, ɗin	
nden, ndin, ndun	
ngen, ngon, ngun	
ngal, ngel, ngii, ngol	
mban	
kan, kin, kon	
kal, kol	
kun, koy	
ɗan, ɗun	
(Please don't bother	

memorizing this list.)

#### Verbs: An overview

To make up for its complex noun system, Pular has a very straightforward, 99% predictable verb system.

There are three infinitive endings: -ugol, -agol, and -egol. A verb can have three different forms: one in which the action is performed *on something/someone else by the subject* (-ugol, transitive), one in which it is performed *on the subject by the subject* (-agol, reflexive), one in which it is performed *on the subject by someone/something else* (-egol, passive).

THREE TYPES OF VERBS

INFINITIVE	EXAMPLE	MEANING
-ugol	yahugol	to go
-agol	jooɗagol	to sit
-egol	faalegol	to want

TRANSITIVE loot**ugol** to wash (something or someone)

REFLEXIVE lootagol to wash oneself

PASSIVE lootegol to be washed (by someone else)

Each type of verb has its own set of endings. A complete table is on page 109. There are no irregular verbs, and verbs are not conjugated.

#### The imperative

The verb endings for the imperative are given below.

#### IMPERATIVE VERB ENDINGS

	2 <sup>nd</sup> Person Singular	2 <sup>nd</sup> Person Plural	1 <sup>st</sup> Person Plural (inclusive)		
	you (an)	you all (onon)	<b>we</b> (enen)		
-ugol	-u	-ee	-en		
-agol	-0	-o -ee			
-egol	form.				

Here are some examples:

arugol Ar**u**! Come! (said to one person)

naatugol Naat**ee** ka suudu. *Come into the house.* 

(to several people or to a person of status)

yahugol Yahen! Let's go!

joodagol Joodo! Sit!

cippagol Cipp**oden** ka oto. Let's get down from the car.

#### Prolocatives

In English, we use two prolocatives: **here** and **there**. In Pular there are quite a few; we'll look at the basic ones here.

gaa here (used for a place where one lives or works)

**doo** here (used in a more general sense)

ton over yonder there



Leggal, ko waalii ka ndiyan woo, wontataa

No mater how long it sits in the water, a log doesn't turn into a crocodile.

noora.



Α.	Where the heck
•	Give reasonable answers to the following questions. Change the pronouns as appropriate.
1	Ko honto neene maa woni? Neene an no Konakiri.
2	Ko honto deftere nden woni? Deftere nden no ka nder saku an.
3	Ko honto baaba men woni?
4	Ko honto deftere maa woni?
5	Ko honto suudu mo'on woni?
6	Ko honto moodi an woni?
7	Ko honto fayɓe makko woni?
В.	Where the heck (part two)
•	Give a reasonable question for each of the following answers.
1	Oto amen no ka garaasi. Ko honto oto mo'on woni?
2	Goreejo an no ka lekkol.
3	Karambol maa no ka nder jifa an.
4	heyngu maa no ka saare.
5	Lakre on no ka ley taabal ngal.
6	Bareeru mo'on no ka buruure.
one	
1	caabije KEYS Caabiije den no ka nder jiifa an.
2	hoɗo
3	danki
4	buruure

5	hurgo	
6	linetiiji	
7	caangol	
8	keliraawo	
9	nges	
10	maakiti	
11	coonci	
12	kulloy	
13	dowɗi	
14	juulirde	
15	mafe	
16	naange	
D.	One goat, many goa	nts
		ubject of each of the following sentences to plural (be sure to change the article
to	plural as well), then translat	
1	Karambol ngol no ka	taabal.
	Karambe den no	ka taabal.
	THE PENS ARE ON	THE TABLE.
2	Mbeeawa mban no ka	ngesa
3	Lekkoljo on no ka ndo	er suudu.
4	Miñirawo an no Kona	
5	Ñariiru ndun no ka ɗo	ow maadi.
	Ñariiru ndun no ka ɗo	ow maadi.

7	Koɗo an ko Faranseejo.
8	Siyo on no ka yaasi.
9	Paykun kun no ka hoore leggal.
10	Danki kin no ka takko maadi ndin.
E.	He's not here
•	Contradict the following statements, then translate.
1	Moodi an no ka suudu. Moodi an alaa ka suudu.
	MY HUSBAND IS NOT AT HOME.
2	Beyngu maa no ka an.
3	Bareeru ndun alaa ka ley taabal.
4	Himo ka makko.
5	Na'i maa ɗin alaa ka buruure.
6	Hiɓe Pita.
7	Paykoy koy alaa ka an.
8	Be alaa ka suudu.
9	Cerno no Maamu.
10	Fatumata alaa Labe.

F.	Give me a break	
•	Give the closest Pular equivalent to	the following expressions:
1	I don't speak much Pular.	
2	Slow down.	
3	I don't understand.	
4	What is this called in Pular?	
5	What does "silɓaɗere" mean?	
6	Repeat, please.	
7	'How do you say "go away" in	Pular?
8	That's all the Pular I know.	
9	I'm learning.	
G.	Fun with prepositions  Write a sentence or two for each of	the following pictures, describing the relative positions of the or-
ang	ge, the book, and the keys.	the following pictures, describing the relative positions of the of-
C		
	0 19	



H. You're the "patron"

## Sending kids on errands

In most African cultures, an adult can ask any child to run an errand for them, regardless of whether or not the child is related to them, or whether they know the child at all. "Child" in this context means "petit"—anyone younger and/or clearly lower in status than oneself.

In the absence of telephones, vehicles, etc. this is often the most effective way to send a message, obtain candles or sugar at the last minute, transport heavy objects, etc. A reward of some sort (100F, a piece of candy, a page from *Newsweek*) may be appropriate but is not obligatory.

•	Write the following orders in Pular, first in the familiar, then with respect.
1	Close the door.
	Ombu baafal ngal. Ombee baafal ngal.
2	Bring the knife.
3	Open the book.
4	Sit on the table.
	Look at the board.
6	Climb on top of the table.
	Leave the room.
,	Leave the fooin.
8	Write on the blackboard.
9	Get down from the wall.
10	Wait.
11	Come in.

## Competence **5** [ FOOD ]

# Beydu seeda!

(Eat a little more!)

## Ka Bappa Abdul (At Uncle Abdul's Place)





## Ka Otel (At the Restaurant)



## In this chapter

#### Vocabulary

- Some stative verbs
- Some active verbs
- Some adjectives and adverbs
- Food nouns
- Essential everyday objects
- Asking questions
- Phrasebook: Food, drink & basic needs

#### Grammar

- The stative
- Stative pronouns and the *no* particle
- The focused perfective
- Intensifiers

#### **Key Words**

■ yo — wata

#### **Cultural Notes**

- Fasting and Ramadan
- Dinner's almost ready



Bingawal no andi ko acci e fayande.

The spoon knows what it left in the pot.



#### PLEASE NOTE

For many of the these food items, we give the generic form, which takes the on class (tiga on); these words often have separate singular (tigaare nden) and plural (tigaaje den) forms. See page 25 for more details.

## VOCABULARY

#### Some stative verbs

anɗugol know **bendugol** be ripe or ready be cold **buubugol** be thirsty dondegol faalegol want hawjugol be in a hurry jeyugol own jogagol hold he late leetugol marugol have moyyugol be good ŋoŋugol be sleepy ronkugol be tired be able to (do somewaawugol thing well) be hungry weelegol welugol taste good wonugol be wulugol he hot like yiɗugol be enough yonugol

#### Some active verbs

beydugol add, increase defugol cook haarugol be full hebugol obtain hirtagol eat dinner greet hiwragol hoɗugol live (somewhere) ittugol kooje eat breakfast come from iwugol lootagol wash ñaamugol soyyugol eat lunch drink yarugol ƴakkugol munch, bite

#### Some adjectives and adverbs

moƴƴa	well
buy	a lot
seeda	a little
tun	only

#### **Food nouns**

cassava

bantara on

basalle on onion biraadan ɗan milk bireedi on hread boofo on egg buudi on papaya or squash chicken gerto on jakatu on bitter eggplant kaaba on corn kaccu on lemon/lime kobokobo on eggplant kosan ɗan sour milk lacciri ndin corn couscous landan dan salt leemune on orange li**√√i** ɗin fish maafe kon sauce maafe haako leaf sauce maafe suppu "soup" sauce maafe tiga peanut sauce maaro kon uncooked rice mbeewa mban goat ñamaku on hot pepper ndiyan ɗan water nebban ɗan oil ñiiri ndin cooked grain piya on avocado powabar on pepper pompiteeri on potato putee on sweet potato salaadi on lettuce suu on cabbage sukkar on sugar taku on okra tamaati on tomato teew ngun meat tiga on peanut

## **Essential every**day objects

pileeti on plate kuyer on spoon furseeti on fork labi kin knife taasi on сир hurgo ngon latrine kuri on kitchen hut tande on gravel yard galle den family compound

#### **Asking questions**

honɗun what hombo who fii honɗun why honde tuma when jelu how much/ how many (objects) njelo how many (people) where honto

### Phrasebook: Food, drink & basic needs

Ñiiri no woodi? Is there any food? Ñiiri no woodi. There is food Alaa. There is none Ñiiri alaa. There is no food. Yo mi addu ñiiri? Shall I bring food? Okkoran ñiiri. Let me have some food. Okkoran ndiyan mi yara. Let me have water to drink. Bismillahi! Welcome! (In God's name.) Ko tooli! Welcome! (Be seated.)

Albarka. Thank you. (God bless you.)

Barka'alla. You are welcome. No weli!

It tastes good! Welaa! It tastes had! Mi haari. I'm full.

Mido faala... I want...

Mi falaaka... I don't want...

Mido weela. I'm hunary. Mi welaaka.

I'm not hungry. Mido donda. I'm thirsty.

Mi ɗonɗaaka. I'm not thirstv.

Mido faala yahude ka hurgo. I need to go to the bathroom.



#### The stative

In English, we usually use adjectives to express qualities.

I am hungry.

The food is **bad**.

In Pular, we often use *stative verbs* instead of adjectives; instead of expressing qualities, they express *states*.

Mido weelaa. / am hungry. (from weelegol, to be hungry)
Ñiiri ndin no metti. The food tastes bad. (from mettugol, to taste bad)

The table below shows the verb endings we've seen so far. A comprehensive table is on page 109. Here are some examples with the stative endings.

Hibe yiidi maafe tiga. They like peanut sauce.

Baafal ngal no udditii. The door is open.

Hida faalaa ñaamugol? Do you want to eat?

Here are some examples with the negative stative endings:

Mi andaa Bubakar. / don't know Bubakar.

Baafal ngal ombaaki The door is not shut.

O faalaaka teew. He doesn't want meat.

#### STATIVE VERB ENDINGS

INFINITIVE	STATIVE	NEGATIVE	IMPERATIVE	
-ugol	-i	-aa	-u -en -ee	
-agol	-ii	-aaki	-o -oɗen -oɗee	
- <b>egol</b> -aa		-aaka	*	

#### Stative pronouns and the no particle

We have already seen one type of subject pronoun: we now add a second type, the *stative*, and to differentiate we'll call the first the *active* pronoun. The stative pronoun is used with stative verbs.

When using a noun (like **Bubakar** or **Portojo on**) instead of a pronoun in a stative sentence, you need the particle **no**.

#### STATIVE PRONOUNS

	SUBJECT			
	ACTIVE (SHORT)	STATIVE (LONG)	INDEPENDENT	POSSESSIVE
I	mi	miɗo	min	an
you	a hiɗa ar		an	maa
he/she	o himo kanko 1		makko	
we (incl)	en	hiɗen	enen	men
we (excl)	men	meɗen	menen	amen
you (pl)	on	hiɗon	onon	mo'on
they	бе	hiɓe	kanɓe	maɓɓe

Himo waawi Pular He can speak Pular.

Bubakar no waawi Pular.

Bubakar can speak Pular.

Mido weelaa. / am hungry.

Portojo on no weelaa. *The Porto is hungry.* 

Or you can leave out the noun/pronoun altogether, leaving the sentence vague as to what is being referred to.

No moyyi! (That's) good!

Negative sentences take the active pronoun, and don't need the **no**.

Maafe kon welaa. The sauce is not good.

Mi weelaaka. / am not hungry.

Moyyaa! (That's) not good!



#### PLEASE NOTE

Right away we have a problem: The *stative* ending for **-egol** verbs is the same as the *negative* ending for **-ugol** verbs. This can be confusing. To make matters worse, in this chapter we have two different verbs that sound similar: **weelegol**, to be hungry; and **welugol**, to taste good.

### Mido weelaa.

I am hungry.

#### Kosan welaa.

Kosan doesn't taste good.

Three things can help you keep this straight: ① context; ② a slightly different stress pattern in pronunciation; and ③ the difference between the active pronoun (mi) and the stative pronoun (mi6o).

#### The focused perfective

In English, the sentence "I went to the market today" could be the answer to several different questions:

Who went to the market today?I went to the market today.Where did you go today?I went to the market today.When did you go to the market?I went to the market today.

In English we emphasize one part of the sentence or another by stress or intonation; the word order doesn't necessarily change. In Pular, the sentence gets rearranged to highlight, or *focus* on the new information being presented. Here are the same questions and answers in Pular:

Ko **hombo** yahi ka maakiti hande? Ko **min** yahi ka maakiti hande.

It is I who went to the market today

Ko honto yahuɗa hande? Ko ka maakiti mi yahi hande.

It is to the market that I went today.

Ko **honde tuma** yahuɗa ka maakiti? Ko **hande** mi yahi ka maakiti.

It is today that I went to the market.

The focus form takes the active (short) pronoun (see page 35). The verb endings for the focused perfective are the same as for the stative (above), with one twist: When the pronoun is **a**, **en**, or **on**, a funny little inversion takes place.

#### FOCUSED PERFECTIVE ENDINGS (WITH INVERSIONS)

TOCOSED TERFECTIVE ENDINGS (WITH INVERSIONS)									
	-ugol		-agol		-egol		EXAMPLE (yahugol)		
ı	mi	-i	mi	-ii	mi	-aa	ko ka maakiti it is to the market	mi /	yah <b>i</b> <i>went</i>
you		-uɗa		-iɗa		-aɗa	ko ka maakiti it is to the market		,
he/she	o	-i	О	-ii	о	-aa	ko ka maakiti it is to the market		,
we (incl)		-uɗen		-iɗen		-aɗen	ko ka maakiti it is to the market		yah <b>uɗen</b> <i>went</i>
we (excl)	men	-i	men	-ii	men	-aa	ko ka maakiti it is to the market		
you (pl)		-uɗon		-iɗon		-aɗon	ko ka maakiti it is to the market		yah <b>uɗon</b> <i>went</i>
they	ɓе	-i	bе	-ii	bе	-aa	ko ka maakiti it is to the market		,

Most questions are asked and answered in focus form. Here are some examples.

Who cooked the food? Ko hombo defi ñiiri ndin? Ko beyngu an defi. My wife cooked it. When did we arrive? Ko honde tuma hewtuden? Ko e dix-heures hewtuden. We arrived at ten o'clock. Ko honto joodida? Where did you sit? Ko doo mi joodii. I sat here. Ko hondun faaladon? What do v'all want? Ko ndiyan men faalaa. We want water.

Why is this called the *perfective* focus form? We'll get into that when we talk about the *imperfective*, next chapter. For now, you should know that this form applies to questions and answers concerning • *completed* (past) actions and • *states* or qualities; it does not apply to actions that are happening in the present or in the future.



#### **Fasting and Ramadan**

During the month of **Sumayee** (which falls at different times of the year, since the Islamic calendar is lunar), Muslim adults fast during the day and eat only at night. To fast is **hoorugol**.

Some Portos choose to fast for one or several days, as a gesture of solidarity. If you're not fasting, be as discrete as possible about eating or drinking during the day. If you can't help eating in front of others, here are a few responses to the inevitable **Enee, Porto, a hoorataa?** ("Hey, Porto, aren't you fasting?"):

Mi alaa hoorude.

I'm not fasting.

Mi wawaali. I couldn't hack it.

Wonaa mi juldo.

I'm not Muslim.

#### Intensifiers

There are about a hundred ways to say "very" or "totally" in Pular; many stative verbs have their very own *intensifiers*.

There's a lot of regional variation—for instance, some say **Mi haari tew**. Most intensifiers are used with one and only one stative verb: **cos** can only be used with **wojjugol**, "to be red." Others can be used with a handful of related words: **tef** can be used with words having to do with fullness, like **haarugol** (to have one's stomach full) and **hewugol** (to be full).

Oto on no heewi tef!

The car is completely full!

A few other common intensifiers are given in the table to the right. There are dozens more; ask around if you're interested. You don't really need to know these, but the ability to use a few of these correctly impresses people far out of proportion to the difficulty of learning to do so.

## EXERCISES

#### A. Questions & answers

- Answer the following questions in complete sentences, using the responses provided.
- 1 Ko hombo yahi ka saare? (my big brother) Ko koto an yahi ka saare.

2 Ko hondun faalaada ñaamugol? (rice and peanut sauce)

- Ko honto faalaɗon yahugol? (Dakar)
- 4 Ko hombo mari deftere an nden? (him)
- **s** Ko fii honɗun aruɗaa Laginee? (to teach)
- Ko honto hoduda? (next to the school)
- **7** Ko hombo woni beyngu makko? (Amadu's little sister)
- 8 Ko honto be iwi? (Senegal)
- Ko honto be yahi? (Alfa's place)
- 10 Ko hombo woni lando Amerik? (Bill Clinton)
- 11 Ko hombo addi ñiiri ndin? (Ablaye's wife)
- 12 Ko honto faalaada hodugol? (Fuuta Jallon)
- 13 Ko hondun jogida ka jiifa? (a pen and a knife)

#### SOME INTENSIFIERS

ɓendi <b>mor</b>	very ripe
laaɓi <b>poy</b>	very clean
yoyi ken	very clever
rawni <b>pen</b>	very white
feewi <b>yet</b>	very straight
wuli <b>kat</b>	very hot
selli <b>ken</b>	very healthy
tuuni <b>tus</b>	very dirty
luuɓi <b>ɗus</b>	very stinky
биибі <b>јір</b>	very cold
ɓawli <b>kis</b>	very black



vo • wata

Consider these sentences:

Yo be aru!

They must come! (I want them to come!)

**Yo mi addu ndiyan?**Shall I bring water?

**Himo faala yo a looto.** He wants you to bathe.

Woo yo a yahu.

(She said) you should go.

The construction **yo** + imperative is called the *desiderative* and has no direct equivalent in English. It extends the imperative so that it can be used with any person (me, you, them, us, him, etc.)

wata is the opposite of yo; it tells someone not to do something. It can be applied to any person as well.

Wata be aru!

They must not come!

Let them not come!

It is often used in proverbs.

#### Wata gerto yaw ko hoccata.

A chicken shouldn't sneer at what it gathers. ("Beggars can't be choosers.")



#### Dinner's almost ready

The Fulbe are some of the most hospitable people you'll ever meet, and it's hard to go anywhere without being fed. Hours before dinnertime, you're likely to be told to stay and eat ("it's almost ready"). Feel free to accept or turn down these invitations as you see fit; they may or may not be just being polite.

Some polite ways to decline:

Mi haari.

I'm full.

Ko jooni mi ñaami.

I just ate.

Albarka.

Thanks anyway.

On the flipside, a PCV living alone and cooking for themselves is unfortunately often unable to reciprocate all this spontaneous hospitality when unexpected guests arrive.

Anyone who fails to understand this and gives you a hard time is either just teasing or being rude. In any event, here are some handy phrases:

Mi defaali hande. I didn't cook today.

Ko seeda nii mi defi hande.

I only cooked a little bit today.

Fayda mi gaynii.

I'm almost finished.

Accee hakke.

Sorry about that.

14	Ko honɗun woni ka nder suudu maa? (just a bed)				
15	Ko hombo jey ndee deftere? (your teacher)				
16	Ko hombo jogii saabiwal ngal? (the white woman)				
В.	More practice giv	ing orders			
•	Write the singular, plur	al, and negative forms of the imperati			
		SINGULAR	PLURAL		
1	arugol	aru!	aree!		
	O	wata a aru!	wata on aru!		
2	waalagol				
	Ö				
3	yahugol				
-	7				
4	joodagol				
•	joodagoi				
5	naatugol	<del></del>			
,	naatagoi				
_	cippagol				
6	Сіррадої				
-	lootagol				
7	lootagoi				
	wallugol lan				
8	wanugoi ian				
_	wonugal ton				
9	wonugol ton				
	dourtugal ma				
10	dowtugol mo				
C.	Answers & questi	ons			
		hich the following could be answers.			
1	Ko min jey gertoga Ko hombo jey g	ingai.			
		er ( tyrir ryrir.			
2	Ko hande mi ari.				
		i jannoowo angloo			
5	Ko beyngu an woni	i jaimoowo anglee.			
	Ko ka hoore fello o	hodi			
4	NO KA HOOFE IEHO O				
	Ko duubi nogay o	nari			
3	Ko ɗuuɓi nogay o r	11411.			
	Vo kambo foalaa	mugol			
6	Ko kambe faalaa ya	iugoi.			
	Ko Raaba an tuti n				
,	Ko Baaba an tuti ng	zai ieggai.			

8	Ko ka saare men yahi.
9	Ko kosan mi faalaa yarugol.
10	Ko fii hiwragol moodi maa mi ari.
11	Ko min jogii deftere makko.
12	Ko Amadu piki boobo on.
13	Ko maafe haako mi defi.
14	Ko ka Aliu men hirtii.
15	Ko lakree mi waɗi ka taabal.
16	Ko fii ñaamugol tun ɓe yahi ka makko.
17	Ko kaawu Idrissa jey suudu ndun.
18	Ko Cerno Aliu woni moodi makko.
19	Ko ka suudu ɓe woni.
20	Ko miñiraaɓe tato o mari.
	Ko miñiraabe tato o mari.  No, it's not
D.	No, it's not
D. ■	No, it's not  Negate the following sentences.  Portojo on no andi buruure nden.
D.	No, it's not  Negate the following sentences.  Portojo on no andi buruure nden.  Portojo on andaa buruure nden.
D.	No, it's not  Negate the following sentences.  Portojo on no andi buruure nden.
D. 1	No, it's not  Negate the following sentences.  Portojo on no andi buruure nden.  Portojo on andaa buruure nden.  Mi welaaka.
D. 1 2	No, it's not  Negate the following sentences.  Portojo on no andi buruure nden.  Portojo on andaa buruure nden.  Mi welaaka.  Mido weelaa.
D. 1 2 3	No, it's not  Negate the following sentences.  Portojo on no andi buruure nden.  Portojo on andaa buruure nden.  Mi welaaka.  Mido weelaa.  Faatu no yidi amugol.
D. 1 2 3 4	No, it's not  Negate the following sentences.  Portojo on no andi buruure nden.  Portojo on andaa buruure nden.  Mi welaaka.  Mido weelaa.  Faatu no yidi amugol.  Mido faala yahugol ton.
D. 1 2 3 4	No, it's not  Negate the following sentences.  Portojo on no andi buruure nden.  Portojo on andaa buruure nden.  Mi welaaka.  Mido weelaa.  Faatu no yidi amugol.  Mido faala yahugol ton.  Himo mari kaalisi buy.
D. 1 1 2 3 4 7	No, it's not  Negate the following sentences.  Portojo on no andi buruure nden.  Portojo on andaa buruure nden.  Mi welaaka.  Mi welaa.  Faatu no yidi amugol.  Mido faala yahugol ton.  Himo mari kaalisi buy.  Baafal ngal no ombii.

10	On andaa laawol ngol.
11	Feneeter on udditaaki.
12	Aliu no faala yarugol leemune.
13	Bareeru maa ndun falaaka yarugol.
14	Himo yiɗi baabagotooɓe makko.
15	No moyyi.
16	Men falaaka jangugol hande.
17	Jannoowo an no andi matematiik.
18	En maraa neɓɓan buy.
19	Miñan maa no mari coonci buy.
20	Leemuneere nden welaa.
_	Dahu wasaa daw/a wa
L.	Baby please don't go
. <u></u>	Contradict the following commands, then translate.
	Contradict the following commands, then translate.  Yahu ka maakiti.
•	Contradict the following commands, then translate.  Yahu ka maakiti.  Wata a yahu ka maakiti.
1	Contradict the following commands, then translate.  Yahu ka maakiti.  Wata a yahu ka maakiti.  DON'T GO TO THE MARKET.
1	Contradict the following commands, then translate.  Yahu ka maakiti.  Wata a yahu ka maakiti.  DON'T GO TO THE MARKET.
1	Contradict the following commands, then translate.  Yahu ka maakiti.  Wata a yahu ka maakiti.
1	Contradict the following commands, then translate.  Yahu ka maakiti.  Wata a yahu ka maakiti.  DON'T GO TO THE MARKET.  Wata en jangu hande.  Jangen hande.
1 2 3	Contradict the following commands, then translate.  Yahu ka maakiti.  Wata a yahu ka maakiti.  DON'T GO TO THE MARKET.  Wata en jangu hande.  Jangen hande.  LET'S STUDY TODAY.
2 3	Contradict the following commands, then translate.  Yahu ka maakiti.  Wata a yahu ka maakiti.  DON'T GO TO THE MARKET.  Wata en jangu hande.  Jangen hande.  LET'S STUDY TODAY.  Yahee fijugol ka yaasi.
3	Contradict the following commands, then translate.  Yahu ka maakiti.  Wata a yahu ka maakiti.  DON'T GO TO THE MARKET.  Wata en jangu hande.  Jangen hande.  LET'S STUDY TODAY.  Yahee fijugol ka yaasi.  Wata on udditu defte den.
1	Contradict the following commands, then translate.  Yahu ka maakiti.  Wata a yahu ka maakiti.  DON'T GO TO THE MARKET.  Wata en jangu hande.  Jangen hande.  LET'S STUDY TODAY.  Yahee fijugol ka yaasi.  Wata on udditu defte den.  Wata en yahu amugol.
3	Contradict the following commands, then translate.  Yahu ka maakiti.  Wata a yahu ka maakiti.  DON'T GO TO THE MARKET.  Wata en jangu hande.  Jangen hande.  LET'S STUDY TODAY.  Yahee fijugol ka yaasi.  Wata on udditu defte den.  Wata en yahu amugol.  Joodo takko an doo.

8	Cippo ka maadi.	
9	Wata en joodo Labe.	
10	Fittee suudu ndun.	
11	Wata on udditu baafal ngal.	
F.	Where the heck?	
■ vid	Answer the following questions in complete senter ed; then negate the resulting sentence.	nces, using the stative pronoun and the responses pro-
1	Ko honto miñan maa woni? (America) Himo Ameriki.	0 alaa Ameriki.
2	Ko honto ɓeyngu maa woni? (Binta's place)	
3	Ko honto ɓiɗɗo makko woni? (school)	
4	Ko honto yeeyoowo leemune on woni? (o	ver there)
5	Ko honto Directer on woni? (at home)	
6	Ko honto ben maa woni? (here)	

## Competence 6 [ BODY ]

# No butti seeda?

(Are you feeling better?)

### Mido nawni seeda (I'm a little sick)



#### Hino Mamadu e Ali (Meet Mamadu and Ali)

Mamadu no fanɗi, no dolni. Mamadu no mari hakkil.

Mamadu no moyyi.

Himo welti.



Aliu no juuti, no lo' i, no sewi.

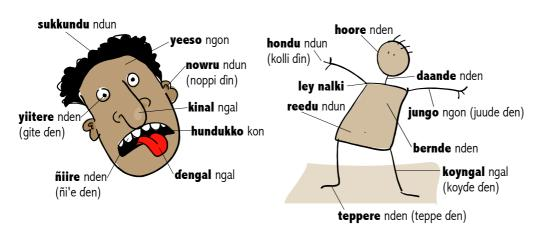
Ali no njandi hoore.

Himo monii.

Ali moƴaa.

## Hoore nden (The head)

## Bandu ndun (The body)



## In this chapter

#### Vocabulary

- Nouns: Gore and disease
- Verbs: Sickness and pestilence
- Possibility
- Body parts: Things you only have one of
- Body parts: Things you have two or more of
- Phrasebook: Describing people
- Phrasebook: Health
- Physical traits

#### Grammar

- Object pronouns
- Time vs. aspect
- The focused imperfective
- The progressive

#### **Cultural Notes**

- Visiting the sick
- Are you better?
- Attitudes towards the body

### **Key Words**

- waawugol
- wonugol





Unidoobe dido wata suudondir ley nolki.

Two women pounding at the same pestle shouldn't try to hide their armpits frm each other.

### Nouns: Gore and disease

nawnaare	sickness
ñawndoowo	healer, doctor
cellal	health
labutaani	hospital
lekki	medicine
pikiir	shot
palu	malaria
jonte	malaria
jalbi	worms
ñaw giggol	sexually transmitted illness
feti	measles
puƴe	bumps
dogu reedu	diarrhea
muusu	pain
durma	cold
barme	wound
bullal	abscess

## Verbs: Sickness and pestilence

nangugol	catch
wondugol	be with
muusugol	hurt
nawnugol	be sick
ñawndugol	heal
dogugol	run
sikkugol	think, believe
ta√ugol	cut
barmugol	wound
buttugol	be better (LIT. cool down)
helugol	break
ñaabegol	have pinkeye
durmegol	have a cold
soofugol	urinate
bu'ugol	defecate
tuutugol	vomit
maayugol	die
ɗojjugol	cough
ŋatugol	bite (mosquito, snake)

## **Possibility**

Wonno ko jonte. *Maybe it's malaria.* No gasa ko ɗun.

Maybe that's it.

## Body parts: Things you only have one of

hoore nden	head
reedu ndun	stomach
daande nden	throat, neck
<b>yeeso</b> ngon	face
sukkundu ndun	back of neck
bernde nden	heart
heyre nden	liver
<b>yiiƴan</b> ɗan	blood
<b>gurii</b> ngii	skin
<b>bandu</b> ndun	body
<b>baawo</b> ngon	back
kinal ngal	nose
<b>ɗengal</b> ngal	tongue

## Body parts: Things you have two or more of

......

SINGULAR	PLURAL	
<b>yîitere</b> nden	gite ɗen	eye
<b>jungo</b> ngon	<b>juude</b> ɗen	arm; hand
hondu ndun	<b>kolli</b> ɗin	finger
walbo ngon	<b>balbe</b> ɗen	shoulder
koyngal ngal	koyde den	leg
fowre nden	<b>boɓi</b> ɗin	buttock
<b>ñiire</b> nden	<b>ñiiye</b> ɗen	tooth
howru ndun	koppi ɗin	knee
nowru ndun	noppi ɗin	ear
<b>yi'al</b> ngal	<b>yi'e</b> ɗen	bone
newre nden	newe ɗen	palm of hand
teppere nden	teppe ɗen	sole of foot
tonndu ndun	toni ɗin	lip

## Phrasebook: Describing people

Ko honno o wa'i?
What is he/she like?
Enee, himo njandi?
Is he/she tall?
Himo juuti.
He is tall.
O juutaa.
He is not tall.

Himo mari hakkil.

He is smart.

O maraa hakkil few.

He has no brain at all. **Himo njandi hoore.**He has a big head.

#### Phrasebook: Health

Ko hondun muusay maa?

What hurts you?

Ko honto muusay maa?

Where does it hurt?

Ko hondun wadu maa?

What's wrong with you?

Ko hoore nden muusata lan.

It's my head that hurts.

Hoore an nden no muusude lan.

My head is hurting me.

Ko honɗun nangu maa?

What do you have? (LIT. What caught you?)

Ko jonte nangu lan. *I've got malaria.* 

Miɗo wondi e jalbi.

I have worms.

Goddun ŋatii lan.

Something bit me.

Bandu an ndun no wuli.

I have a fever. (LIT. My body is hot.)

No butti seeda?

Are you better?

No ndikki seeda? Are you better?

A jayti seeda?

Are you better?

Yo Alla beydu aafiya.

May God bring you peace.

#### **Physical traits**

......

rawnugol	be light-skinned
ɓawlugol	be dark-skinned
sewugol	be thin
sembugol	be fat
juutugol	be tall
raɓɓiɗugol	be short
hawrugol	be average
labegol	be beautiful
kaanugol	be ugly
nawyugol	be old
weltagol	be happy
komiđugol	be stupid
ƴoƴugol	be clever
moƴƴugol	be good
bonugol	be bad
dolnugol	be strong
lo'ugol	be weak
arsikegol	be lucky
njanɗugol	be big
fandugol	be small



#### **Object pronouns**

In English we use different pronouns to talk about the person who *does* an action (the *subject* of the verb) as opposed to the person who *undergoes* the action (the *object* of the verb).

I gave it to John. (I is a subject pronoun)

John gave it to me. (me is an object pronoun)

In Pular, the object pronouns are different only in the singular. Here are all of our pronouns to date:

#### OBJECT PRONOUNS

	SUBJECT				
	ACTIVE (SHORT)	STATIVE (LONG)	INDEPENDENT	POSSESSIVE	ОВЈЕСТ
1	mi	miɗo	min	an	lan
you	a	hiɗa	an	maa	ma
he/she	0	himo	kanko	makko	mo
we (incl)	en	hiɗen	enen	men	en
we (excl)	men	meɗen	menen	amen	men
you (pl)	on	hiɗon	onon	mo'on	on
they	бе	hiɓe	kanɓe	maɓɓe	bе

Here are some examples:

Hoore nden no muusude lan. (My) head is hurting me.

Ko hombo jonni ma dun? Who gave you that?

Junnu mo lekki kin. Give him the medicine.

Ko kanko ñawndata men. He will heal us.

To make up for the fact that we only have three new pronouns, we have a number of irregular forms to deal with; we'll only look at the two most common ones here.

Exception **0**: -u + lan = -an (imperative)

wrong: Jonnu lan!

right: Jonnan! Give it to me!

wrong: Okkoru lan ndiyan mi yara.

right: Okkoran ndiyan mi yara. Pass me some water to drink.

Exception **2**: -ay + ma = -ete (future: see page 57)

wrong: Mi piyay ma!

right: Mi piyete! / will beat you!

### Time vs. aspect

Verb forms in English and French are organized around *tense*—past, present, and future actions. In Pular, they are organized around *aspect*—complete and incomplete actions.

Very roughly, the *past* is described with *perfective* verb forms, while the *future* is described with *imperfective* verb forms. But it's not quite that simple. Here is an overview of the basic verb forms in Pular. (Keep in mind that the translations given here are approximate; again, the Pular sentences are not as unambiguous about *time* as the English equivalents given. There are ways to specify the time of an action more precisely; see pages 82 and 98.)



#### waawugol

The English word "can" (as in "I can") and the verb "to be able to" is translated in Pular by the verb **waawugol**.

Himo waawi dogugol. He can (really) run.

**Be waawataa Pular.** They can't (speak) Pular.

#### **Perfective** (complete actions):

Himo yahi ka saare. He is gone to town. (stative)

O yahi ka saare He went to town. (narrative)

O yahii ka saare. He did go to town. (asserted)

O yahaali ka saare. He didn't go to town. (negative)

Ko ka saare o yahi. It's to town that he went. (focused)

#### **Imperfective** (incomplete actions):

Himo yahude ka saare. He is going to town. (progressive)
Himo yaha ka saare. He goes to town. (simple/habitual)
O yahay ka saare. He will go to town. (future)
O yahataa ka saare. He won't go to town. (negative)

**0** yahataa ka saare.He won't go to town.(negative)Ko ka saare o yahata.It's to town that he will go.(focused)Yahu ka saare.Go to town.(imperative)

Note that the pronoun form used (long, as in **himo yahi**; or short as in **o yahi**) changes the meaning of the verb form. A complete table of endings is given on page 109.

We've already seen the *focused perfective* and the *stative*; now we'll look at the *focused imperfective* and the *progressive*.

#### The focused imperfective

The imperfective focus form is used to discuss *incomplete* actions—generally taking place now or in the future—and not states or *complete* (past) actions.

Ko honto o yahata? Where is he going? OR

Where will he go?

It is to town that he will go.

As with the focused perfective, when the pronoun is **a**, **on**, or **en** there is an inversion.

#### FOCUSED IMPERFECTIVE ENDINGS (WITH INVERSIONS)

	-ugol	-agol	-egol	EXAMPLE (yahugol)
I	miata	mioto	miete	ko ka maakiti <b>mi</b> yah <b>ata</b> it is to the market <b>I</b> will go
you	ataa	otoda	eteɗa	ko ka maakiti yah <b>ataa</b> it is to the market <b>you</b> will go
he/she	oata	ooto	oete	ko ka maakiti <b>o</b> yah <b>i</b> it is to the market <b>she</b> will go
we (incl)	aten	otoɗen	eteɗen	ko ka maakiti yah <b>aten</b> it is to the market <b>we</b> will go
we (excl)	menata	menoto	menete	ko ka maakiti <b>men</b> yah <b>ata</b> it is to the market <b>we</b> will go
you (pl)	ator	otodon	eteɗon	ko ka maakiti yah <b>aton</b> it is to the market <b>you</b> will go
they	bеata	beoto	beete	ko ka maakiti <b>be</b> yah <b>ata</b> it is to the market <b>they</b> will go

Again, questions are asked and answered in the focus form.

Ko hondun mus**ata** ma? What hurts you?

Ko reedu ndun muus**ata** lan. My stomach hurts me.

Ko honto hirt**otod**a? Where will you eat supper?

Ko ka Cerno Aliu mi hirt**oto**. I'll eat supper at Cerno Aliu's.

Ko honno inn**eteda**? What are you called?

### The progressive

Ko Mamadu Aliu mi innete.

The progressive is used to denote an action which is currently underway.

Mido ñaamude. / am eating.

Notice that it takes the long (stative) pronoun in the affirmative. The negative of the progressive uses the short pronoun + **alaa**.

I am called Mamadu Aliu.

Mi alaa ñaamude. / am not eating.

Here is the progressive in the context of all the verb endings we've learned so far:

#### PROGRESSIVE VERB ENDINGS

	PERFECTIVE		IMPERFECTIVE		
INFINITIVE	FOCUS/ STATIVE	NEGATIVE	PROGRESSIVE	FOCUS	IMPERATIVE
-ugol	-i	-aa	-ude	-ata	-u -en -ee
-agol	-ii	-aaki	-aade	-oto	-o -oɗen -oɗee
-egol	-aa	-aaka	-eede	-ete	×

Some more examples:

Mido sood**ude** bireedi. *I am buying bread.*Himo loot**aade**. *He is washing himself.* 

Men **alaa** cipp**aade** ka oto. We're not getting out of the car.

Himo moor**eede** ton. She is having her hair braided there.

The progressive form of the verb is technically another infinitive form:

yahugol to go (infinitive/verbal noun)
yahude qoing (infinitive/progressive)

Both infinitives can be used following helper verbs:

Mido faala yahude.
Mido faala yahugol.

/ want to go.

While both of these are acceptable, some speakers prefer one over the other.



#### wonugol

The focus form as it has been presented thus far is not very versatile. In order to focus a progressive or negative construction, or a label, you need the word **woni** (from

**wonugol**, to be) as an auxiliary.

PROGRESSIVE:

Ko hondun woni e muusude? What is hurting?

mac is marting

Ko min woni lando.

I'm the boss.

NEGATIVE:

LABEL:

Ko hombo woni yidaa mafe haako?

Who is it that doesn't like leaf sauce?

If appropriate, use the inverted forms:

Ko hondun wonuda e ñaamude?

What are you eating?

The word **wonaa** (the opposite of the focusing **ko**) is just the negative stative of **wonugol**.

**Wonaa Aliu mi innete.** My name isn't Aliu.

Wonaa min woni lando.
I'm not the boss.



A. Drawing time




#### Visiting the sick

The Fulbe, like most people, like to be visited when they are sick. It is nice to bring food or other gifts. In case of an extended illness involving an hospital stay and/or the purchase of medicine, a gift of money is appropriate.

_	braw a person and laber all the body parts you know.
B.	Where there is no doctor
	Give a reasonable response to teach of the following questions.
1	Ko hondun woni e muusude maa? Ko hoore an nden woni e muusude lan.
2	Ko honɗun yettuɗaa?
	Vo vonte nangumaa?
•	Ko yonte nangumaa?
	Ko hoore nden muusay maa?
•	No hoofe fidefi filiuusay filaa:
	Ko honɗun nangumaa?
•	No nondan nangamaa.
	No buuti seeda?
Ū	110 Butti seedu.
7	Yo Alla ɓeydu aafiya.
•	10.22
8	Bandu maa no wuli?
•	24244 2244 22 17 422
9	Wonno ko jonte nangumaa.
-	,
10	Hiɗa wondi e jalbi?
	,·

■ Write a sentence or two describing the condition of each of the following unhappy individuals.





## CULTURAL NOTES

#### Are you better?

When you tell someone you're sick, they will ask you: "Are you feeling better?" (**No buuti seeda?**) If you answer that well, no, you're not better at all yet, they will respond: "OK. But are you feeling better?"

The correct answer is "Yes", regardless of how you feel. They are wishing you well, not really inquiring as to your health. By saying "Yes" you are really saying "If God wills it I will soon be better."

2	hondu	finger	a gite
	fowre		ь уі'е
3	howru		c toni
4	jungo		d teppe
5			e noppi
6	newre		f ñi'e
7	nowru		g newe
8	ñiire		h kolli
9	teppere		i koppi
10	tonndu		j koyde
11	walbo		k juude
12	yi'al		ı bobi
	yiitere		m balbe
. Bo	ring gramm	nar drill, part one	
• • • • • • • • • • • • • • • • • • • •		entences into the progressive:	
	ka saare o ya		
		de la saare	
	$\sim$	o muusata mo.	
Ko	reedu illakko	J muusata mo.	
V	Iza biimiiima r	mi havlata	
KO	ka buruure 1	III Ilayioto.	
V		mi ñaamata.	
KO	mare marko	IIII IIaaiiiata.	
 Ko	koto makko	nivete	
KO	koto makko	piyete.	
		i iiii goiiata.	
	ka labutaani		
	ka labutaani		
Ко		estions	
Ko . <b>Qu</b>	estions, qu		
Ko . <b>Qu</b>	<b>estions, qu</b> e e reasonable an	nswers to the following.	
Ko  Que  Give	estions, que e reasonable an honto be ña	nswers to the following.	
Ko Qu Give Ko Ko	estions, que e reasonable an honto be ña ka yatu	nswers to the following. amata? giibe mabbe be ñaamata	
Ko Qu Give Ko Ko	estions, que e reasonable an honto be ña	nswers to the following. amata? giibe mabbe be ñaamata	
Ko Qu Give Ko Ko	estions, que e reasonable an honto be ña ka yatu	nswers to the following. amata? giibe mabbe be ñaamata	
Ko  Que  Give  Ko  Ko	estions, que e reasonable an honto be ña ka yatu	nswers to the following. amata? quibe mabbe be naamata hata?	
Ko  Que  Give  Ko  Ko	estions, que e reasonable an honto be ña ka njati honto be ya	nswers to the following. amata? quibe mabbe be naamata hata?	
Ko Give Ko Ko Ko	estions, que e reasonable an honto be ña ka matu honto be ya honde tuma	nswers to the following. amata? quibe mabbe be naamata hata?	
Ko Give Ko Ko Ko	estions, que e reasonable an honto be ña ka matu honto be ya honde tuma	nswers to the following. namata? giibe mabbe be ñaamata hata? n yahaten?	
Ko Give Ko Ko Ko Ko	estions, que e reasonable an honto be ña ka matu honto be ya honde tuma	nswers to the following.  amata?  gübe mabbe be ñaamata hata?  n yahaten?  ata ñiiri dîn?	
Ko Give Ko Ko Ko Ko	estions, que e reasonable an honto be ña ka matu honto be ya honde tuma	nswers to the following.  amata?  gübe mabbe be ñaamata hata?  n yahaten?  ata ñiiri dîn?	

7	Ko honɗun o jalata?
8	Ko hombo windata leter on?
9	Ko honto mi joodoto?
10	Ko honɗun woni e muusude ma?
11	Ko hombo woni e arude too?
12	Ko hombo woni yobaali?
13	Ko honto ɓe woni e yahude?
14	Ko hombo woni yiɗaa mafe tiga?
15	Ko hombo defata hiraande nden?
16	Ko hondun ɓe yarata?
17	Ko honto loototoɗaa?
18	Ko hombo o woni e hiwraade?
G.	Boring grammar drill, part two
<b>=</b>	Focus the underlined word using <b>woni</b> .
1	Mido yahude <u>Labe</u> . Ko Labe mi woni e yahude.
2	Miñan an faalaaka arde. Ko minyan an woni faalaaka arde.
3	Bubakar andaa Porto.
4	Hiɓe darnude <u>lekkol</u> ton.
5	<u>Baaba an</u> yiɗaa mafe haako.
6	<u>Ngal baafal</u> ombaaki taho.
7	Mido ñaamude <u>lacciri e kosan</u> .

Н.	Object pronouns
•	Translate the following into Pular using the appropriate object pronoun. The verb to use is given.
1	They are thrashing him. (beppingol) Hibe beppinde mo.
2	What did he tell you? (innugol)
3	Take us along to town. (naborgol)
4	May God save us. (dandugol)
5	Show me the money. (holugol)
6	He wants them to release us. (accitugol)
7	His knee is hurting him. (muusugol)
8	Don't bite me. (yakkingol)
9	Give me the rice. (okkorgol)
10	Give them their books. (jonnugol)
11	Can you cure me? (ñawndugol)
I.	Boring grammar drill, part 3
•	Put these perfective focus sentences into the imperfective, then translate the resulting sentence.
1	Ko ka saare o yahata. (HE IS GOING TO TOWN.)
	Ko honɗun wi'uɗaa?
3	Ko ka hakkunde ɓe woni.
4	Ko ndiyan tun o faala.
5	Ko takko an o joodii.
6	Ko kanko tun hebi <i>Bacc</i> on.
7	Ko honde tuma artuɗaa?
8	Ko honto yahuɗon?

#### J. It takes all kinds...

Write a sentence or two describing each of the following individuals...



1	Hadja
	Cerno Iburahima
3	Binta
	Lamin
5	Lamarana
K.	Opposites 2 Cd 2 C
•	Fill in the blanks with the opposite of the verbs used in the sentence.
1	Njaatigi an no njandi; koto makko no
2	Amadu no dolni; Ali
3	Umar no sembi; goreejo makko on
4	Hiɓe weltii; njaatigi maɓɓe
5	Ali no moyyi, kono Amadu
ı.	Field work

Ask someone about their health or about the health of a family member. Take notes;

2 Describe a relative or friend to someone else. Ask them to describe someone they

report back to class.

know. Look for new words.



## CULTURAL NOTES

## Attitudes towards the body

Some random observations:

- Picking one's nose in public is OK.
- Holding hands is not sexual; men hold hands with men, women with women, men with women, all in a friendly manner.
- Breasts are not erotic.
- Fat = prosperous, healthy, attractive.
- Skinny = poor, sick, ugly.
- Every illness is probably malaria.
- Contagion is not understood.

## Competence **7** [ SHOPPING ]

# Duytu seeɗa!

(Come down a little!)

## Soodugol bagi (Buying cloth)










## **Soodugol siyo** (Buying a bucket)



## In this chapter

#### Vocabulary

- Merchandise
- Verbs
- Nouns
- Numbers over 100
- Measures
- Phrasebook: Food, drink, & basic needs

#### Grammar

- The asserted perfective and imperfective
- Active verbs, stative verbs
- Demonstratives

#### **Cultural Notes**

- Cewɗi alaa!
- How to bargain
- When not to bargain

#### **Key Words**

- kaa maa
- marugol jogagol hebugol
- jeyugol jon





Baasal kono no tampina.

Poverty doesn't kill, but it is rather unpleasant.



## Mido faala nebban tiga

#### Merchandise

almeeti on box of matches **buusii** on candle wureere nden sheet loonde nden water jar fayande nden cooking pot cloth bagi on

leppi ɗin hand-woven cotton cloth mbasan on imported white cotton cloth (may be locally

dyed)

waksi on imported printed cloth

sudaare nden hlanket

#### Verbs

soodugol buy yeeyugol sell ndaarugol look

sattugol be difficult, expensive **duytugol** come down, reduce fanɗugol be small choose subagol marugol have, save have, hold jogagol lend ñawlagol yoɓugol pay sensugol change landagol ask haldugol negotiate

bargain

#### Nouns

termugol

yeeyoowo on soodoowo on buyer maakiti on market luumo ngon weekly market bitiki on store coggu ngun price mbuuɗi ndin money kaalisi on money cewdi ɗin change

#### **Numbers over 100**

teemedere one hundred teemedde jowi five hundred one thousand wuluure five thousand guluuji jowi guluuji ɗiɗi e temeɗɗe two thousand seven jeeɗiɗi e cappande jowi hundred and fifty

#### Measures

horde nden calabash small calabash korun kun pooti on can, jar kilo on kilogram meeter on meter liitar on liter sarivaare nden measure habbere nden bundle pile sadaare nden

## Phrasebook: Food, drink,

& basic needs

## Tamaati on ko jelu?

How much are the tomatoes?

#### Mido faala soodude tamaati.

I want to buy tomatoes.

## Ko basaale mi faala.

It's onions that I want

#### No satti.

That's expensive.

#### Fii soodugol ko jelu?

How much is it really?

#### Duytanan seeda.

Come down a bit for me.

#### On duytataa seeda?

Won't you come down a little?

### Beydu seeda.

Give me a little more.

### No moyyi.

That's good.

## Mido yiidi dun.

I like that.

#### A maraa cewdi wuluure?

Don't you have change for a thousand?

#### Maaro no woodi?

Is there rice?

#### Maaro alaa.

There is no rice

#### Maaro no woodi.

There is rice.

#### Hidon jogii saabunde?

Do you have soap?

## Mi jogaaki saabunde.

I don't have soap.

### Mido jogii saabunde.

I do have soap.

#### Hidon mari pompiteeri?

Do you have potatoes?

## Mi maraa pompiteeri.

I don't have potatoes.

## Mido mari pompiteeri.

I do have potatoes.

#### Ko honto mi heboto farin?

Where could I get flour?

#### kaa · maa

There are two ways to say "or" in Pular. kaa is used in questions; maa is used in statements.

#### Ko kosan faaladaa, kaa ko biraadan?

Do you want sour milk, or do you want fresh milk?

## maa nebban ture.

I want either peanut oil or palm



### The asserted perfective and imperfective

We have seen how to use the *focused* verb forms to emphasize various parts of a sentence. If the action itself is what is being emphasized, we use the *asserted* verb endings. These new endings are in the shaded columns in the following table:

#### ASSERTED VERB ENDINGS

	PER	F E C T I	V E		I M P E I	R F E C T	I V E	
INFINITIVE	ASSERTED (PAST)	FOCUS/ STATIVE	NEGATIVE	PROGRESSIVE	ASSERTED (FUTURE)	NEGATIVE	FOCUS	IMPERATIVE
-ugol	-ii	-i	-aa -aali	-ude	-ay	-ataa	-ata	-u -en -ee
-agol	-ike	-ii	-aaki	-aade	-oto	-otaako	-oto	-o -oɗen -oɗee
-egol	-aama	-aa	-aaka	-eede	-ete	-etaake	-ete	*

These are all *active* verb forms, as opposed to *stative*; so they always take the short pronoun (**mi**, **a**, **o**, etc.) and never the long pronoun (**mido**, **hida**, **himo**, etc.) Some examples:

O soodii bireedi.

He did buy bread.

O sooday bireedi

Mi subike oo bagi doo.

I chose that cloth there.

Mi suboto oo bagi doo.

I will choose that cloth there.

Be lootaama. They were washed.
Be lootete. They will be washed.

Let's see the negation of each of the above examples:

0 sood**aali** bireedi. *He didn't buy bread.*0 sod**ataa** bireedi. *He won't buy bread.* 

Mi suɓ**aaki** oo bagi doo. *I didn't choose that cloth there.*Mi suɓ**otaako** oo bagi doo. *I won't choose that cloth there.* 

Be loot**aaka**. *They weren't washed.*Be loot**etaake**. *They won't be washed.* 

We've already seen most of the negative endings in the perfective: The negative *past* (active) endings are the same as the negative *stative* endings (see page 35), except for **-ugol** verbs, which take **-aali** for the *past negative* and **-aa** for the *stative negative*.

 stative
 Himo andi.
 He knows

 0 andaa.
 He doesn't know.

 past (active)
 O yahaii.
 He went

 0 yahaali.
 He didn't go.

The asserted imperfective endings (ay, oto, ete) are also used with woni to form a sort of progressive:

Mi yah**ay woni** ka saare. / am going to town.

This is equivalent to

Mido yahude ka saare. / am going to town.



## marugol • jogagol heɓugol

The English verb "to have" is expressed by three different words in Pular, each with its own distinct usage.

**Marugol** means to possess, keep, save, or have stored away.

Hida mari ñiiri? Do you have rice?

Himo mari bibbe buy. He has many children.

Maranan seeda! Save me some! 1

**Jogagol** means to have on one's person or to hold.

Himo jogii labi. He has a knife (on him).

**Joganolan nden deftere.** Hold this book for me.

The most common way to negate **marugol** and **jogagol** is **alaa**.

Mi alaa kaalisi. I don't have any money.

O alaa labi.

He doesn't have a knife.

But you can also use the verb's own stative negative form:

Mi maraa kaalisi. I don't have any money.

O jogaaki labi.

He doesn't have a knife (on him).

**Hebugol** means to obtain or to get. It also means to have as in to have a child. Unlike **marugol** and **jogagol**, it is not a stative verb (see page 35).

Mi hebaali teew. I didn't get any meat. O hebii boobo gorko. She had a boy.

<sup>&</sup>lt;sup>1</sup>This uses the benefactive infix **-an-**. See page 89.



jeyugol ∙ jon

Jeyugol means "to own".

Ko min jey dee gese.

Those fields are mine.

Ko hombo jey ndee deftere?

Whose book is this?

Wata mo yettu ko o jeyaa.

One shouldn't take what doesn't belong to one.

The participle is **jon**, meaning "owner" (see participles, page 90). **Jeydo** is also heard.

**Ko honto jon oto on woni?** Where's the owner of the car?

Jon leemune, arii!

You with the oranges, come over here!

**Jon** is a common way of identifying people with specific attributes.

jon hakkil

smart person

jon goddun

wealthy person

We also have:

jon bitiki

shopkeeper

jon galle husband

nasbana

**jon suudu** wife

#### Active verbs, stative verbs

We've discussed stative verb endings, and we've just seen the active past endings. Some verbs are naturally *stative*, which means that they describe the *nature* or *current condition* of a person or thing.

Himo kaani.

He is ugly.

Miɗo weela.

/ am hungry.

These take the long (stative) pronoun and the stative verb endings (see page 35).

Other verbs are naturally active, which means that they describe an action, something that happens.

O yahii ka saare.

He went to town.

Mi jangii.

/ studied.

These take the short (active) pronoun and the asserted verb endings (see page 57).

Now, an active verb can be used statively, indicating someone/something's current condition:

Himo yahi ka saare. He is gone to town.

Mido jangi. / am educated.

And a stative verb can be used actively, indicating that something/someone became a certain way:

O kaanii.She became ugly.Mi weelaama.I've become hungry.

#### **Demonstratives**

The English words **this**, **that**, and **those** are *demonstratives*. In Pular, each noun class has its own demonstrative.

deftere **nden the** book **ndee** deftere **this** book

Here are the rules for forming the demonstrative:

- It goes before the noun, instead of after, as the article does
- If the article ends in **n** (**nden**, **kin**) drop the **n** and double the vowel (**ndee**, **kii**).
- If the article doesn't end in **n** (**ngal**, **koy**) then the demonstrative is identical (**ngal**, **koy**).

sukkar <b>on</b>	the sugar	oo sukkar	this sugar
yeeyoobe <b>ben</b>	the sellers	<b>bee</b> yeeyoobe	these sellers
leppi <b>ɗin</b>	the cloth	<b>ɗii</b> leppi	this cloth
paɗe <b>ɗen</b>	the shoes	<b>dee</b> pade	these shoes
horɗe <b>nden</b>	the calabash	ndee horde	this calabash
buudi <b>ndin</b>	the papaya	<b>ndii</b> buudi	this papaya
suudu <b>ndun</b>	the hut	<b>nduu</b> suudu	this hut
nagge <b>ngen</b>	the cow	<b>ngee</b> nagge	this cow
luumo <b>ngon</b>	the market	<b>ngoo</b> luumo	this market
coggu <b>ngun</b>	the price	<b>nguu</b> coggu	this price
gertogal <b>ngal</b>	the chicken	<b>ngal</b> gertogal	this chicken
baafal <b>ngal</b>	the door	ngal baafal	this door
linngii <b>ngii</b>	the fish	<b>ngii</b> linngii	this fish
caangol <b>ngol</b>	the river	ngol caangol	this river

The **dan** class is the only exception to this rule.

nebban **dan the** oil **dan** nebban **this** oil ndiyan **dan the** water **dan** ndiyan **this** water

A complete list of demonstrative forms is in the table on page 116.

To distinguish between two things being pointed to, use the prolocatives **doo** and **daa** (more about prolocatives on page 27).

Ko **ngal** bireediwal **doo** faaladaa, kaa ko **ngal daa**? Do you want **that** loaf of bread, or **that one**?

**Oo doo** ko Cerno innetee; **oo daa**, ko Sellu. **This one** is named Cerno; **this other one** is Sellu.




14 \_\_\_\_\_ bolle

leemuneeje

_		100	
A. =	Numbers Write out th	•••••	
•		e following numbers.	I INTORIA D + CA+1
1	123	(engrencie e	nogay e tati
2	220		
3	750		
4	1,200		
5	7,000		
6	500		
7	1,350		
8	15,000		
9	25		
10	4,300		
11	6,150		
_	<b>D.</b>		
В.		monstratives	
•			e in front of each of the following, then translate.
1	dii	dolokkeeji	THESE SHIRTS
2		mawɓe	
3		pelle	
4		ca'e	
5		pootihoy	
6		paɗe	
7		maafeeji	
8		bagiiji	
9		gertoode	
10		yimbe	
11		cuuɗi	
12		paykoy	
13		lekkolɓe	

C.	Comp	olete	the	dial	oaue

■ Fill in the blanks in the following conversation.



#### D. Ownership

- Translate the following using **jon** or **jeyugol**.
- 1 Where's the peanut vendor?
  Ko honto Jon tiga on wom?
- 2 Whose keys are these? Ko hombo jey dee saabiije?
- 3 He's a rich man.
- 4 Where's the shopkeeper?
- **5** That car is mine.
- 6 Those are Amadu's fields.
- **7** Whose chicken is this?
- 8 Saliu is a smart guy.
- **9** Who owns that cloth there?
- 10 Moodi Bubakar is my landlord.

E.	Possession
-	Translate the following using <b>marugol, heɓugol, jogagol,</b> or <b>alaa</b> .
1	She says she has no onions. Woo o jogaaki basalle.
2	I only have 500 francs on me.
3	Do you have any sons?
4	I don't have a pen on me.
5	Were you able to get water?
6	He has no brain.
7	I don't have change.
8	Where could I get tomatoes?
9	Do you have the key with you?
10	She had a girl.
_	
F.	Assert yourself
-	Rewrite the following sentences using the asserted (perfective or imperfective) forms; then translate.
1	Ko min soodata nden fayande.  Mi sooday nden fayande. (I WILL BUY THAT POT.)
2	Ko ka maakiti mi yahi. Mi yahii ka maakiti. (I WENT TO THE MARKET.)
3	Ko jango mi yeeyata mban mbeewa.
4	Ko kanɓe joodoto e ɗee julle.
5	Ko ka luumo mi soodata basalle.
6	Ko Aamadu ñawloto lan kaalisi seeɗa.
7	Ko min subii oo dolokke.
8	Ko ɓee ɗoo sensi mbuddi wuluure an.
9	Ko Aamadu yahata Labe jango.
	, , ,



### Cewɗi alaa!

There are not enough small bills to go around. No one ever has change. Even a *commerçant* in his store may well be unable to take a 5000F bill for a 1000F item. It's worse in the market, where even a 1000F or 500F bill can be hard to break.

.....

■ Write sentences based on the following model.  1 deftere
gertogal  suudu  leemuneere  labi  gorko  pootihun  buudi  maaro  mbeewa  li pade  li oto  jullere  li bireediwal  fi ñaarihoy  H. Blast from the past  Put into the past, then translate.  Kun paykun cippaaki ka leggal.
gertogal suudu leemuneere labi gorko pootihun buudi maaro mbeewa li pade li oto li jullere li bireediwal li ñaarihoy  H. Blast from the past  Put into the past, then translate.  Kun paykun cippaaki ka leggal.
4 leemuneere 5 laɓi 6 gorko 7 pootihun 8 buuɗi 9 maaro 10 mbeewa 11 paɗe 12 oto 13 jullere 14 bireediwal 15 ñaarihoy  H. Blast from the past ■ Put into the past, then translate. 1 Kun paykun cippotaako ka leggal.  Kun paykun cippaaki ka leggal. (THAT KID DIDN'T COME DOWN FROM THE TREE 2 Mi yaray ɓiraaɗan.
s labi 6 gorko 7 pootihun 8 buudi 9 maaro 10 mbeewa 11 pade 12 oto 13 jullere 14 bireediwal 15 ñaarihoy  H. Blast from the past ■ Put into the past, then translate.  1 Kun paykun cippaaki ka leggal. (THAT KID DIDN'T COME DOWN FROM THE TREE 2 Mi yaray biraaɗan.
6 gorko 7 pootihun 8 buudi 9 maaro 10 mbeewa 11 pade 12 oto 13 jullere 14 bireediwal 15 ñaarihoy  H. Blast from the past  Put into the past, then translate.  1 Kun paykun cippotaako ka leggal.  Kun paykun cippaaki ka leggal. (THAT KID DION'T COME DOWN FROM THE TREE.) 2 Mi yaray biraadan.
7 pootihun 8 buudi 9 maaro 10 mbeewa 11 pade 12 oto 13 jullere 14 bireediwal 15 ñaarihoy  H. Blast from the past ■ Put into the past, then translate.  1 Kun paykun cippaaki ka leggal. (THAT KID DIDN'T COME DOWN FROM THE TREE.) 2 Mi yaray ɓiraaɗan.
<ul> <li>buudi</li> <li>maaro</li> <li>mbeewa</li> <li>pade</li> <li>oto</li> <li>jullere</li> <li>bireediwal</li> <li>ñaarihoy</li> <li>H. Blast from the past</li> <li>Put into the past, then translate.</li> <li>Kun paykun cippaaki ka leggal.</li> <li>Kun paykun cippaaki ka leggal. (THAT KID DIDN'T COME DOWN FROM THE TREE.</li> <li>Mi yaray ɓiraaɗan.</li> </ul>
9 maaro  10 mbeewa  11 pade  12 oto  13 jullere  14 bireediwal  15 ñaarihoy  H. Blast from the past  ■ Put into the past, then translate.  1 Kun paykun cippotaako ka leggal.  Kun paykun cippaaki ka leggal. (THAT KID DIDN'T COME DOWN FROM THE TREE.)  2 Mi yaray ɓiraaɗan.
no mbeewa  pade  toto  jullere  bireediwal  naarihoy  H. Blast from the past  Put into the past, then translate.  Kun paykun cippaaki ka leggal.  Kun paykun cippaaki ka leggal. (THAT KID DIDN'T COME DOWN FROM THE TREE.)  Mi yaray ɓiraaɗan.
11 pade 12 oto 13 jullere 14 bireediwal 15 ñaarihoy  H. Blast from the past ■ Put into the past, then translate.  1 Kun paykun cippaaki ka leggal.  Kun paykun cippaaki ka leggal. (THAT KID DIDN'T COME DOWN FROM THE TREE.)  2 Mi yaray ɓiraaɗan.
12 oto 13 jullere 14 bireediwal 15 ñaarihoy  H. Blast from the past ■ Put into the past, then translate.  1 Kun paykun cippaaku ka leggal.  Kun paykun cippaaku ka leggal. (THAT KID DIDN'T COME DOWN FROM THE TREE.) 2 Mi yaray ɓiraaɗan.
<ul> <li>jullere</li> <li>bireediwal</li> <li>ñaarihoy</li> <li>H. Blast from the past</li> <li>Put into the past, then translate.</li> <li>Kun paykun cippotaako ka leggal.</li> <li>Kun paykun cippaaki ka leggal. (THAT KID DIDN'T COME DOWN FROM THE TREE.)</li> <li>Mi yaray ɓiraaɗan.</li> </ul>
<ul> <li>bireediwal</li> <li>ñaarihoy</li> <li>H. Blast from the past</li> <li>Put into the past, then translate.</li> <li>Kun paykun cippotaako ka leggal.</li> <li>Kun paykun cippaaki ka leggal. (THAT KIO DIDN'T COME DOWN FROM THE TREE.)</li> <li>Mi yaray ɓiraaɗan.</li> </ul>
H. Blast from the past  Put into the past, then translate.  Kun paykun cippotaako ka leggal.  Kun paykun cippaaki ka leggal. (THAT KID DIDN'T COME DOWN FROM THE TREE.)  Mi yaray biraadan.
<ul> <li>H. Blast from the past</li> <li>■ Put into the past, then translate.</li> <li>1 Kun paykun cippotaako ka leggal.</li> <li>Kun paykun cippaaki ka leggal. (THAT KID DIDN'T COME DOWN FROM THE TREE.)</li> <li>2 Mi yaray ɓiraaɗan.</li> </ul>
Put into the past, then translate.  1 Kun paykun cippotaako ka leggal.  Kun paykun cippaaki ka leggal. (THAT KID DIDN'T COME DOWN FROM THE TREE.)  2 Mi yaray biraadan.
Put into the past, then translate.  1 Kun paykun cippotaako ka leggal.  Kun paykun cippaaki ka leggal. (THAT KID DIDN'T COME DOWN FROM THE TREE.)  2 Mi yaray biraadan.
<ul> <li>Be yahay ka esiraaɓe maɓɓe.</li> <li>O ñawloto lan kaalisi.</li> <li>Be naɓataa ñiiri.</li> <li>Mi suɓoto jiwo.</li> </ul>
<ul> <li>I. Back to the future</li> <li>■ Put the following into the future, then translate.</li> <li>1 Mi soodii gerto.</li> <li>Mi sooday gerto. (I WILL BUY A CHICKEN.)</li> </ul>
2 On yi'ii Portoobe ka maakiti.
3 Mi yahii Mamou.
4 Mi ittii kooje ka gaar watiir.
5 Men hiwraaki be.

6	Mi piyaama ka laawol.
7	Be faamii leson on.
8	Mi heɓaali basalle.
9	Mi yoɓii guluuji sappo.
10	En haraali.
J.	Mixed demonstratives
•	Write a simple sentence with each of the following words and the appropriate demonstrative.
1	ngal gatal no njandi
2	leemuneere
3	rewbe
4	paykunpaykun
5	kosan
6	bagi
7	yeeyoowo
8	wureere
9	siyooru
10	gertogal
11	leppi
12	gatal
v	No. you didn's
_	No, you didn't
•	Negate the following sentences, then translate.
1	Mi yahay Labe jango.
	Mi yahataa Labe jango. (I WON'T GO TO LABÉ TOMORROW.)
2	Mi yahii hanki jemma.
3	O lootike ka caangol.
4	En habbaama hanki.
5	On luɓike mo laɓi kin.
6	Miɗo faalaa taamaati.
7	Mi haarii.
8	Kun paykun lootete.
9	Buubakar no waawi Angele.



#### How to bargain

- When you are quoted a starting price that is two or three times the normal price for the item, don't get angry and assume the vendor is trying to rip you off. The first price is usually high.
- Before the bargaining starts it helps if you know ① what the item is supposed to cost (ask around) and ② what it's worth to you.
- Take into account what your time and energy is worth to you. Is it really worth a half hour of arguing to get from 11,000F to 10,500F?
- Walking away is the surest way to find out if the vendor really can't come down any further.
- Don't start bargaining unless you're serious about buying the item.
- Go shopping with a Pullo and see how it's done.
- Take it easy. Keep it friendly and fun. It doesn't have to be adversarial.

10	Be waynike.
11	Mi sooday leppi ka luumo.
12	Paɗe maa no foti.
13	Be joodoto ka suudu.
14	Dee leemuneeje no weli.
15	Mi hirtoto ka makko.
16	Mi yaray ndiyan ka fulawa.
17	Ndiyan soodete ka saare.
 L.	Yes, you did
	Put the following sentences into the affirmative, then translate.
1	Mi weelaaka. Mido weelaa. (I AM HUNGRY.)
2	Mi faalaaka yahugol ka maakiti.
3	Dun moyyaa.
4	Mi ñamataa teew.
5	O ñawlaaki lan mbuddi.
6	Men yahaali.
7	Mi yiɗaa kobo-kobo.
8	Coggu maa ngun sattaa.
9	Be cippotaako ka oto.
10	Mi yeeyataa mban ngesa.
11	Mi faamaali.
12	Mi soodataa dii liyyi.
13	Mi jooɗaaki takko makko.
14	Mi waawataa defude.

M	. Alternate progressive form	
•	Rewrite the following progressive sentences using the <b>-ay woni</b> construction, then translate.	
1	Mido ñaamude. Mi ñaamay woni. (I AM EATING.)	
2	Hiɓe fijude.	
3	Mido ndaarude tun.	
4	Hiɓe yahude Kankalabe.	CULTURAL NOTES
5	Miɗo landaade maa.	When not to bargain
6	Meɗen jannude ka lekkol.	You must bargain for some
7	Himo piyeede.	things, but not for everything. You <b>don't</b> bargain for anything costing 500F or
8	Mido haylaade tun.	less • items already grouped into
9	Hiɓe yeeyude mbeewa maɓɓe mban.	ittle piles  most items in a store (mayonnaise, sardines, Coca-
10	Hiɓe cippaade ka oto.	Cola)  cooked food
11	Mido subaade bagi.	<ul> <li>Other items that have generally agreed-upon prices (rice, salt, sugar,</li> </ul>
N.	Passive sentences	powdered milk, meat, bread, etc.)
•	Rewrite the following sentences in the passive, then translate the result.	It is generally appropriate to
1	Be wujjii siyo men. Siyo men wujjaama. (OUR BUCKET WAS STOLEN.)	bargain for  tourist items and handicrafts
2	Goddo piyiimo ka saare.	<ul><li>large quantities of anything</li><li>big, expensive things (buck-</li></ul>
3	O wuppay conci ɗin.	ets, pots, other house- wares)
4	Baaba an yeeyay ngee nagge.	■ someone's services
5	Hay gooto wujjaali deftere maa.	
6	O lootay boobo makko.	
7	Polisiijo on nangii gujjo on.	
8	Mi yoogaali ndiyan ɗan taho.	

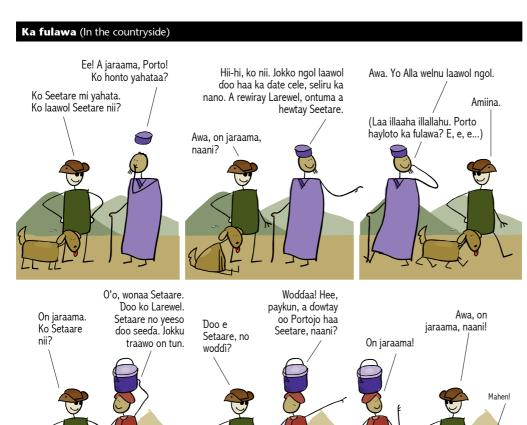
15 Mi yoɓataa wuluure.

9 Mi defataa ñiiri ndin.	
10 O taƴay bagi on.	
O. Write your own	
■ Imagine a dialogue between the volunteer and the	
_	


# Competence f 8 [ TRAVEL & DIRECTIONS ]

# Enee, Porto! A majju?

(Hey, white boy! Are you lost?)



#### **Ka saare** (In the big city)



#### In this chapter

#### Vocabulary

- Verbs
- Adverbs
- Directions
- Phrasebook: Lost and found
- Places
- Everybody talks about the weather...
- Phrasebook: Weather
- At the taxi park
- Phrasebook: Traveling

#### Grammar

- Introduction to infixes
- The incremental infix -it-
- The manner infix -ir-
- Adverbs and modal verbs
- Comparisons

#### **Cultural Notes**

- Gifts and village hospitality
- What'd you bring me?
- Bush-taxi travel

#### **Key Words**

- duudugol
- $\quad \blacksquare \quad \text{suusugol} \text{hulugol}$





jon hundukko majjataa.

If you have a mouth you can't get lost.

#### Verbs

selugol turn hewtugol arrive guide dowtugol jokkugol follow rewugol pass (by) tayitugol cut across woddugol be far be near ɓadagol turn back yiltagol lumbugol cross (river, village)

#### Adverbs

đoy slowly, carefully tinna quickly karahan with difficulty kisan immediately

#### **Directions**

left nano right ñaamo telen towards

#### Phrasebook: Lost and found

#### Ko Tensira mi faalaa yahude.

I want to go to Tensira.

#### Ko honno mi yahirta Tensira?

How do I get to Tensira?

#### Mido dabbitude laawol Tensira.

I'm looking for the road to Tensira.

No woddi? Is it far?

No woddi.

It is far.

Woddaa.

It is not far

Ko haa honto?

To what point?

Jokku ngol laawol ɗoo.

Follow this road here.

Selir ka ñaamo.

Turn right.

Selir ka nano.

Turn left.

Yahu hara a selaali.

Go without turning.

Ko honno doo innetee?

What is this place called?

Ko honto nii?

Where am 1?

Mi majjii.

I've gotten lost.

Yo Alla welnu laawol ngol.

May God make your path easy.

#### **Places**

buruure nden bush fulawa on countryside traawo on public road (from "travaux publiques")

laawol ngol road, path

datal ngal path village hodo ngon fello ngon hill, mountain caangol ngol river

jurnde nden waterfall

maayo ngon large river, ocean

jaami'u on mosque juulirde nden mosque

Most places in a city are called by their French names.

farmasii on pharmacy garwatiir on taxi park restoran on restaurant etc

#### Everybody talks about the weather...

**buubugol** be cold or wet (said of the weather)

jaangegol be cold (said of a person) be hot (said of the weather) wulugol ngulegol be hot (said of a person)

be sweaty lakkegol

nibbugol be dark (or late in the day)

naange ngen sun hendu ndun wind ndiyan ɗan rain or water jaangol ngol cold nguleendi ndin heat

#### Phrasebook: Weather

Miɗo jaanga.

I'm cold.

Hande no buubi.

It's cold today.

Mido ngulaa.

I'm hot

Hendu no waɗi.

The wind is blowing.

Naange ngen no wuli.

The sun is hot.

No nibbiti.

It's dark.

Ndiyan aray hande.

It will rain today. (LIT. water will come today)

Jaangol no ton.

It's cold there.

#### At the taxi park

For obvious reasons, most taxi-park vocabulary is borrowed from French.

paasi fare
aparanti driver's helper
bagaasi baggage
pilaasi seat

kilyan

Here are some useful verbs to know:

passengel

wayaasugolto travelyaawugolto be quickneebugolto take a long time

keldugolto be solid or in good conditionpaanugolto break down (car, etc.)

muññagol to be patient tampugol to suffer

#### Phrasebook: Traveling

#### Ko oto hombo woni e yahude Labe?

Which car is going to Labé?

Ko Labe mi yahata.

I'm going to Labé.

Mi yobay pilaasi didi.

I'll pay for two seats.

Oto on heewi?

Is the car full?

On siwaa yahude?

Will it be a while before you leave?

Ko kilyanɓe njelo manki?

How many more pasengers do you need?

En yahay kisan?

Will we leave immediately?

Mi hoolaaki ɗun.

Yeah, right.

Paasi on ko jelu?

How much is the fare?

Kun sakun yoɓetaake.

I shouldn't have to pay for that little bag.

Ko ka haakunde mi wonata.

I'll sit in the middle.

Mahen.

Let's go.



## GRAMMAR

#### Introduction to infixes

In English we have *prefixes* (particles that attach to the beginning of a word) and *suffixes* (particles that go after a word). Verbs in particular can take a variety of prefixes with predictable results: we have **tie** and **untie** (reversative); **do** and **redo** (repetitive); and so on.

In Pular, verbs can take a number of *infixes* or *verbal extensions* that fit inside the verb, between the root and the ending. Here are a few examples:

soodugol buy soodangol buy for (BENEFACTIVE) soodoygol (DISTANTIVE) go and buy yahugol qo go with yaa**d**ugol (ASSOCIATIVE) yaarugol go in a certain manner (MANNER) yahitugol go again (REPETITIVE) yahangol go for (BENEFACTIVE) andugol know andingol inform (CAUSATIVE) andangol sympathize with (BENEFACTIVE) andindirgol know each other (RECIPROCATIVE) remember

anditugol remember (REPETITIVE)
andintingol remind (REPETITIVE + CAUSATIVE)

and**inkin**agol pretend to know (SIMULATIVE)

We'll look at a few of these infixes as they come up in the following chapters. There are two reasons to learn the system of infixes: ① They are often obligatory in grammatical situations; certain ideas (I went with her, he bought it for me, I cut it with a knife) can't be expressed in any other way. ② One can sometimes figure out the meaning of a word by recognizing its infixes (weldugol = to be sweet together = to be friends; jalnugol = to cause to laugh = to be funny).



#### ɗuuɗugol

**Duudugol** is a very important verb in Pular that has no direct equivalent in English. It means to be numerous, excessive, common, or frequent.

**Fulbe no duudi Abidjan.** There are a lot of Fulbe in

Abidjan.

Date no duudi, a majjay.

There are too many paths, you'll get lost.

Yimbe duudaa rewirde ton.

People don't pass that way very often.

Himo duudi arsike.

He has a lot of luck.

Be ɗuuɗaa haala.

They don't talk much.

The trick is to get out of the habit of using **buy** (a lot, very) where **duudugol** can be used. **Fulbe buy no Abidjan** (Many Fulbe are in Abidjan) would be correct, but the above example is much more natural.



Ko yahoowo feggotoo.

You only stumble if you're going somewhere.



**CULTURAL** NOTES

#### What'd you bring me?

The concept of neldugol (see page 76) extends to bringing gifts when coming back from a trip. It is not a bad idea to pick up a few inexpensive gifts or trinkets for your friends and family while in Conakry, Dakar, the US, etc.

When you come back from somewhere, you will often be asked A neldaali lan? (Didn't you bring me anything?) Don't take this too seriously, and don't worry that you should have brought them something.

#### An kadi, a maranaali lan? And you, do you have something for me?

#### Ko weltaare mi ardi. I brought happiness.

You can also just make something up if you didn't bring anything:

#### Hii-hi, mi neldi ma pompiteeri.

I brought you potatoes.

Marugol means to save or keep; marangol is to save something for someone—i.e., food. The above responses are appropriate to the question

#### "Ko honɗun maranɗaa lan?"

#### Ko weltaare mi maranimaa.

I saved you some happiness.

etc.

Having said that, sometimes it makes more sense to simply learn a word's meaning and usage without trying to deconstruct the root and the infixes it contains. By way of analogy, you couldn't figure out the meaning of research by breaking it into re + search.

#### The incremental infix -it-

This infix can have a repetitive function:

yahugol yahitugol go again qo andugol know anditugol remember artugol arugol come return

It can also have a reversative function:

liilugol spread out to dry liltugol bring in from the sun

uddugol close udditugol open

Its function is subtler and harder to generalize in other cases; these should just be learned as they come up.

#### The manner infix -ir-

This infix is used to indicate *how* an action takes place; it often accompanies an adverb.

wadirgol doy waɗugol do slowly or carefully understand understand with difficulty faamugol faam**ir**gol karahan

It can have an instrumental function as well—that is, it can indicate the means or instrument used to perform an action.

cut with a knife tayirqol labi tayugol cut yaarugol oto go **by** car yahugol go

It can also have a locative function, in which it indicates a direction or location and fills in for the English prepositions at, from, to, or towards.

> selirgol selugol turn towards turn iwugol leave, originate iwrugol come from artugol return artirgol return from

There is an example in the text:

Ko honto ɗun woniri? Whereabouts is that?

You will notice that the weak vowels i and u are often swallowed when a verb receives an infix:

(NOT iwirugol) iwugol → iw**r**ugol selugol → selirgol (NOT selirugol)

**EXCEPTION:** When the manner infix is used with a reflexive (-agol) verb it takes the form -or- instead of -ir-; and the verb becomes active (-ugol).

Whereabouts will I sit? Ko honto mi joodortaa? O cippori doy. He got down carefully.

#### Adverbs and modal verbs

Adverbs modify verbs. There are very few true adverbs in Pular. Here are the most common ones:

Oo doo defay moyya. moyya well He cooks well. tinna Yahu tinna! Go quickly! quickly kisan 0 yalti kisan immediately He left immediately. karahan Ko karahan mi laawori. I barely escaped. with difficulty Waɗu ɗoy! Be careful! slowly, carefully ďov

A Pular speaker is more likely to use a *modal verb* than an adverb to modify a verb.

yaawugolto be quickO yaawii faamude.She understood quickly.wayrugolto be a long time sinceMi wayrii maa yi'ude.I haven't seen you for a while.duudugolto be frequent, numerousHimo duudi yahude.He goes often.

juutugol to be long Mi juutii ɗaanaade. I slept for a long time.

This structure does not come easily to speakers of European languages; but it is worth your while to get the hang of it to make your Pular sound natural.

#### Comparisons

The verb **burugol** is used to make comparisons. By itself, it means "to be better."

Taksi no **buri** kaar. A taxi is **better** than a bus.

Lagine no **buri** Senegal. Guinea is **better** than Senegal.

Sellu no **buri** Aliu. Cellou is **better** than Aliou.

These are all rather vague sentences. To be more precise, we use **burugol** as a modal verb, which makes another verb comparative.

Taksi no **buri** kaar **sattude**. *A taxi is more expensive than a bus.*Lagine no **buri** Senegal **laabeede**. *Guinea is more beautiful than Senegal.* 

Sellu no **buri** Aliu **kaanude**. *Cellou is uglier than Aliou.* 

These structures also work:

Taksi no **satti buri** kaar. A taxi is **more expensive** than a bus.

Ko taksi **buri** kaar **saatude**. A taxi is **more expensive** than a bus.

This last form is more emphatic and would be used, for example, to contradict something that had been said.

The word **burugol** is also used for superlatives:

Ko an **buri** stajeerbe ben **fow labeede**. You are the **prettiest** trainee.

(literally, "You are prettier than all the trainees.")

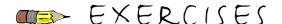
The word **fotugol** is used to express equality. In this context it always takes the habitual form.

Hibe **fota**. They're the same.

This word can also be used as a modal verb to indicate in what way two items are the same.

Fatu e Binta no **fota juutude**. Fatu is **as tall as** Binta.

Notice two differences between the usage of **fotugol** and **burugol**: **0 fotugol** always takes the habitual form (**no** fot**a**) and not the stative (**no** bur**i**); and **0** with **fotugol**, the items being compared are all in the subject (you *don't* say \*Fatu **no fota Binta juutude**).



#### A. Comparisons, Part 1

- Write a comparative sentence using **burugol** or **fotugol** with each of the following set of words, then translate.
- 1 taksi/kaar; yaawugol

Taksi no buri kaar yaawude. (A TAXI IS QUICKER THAN A BUS.)

- 2 Kankan/Kissidougou; woɗɗugol
- 3 Umar/Ali; jangugol



#### PLEASE NOTE

**Fotugol**, in the stative, means "nice" or "pretty."

**Dalaba no foti.** Dalaba is nice.



#### **Bush-taxi travel**

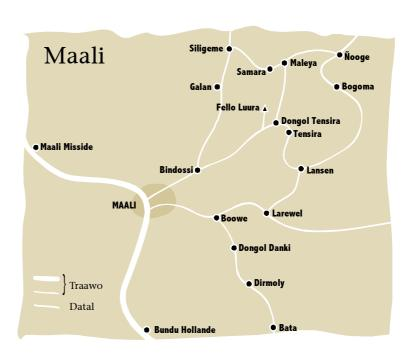
No amount of advice here could properly prepare you for the experience of traveling in Guinea. Here are a few basic pointers:

- Your options are minibuses (minibus, kaar, makbana), small cars (berliin) and station wagons (familial). The minibuses are cheaper; the taxis are faster and marginally more comfortable.
- Most taxi parks have a syndicate of drivers that controls which car leaves first. Unless you want to hire an entire car you can't choose between cars. The exception is on heavily traveled routes, such as Conakry-Labé, where there is a separate syndicate for each type of vehicle, so you have three choices.
- All vehicles leave only when full (and we do mean full).
   There are no fixed schedules.
- Most vehicles are old and poorly maintained; breakdowns are the rule, not the exception. The worst roads get the worst taxis.
- As a rule, fares are fixed. You will, however, need to bargain with the boys in the *gare voiture* who handle your bags, on the price for oversized or unusual luggage (e.g. bikes). A single reasonably-sized bag should cost nothing.

4 Mamou/Dalaba; ɓuuɓugol
5 banaana/buudi; welugol
6 Bob/John; waawugol Pular
7 moto/welo; uuyugol
8 Conakry/Dakar; wulugol
9 ataaya/kafe; haaɗugol
10 basan/leppi; fotugol
11 Pullo/Susuujo; yeeyugol
12 Alfa/Bubakar; gollugol
13 Pular/Faransee; sattugol ekitaade
14 an/miñan maa; waawugol Angele
B. Comparisons, Part 2
■ Render these sentences in Pular.
1 I am taller than you are.
who is thinner, Umar or Makan?
3 Does Michael Jackson sing better than James Brown?
4 Mike Tyson is stronger than I am.
<b>s</b> Faatu is prettier than your sister.
6 A cat is quicker than a dog.
7 This car is faster than that one.
8 He speaks English best of all my students.

<u></u>	I AXI-PAIR ESSEILIAIS	
•	Translate into Pular:	
1	Which car is going to Kundaara?	
2	I'm going to Pita.	
3	How much is the fare to Maali?	
4	Will it be a while before we leave?	
5	Is the car full yet?	KEY WORDS
6	I'll pay for three seats; let's just go.	suusugol • hulugol
 D.	Fear & loathing in the Fuuta	<b>Suusugol</b> means the opposit of "to be afraid," and so could
	Translate the following using <b>suusugol</b> or <b>hulugol</b> .	be translated "to dare" or "to be brave with regards to."
	I can't stand that road.	Himo suusi mboddi. He's not afraid of snakes.
2	They shouldn't be afraid, there are no snakes here.	It is mostly used in the negative, though:
3	That baby's afraid of white people.	O suusataa bareeru maa. He's afraid of your dog. Mi suusataa vitesse.
	He's afraid his head will be cut off.	I'm afraid of high speeds.
<b></b>	The s affaird his flead with be cut off.	<b>Mi suusataa basalle.</b> I can't stand onions.
5	Your kid's a scaredy-cat.	<b>Hulugol</b> means "to fear" or "to be afraid of."
6	I hate okra.	Wata a hulu, mi ƴakkataa ma.
7	I'm scared of your wife.	Don't be afraid, I won't bite you. Himo huli wata be piyu
8	Don't be afraid, we won't have an accident.	mo.  He is afraid they'll beat him.
9	I'm afraid he'll steal my money.	We also have  Himo suusi reedu.
		She is brave. <b>Himo huli reedu.</b> He is a coward.
Ε.	Taxi-park small talk	
•	Answer the following questions:	
1	A neebii Lagine? Mi neebaali buy.	
2	A neebay doo?	
3	Hiɗa andi Pita?	
4	A yahay Konakiri?	

5	Hiɗa waawi Pular?		
6	A gollii Amerik?		
7	A naɓortaa lan Amerik?		
8	Hiɗa mari ɓeyngu?		
•	Giving directions: Part 1  The following map shows the countryside in the areanting to go:		f Maali-Ville. Give directions in Pular for someone
	From Maali to Fello Luura	2	From Dirmoli to Siligeme



#### G. Incremental infix

■ Ask a native Pular speaker to explain the difference in nuance between the following words with and without the -it- infix.

1	0	to look for (something one doesn't have) to look for (something one had and lost)
2	wallugol wallitagol	to help

з dondegol to be thirsty

	ɗonɗitugol		
4	lannugol lannitagol	to finish	
5	miijagol miijitagol	to think	
6	tayʻugol tayʻitugol	to cut	
7	beydugol beyditugol	to increase	
8	wonugol wontugol	to be	
Н.	Fun with p		
•		sentence for each person, then its negative.	
1	mi M	Tido waawi Pular.	Mi wawataa Pular.
2	a		
3	men		
4	бе		
5	en		
6	on		
7	o		
•	Again.		
1	o H	imo faala yahude.	0 faalaaka yahude.
2	a		· · · · · · · · · · · · · · · · · · ·
3	mi		
4	men		
5	бе		
6	en		
7	on		
I.	Translation	drill: ɗuuɗugol	
•	Translate the fo	ollowing using <b>ɗuuɗugol</b> .	
1		o many people at the well. Aundi ka woynan	
2	You have a l	· ·	
3	You don't go	o to school very often.	
4	He's not ver	$y \ bright. \ (hint:  extbf{hakkil} = intelligence)$	
5	There are a l	ot of white people in Conakry.	



# Gifts and village hospitality

Gifts are an important part of hospitality—on both ends: the guest may bring gifts with them to present on arrival (neldugol; the gift is neldaare nden), and the host may offer the departing visitor a gift to take home with them (fandugol; the gift is fandare nden)

Mi neldii on bireedi e sukkar.

I brought you bread and sugar.

Be fandii lan gertogal.

They gave me a chicken (to take home).

If you are going from a town to a village, take items that aren't readily available in the **fulawa**: bread, tea, sugar, kola nuts, candy. Sardines and other canned things are well received; so is cash. In return you may be given peanuts, fonio, rice, or even a chicken or a goat if they really like you.

**Teddingol** is literally "to make heavy" and means to take seriously, to respect, or to honor. **Teddungal ngal** is the corresponding noun, meaning "respect" or "honor".

A useful phrase to indicate that a gift is made in the spirit of friendship and respect, and not as a payment or commercial transaction, is

**Ko teddungal mo'on.**Out of respect to you.

You can always give thanks by saying **on jaraama buy**; there are more effusive ways as well.

Albarka.

God bless. (used to thank s/o for food or gifts)

Mi weltike buy.

I'm very pleased.

Ko min weltike. It is I who is pleased.

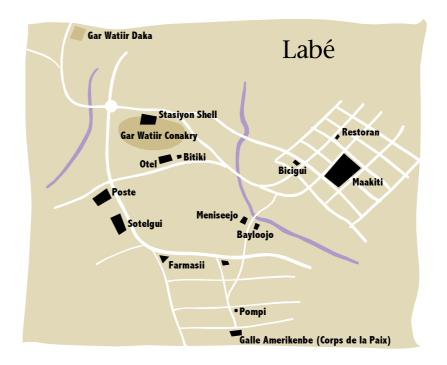
Mido jarni on. I thank you.

Min kadi, mido jarni on. I also thank you.

#### J. Giving directions: Part 2

■ The following map shows some of the highlights of the city of Labe. Give directions in Pular for someone wanting to go:

Bicigui office	-



#### K. Using instruments

■ Rewrite the following sentences using the manner infix -ir- and adding the instrument given in parentheses; then translate.

- 1 Mi tayii bireedi on. (1261) Mi tayiri bireedi on kii labi. (1 CUT THE BREAD WITH THIS KNIFE.)
- 2 Mi yahay Labe. (otowal)
- 3 Mi sooday mafeeji. (mbuudi)
- 4 O hooti. (velo)

L.	Review of imperatives
•	Contradict the following phrases, then translate.
1	Wata a jokku ngol laawol.
	Jokku ngol laawol. (FOLLOW THIS ROAD.)
2	Yahu ka maakiti.
3	Yo be aru.
4	Yahen ka makko jango.
5	Wata on cippo ka oto.
6	Jonnu mo kaalisi on.
7	Wata ɓe okkor mo ndiyan.
8	Naboree lan Labe.
9	Wata en hawju.
10	Fowto.
м	Another way to give instructions
_	Another way to give instructions  Imperatives can be implied using the future tense. Follow the example given.
•	
1 A	Dowtu oo Portojo haa ka saare.  Aowtay oo Portojo haa ka saare. (You will Accompany this porto into town).
2	Artir e oto an on.
3	Addu mbuudi makko jango.
4	Joodo takko jiwo an on.
5	Lootu suudu ndun fow.



Wayno waynito ko dabbere fannda.

Two many goodbyes mean you're waiting for a gift.

# Competence **9** [ DAILY ACTIVITIES ]

# Hunde kala e saa'i mun.

(Everything in its own time.)

#### Susan ko janoowo (Susan is a teacher)



Susan ko jannoowo. Himo hoɗi Maamu. Bimbi kala, himo fina law,



o lootoo,



o itta kooye,



o salmina kawtal makko, si o fokkita golle.



Ka lekkol ton, si o hewtii, himo yewtida e goreeße makko ɗon ɗoo e golle ɗen fuɗɗaade.



Si golle lannii, kenen himo soyya ka lekkol ton si o hoota ka suudu.

An, a wawataa siwude attaya, ɗey!



Kiikide kala si o hootii ka suudu himo yara attaya si o hirtike.



Jemma woo, himo waaloo law.

#### In this chapter

#### Vocabulary

- Verbs
- Phrasebook: Time
- Days of the week
- Prayer times
- Nouns
- Time words

#### Grammar

- The simple imperfective
- Saying "when"
- Putting things into sequence
- The distantive infix -oy-
- The associative infix -id-

#### **Cultural Notes**

- Clock time
- Synchronize your watches



Findinaa piyaa, bonnuno si

If you're woken up with a beating, you must have done something before sleeping.



CULTURAL **NOTES** 

#### **Clock time**

Clock time is always given in French.

Ko leer hombo nii? Ko huit heures trente.

However the prayer times (subaka, fanaa, alansara, futuroo, geeye) are more often used to refer to time when precision is not necessary.



#### Verbs

leetugol he late ñallugol be late in the day; do something all day be dark; be late nibbugol at night be in a hurry hawjugol

finugol wake up immagol get up salmingol greet fokkitugol start off hebulagol get ready talk, converse yewtugol go home hootugol waalagol lie down brush teeth gosagol jentagol listen finish lannugol fuɗɗagol start

hoɗugol live (somewhere)

#### Phrasebook: Time

Ko leer hombo nii?

What time is it?

Ko saa'i hombo nii?

What time is it?

Ko waqtu hombo arataa?

What time will you come?

Ko e subaka mi arata.

I will come at dawn.

Mi artay e nder balde nayi.

I'll come back within four days.

A hebulike?

Are you ready?

#### Days of the week

Alat Sunday Tenen Monday Talata Tuesday Alarba Wednesday Alkamisa Thursday Juma Friday Asewe Saturday

#### Prayer times

subaka sunrise early afternoon fanaa late afternoon alansara futuroo sunset geeye nighttime

#### **Nouns**

SINGULAR PLURAL waqtuuji ɗin waqtu on prayer time saa'i on saa'iiji ɗin time ñalaande nden balde den day yontere nden jonte den week lewru ndun lebbi ɗin month hitaande nden dubbi ɗin year

#### Time words

doo e...

hande today jango tomorrow faddi-jango day after tomorrow hanki yesterday hecci-hanki day before yesterday

ontuma then; at that time woo each; every kala each; every ado before between now and...

si if, when, before when (habitual; future) tuma nde when (future) fewndo when (past) wonde wonde sometimes saa'i goo sometimes sometimes tuma goo soono woo sometimes kenen often

si tawii... if it turns out that... ko adii kon... first of all...

si ɗun fey∕ji... after that happens... kisan immediately don e don immediately jooni jooni very soon



#### The simple imperfective

The simple imperfective verb form (-a, -oo, -ee) plays a number of roles. We will see the three most common ones now.

#### SIMPLE IMPERFECTIVE VERB ENDINGS

	P E R	F E C T	E C T I V E I M P E R F E C T I V			C T I V	Е		
INFINITIVE	ASSERTED (PAST)	FOCUS/ STATIVE	NEGATIVE	PROGRESSIVE	SIMPLE	ASSERTED (FUTURE)	NEGATIVE	FOCUS	IMPERATIVE
-ugol	-ii	-I	-aa -aali	-ude	-a	-ay	-ataa	-ata	-u -en -ee
-agol	-ike	-ii	-aaki	-aade	-00	-oto	-otaako	-oto	-o -oɗen -oɗee
-egol	-aama	-aa	-aaka	-eede	-ee	-ete	-etaake	-ete	*

• First of all, it is used to express *habitual* actions. In this role it takes the long (stative) subject pronoun (**mido**, **hida**, etc).

**Himo** janga Pular ñande woo ñande. *He studies Pular every day.* **Hibe** yaha Labe lewru kala. *They go to Labe every month.* 

Note that the asserted imperfective ("future") verb form (-ay, -oto, -ete; see page 57) can also be used to express habitual actions. In this case short pronouns are used (mi, a, etc).

**0** jang**ay** Pular ñande woo ñande.He studies Pular every day.**Be** yah**ay** Labe lewru kala.They go to Labe every month.

The simple imperfective broadly corresponds to the simple present in English:

Himo naana Pular.He understands Pular.Mido hiwro mawbe maa.I greet your parents.

**2** Second, the simple imperfective is used in a *sequence* of linked actions.

O yahay, o soodoya maafeeji, o arta, o defa.

She will go and buy vegetables and come back and cook.

This is an interesting structure: notice that the first verb is asserted (-ay), and the rest are simple (-a). Anytime you have two or more verbs in sequence, you will see this pattern. The same applies for sequences of actions in the imperative.

Addu, **mi** ndaar**a**. Bring it so I can look at it.

Okkoran ndiyan **mi** yar**a**. Give me water to drink.

**1** Third, the simple imperfective functions as a sort of subjunctive. We translate into French here since English lacks a proper subjunctive.

Habbo haa **mi** loot**oo**. *Attends jusqu'à ce que je me lave.* 

(Wait until I bathe.)

0 jabataa **mi** naat**a**. // n'accepte pas que j'entre.

(He won't let me come in.)

Bee **mi** yah**a** kisan. // faut que j'aille tout de suite.

(I must go immediately.)

In other cases the subjunctive in French would be translated by the desiderative (**yo** + imperative; see page 37).

Himo faalaa **yo a** yah**u**. // veut que tu ailles. (He wants you to go.)



CULTURAL NOTES

## Synchronize your watches

Punctuality is not a particularly important concept in African society. Nevertheless you will find people in the remotest villages who set their watches obsessively with the short-wave radio, and who are fascinated with comparing the time on their watch with the time on other people's watches.

#### Saying "when"

The word "when" is not simple to render in Pular. There is a different set of words for talking about past (perfective) events ("When I arrived...") and future or habitual (imperfective) events ("When I get home..."). We will look at the imperfective forms now; the perfective forms can wait until the next chapter.

The word si means both "when" and "if":

Si mi hewtoyii, mi ñamay. When I get there, I'll eat.

The word **tuma** also means "when" in the future. It takes the focused perfective verb form.

**Tuma** hewtuɗaa, yahu ka makko. **When** you get there, go to his place.

The word **nde** can be used in the same way:

**Nde** o arti mi piyay mo. **When** he comes back I'll beat him.

The construction **tuma** ... **woo** means "whenever":

Tuma faaladaa yaade woo, mi nabete. Whenever you want to go, I'll take you.

#### **Putting things into sequence**

In Pular, a series of statements in the simple imperfective are assumed to take place in sequence (see above).

Himo fina law, o lootoo, o itta kooye, o She gets up early, (then) she bathes, (then) she eats break-salmina kawtal. She gets up early, (then) she greets her neighbors.

There are several ways to emphasize that one event takes place before another. First, we have the word **si** again:

Mi ñaamay **si** mi hoota. *I'll eat before going home.* 

The word **ado** means "before" as well. It goes with the short progressive verb form (short pronoun + progressive).

Naamen **ado** o arde. Let's eat **before** he gets here.

Mi yahay Maamun **ado** Tabaski. I'll go to Mamou **between now and** Tabaski.

The construction  $\mathbf{doo}$   $\mathbf{e}$  ... is used in the same way.

Naamen **doo e** o arde. Let's eat **before** he gets here.

Mi yahay Maamun **doo e** Tabaski. *I'll go to Mamou between now and Tabaski.* 

#### The distantive infix -oy-

The distantive infix is different from the other infixes in several respects:

- It doesn't affect the basic meaning of the verb.
- $\ensuremath{\mathbf{0}}$  It doesn't change the number or type of arguments the verb takes.
- 3 It can apply, in theory, to any verb.

The **-oy-** infix indicates that the action requires prior physical movement; it can translate the English construction "to go and …" do something.

O sood**oy**i maafeeji. *She went and bought vegetables.*Mi jann**oy**ay Conakry. *I'll go to Conakry to teach.* 

#### The associative infix -id-

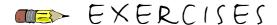
This infix fills in for the words "with" or "together."

yewtugol	discuss	yewt <b>id</b> ugol	discuss together
wonugol	be	won <b>d</b> ugol	be with; be together
haalugol	talk	hal <b>d</b> ugol	talk together; negotiate
yi'ugol	see	yi <b>id</b> ugol	see each other; meet
yahugol	go	yaa <b>d</b> ugol	go together
hoɗugol	live	hod <b>d</b> ugol	live together

You will notice that the infix often affects the form of the root verb.

**EXCEPTION:** As with the **-ir**- infix (page 70), the **-id**- infix takes a different form, **-od**-, when applied to a reflexive (**-agol**) verb; the verb then becomes active (**-ugol**).

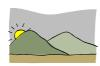
hirtagol eat dinner hirt**od**ugol eat dinner together



#### A. Name that prayertime.

■ Write the prayertime associated with each picture.











futuroo

#### B. Pular → English translation

- Give English equivalents for the following sentences.
- 1 En yahay nde Alansara on juulaa.

We'll go as soon as the mid-afternoon prayers are done.

- 2 O yi'ay mo tuma o yahi ton.
- 3 Habbo haa mi arta.
- 4 Muñño haa jango si yahɗen.
- 5 Mi jangay si mi waaloo.
- 6 Nde o yahi ton woo, o reway ka makko.
- 7 En artay doo e Futuroo yonude.
- 8 Ñaamen doo si naatoyen.
- Si beyngu an arii, mi ñaamay.

10	Mi artay doo	e Jombente.
11	O yahay ka le	kkol ñande woo.
12	Tuma faalaɗa	a
13	O aray, o piya	a be, o hoota.
14	Hiɓe yaha An	neriik hitaande kala.
15	Accu mi yi'a	mo.
16	Naɓu ɓe biree	edi ñaande woo ñaande.
C.	They call it s	stormy Monday
	Write a sentence	e telling what you do on each day of the week.
1	Sunday	Alat mido yaha ka luumo.
2	Monday	
3	Tuesday	
4	Wednesday	
5	Thursday	
6	Friday	
7	Saturday	
D.	but Tuesda	ay's just as bad.
		vith the appropriate day of the week.
1	Hande ko Ala	
		so juma .
		·
		· · · · · · · · · · · · · · · · · · ·
2	Hanki ko Jum	
		·································
		·································
	Faddi-jango k	
3	Jango ko Tala	
		·
		·
	Faɗɗi-jango k	

■ Illustrate Kajatu's daily activities.					
<b>Kajatu ko jom suudu</b> (Kajatu i	s a housewife)				
Kajatu ko jom suudu. Himo hoɗi Telimele. Bimbi kala, himo fina law,	o julla Subaka,	o ƴooga ka woyndu,			
o rumilmono n divron ittindi	a dafa Siini aar@@ani ai a	Va maabiti tan hima			
o wulnana ndiyan ittirdi	o defa ñiiri soyyaari si o	Ka maakiti ton, himo			
kooy'e ɓeyngure makko,	dawa maakiti.	yeeya maafeeji, o yewtida e goreeɓe makko ɗon.			
kooye beyngure makko,  F. English → Pular transla					
F. English → Pular transla		e goreeɓe makko ɗon.			
<ul> <li>F. English → Pular transla</li> <li>Render these into Pular as best</li> <li>She'll come around dusk</li> </ul>	<b>tion</b> you can, using the words and structur  and cook.	e goreeɓe makko ɗon.			
F. English → Pular transla  Render these into Pular as best	<b>tion</b> you can, using the words and structur  and cook.	e goreeɓe makko ɗon.			
<ul> <li>F. English → Pular transla</li> <li>Render these into Pular as best</li> <li>She'll come around dusk</li> <li>○ aray telen Futur</li> </ul>	tion you can, using the words and structur and cook. or, or defa.	e goreeɓe makko ɗon.			
<ul> <li>F. English → Pular transla</li> <li>Render these into Pular as best</li> <li>She'll come around dusk</li> <li>○ aray telen Futur</li> <li>He understands Susu.</li> </ul>	tion you can, using the words and structur and cook. or, or defa. me.	e goreeɓe makko ɗon.			
F. English → Pular transla  Render these into Pular as best  She'll come around dusk  aray telen Futur  He understands Susu.  Say hello to your wife for	tion you can, using the words and structur and cook. or, or defa. me.	e goreeɓe makko ɗon.			
F. English → Pular transla  Render these into Pular as best  She'll come around dusk  aray telen Futur  He understands Susu.  Say hello to your wife for  He won't permit me to go	tion you can, using the words and structur and cook. or, or defa.  me. o to Labe.	e goreeɓe makko ɗon.			
F. English → Pular transla  Render these into Pular as best  She'll come around dusk  aray telen Futur  He understands Susu.  Say hello to your wife for  He won't permit me to go  He runs every afternoon.  Let's wait until Bubakar go  Let me pass.	you can, using the words and structure and cook.  or, or defa.  me.  o to Labe.	e goreeɓe makko ɗon.			
F. English → Pular transla  Render these into Pular as best  She'll come around dusk  aray telen Futur  He understands Susu.  Say hello to your wife for  He won't permit me to go  He runs every afternoon.  Let's wait until Bubakar go  Let me pass.	you can, using the words and structure and cook. To, or defa.  The open control of the control o	e goreeɓe makko ɗon.			

E. Your turn to draw the funny pictures

10	Let me talk.
11	Let's finish before going home.
12	He wants you to eat.
13	Wait until I've finished eating.
14	I'll go to sleep as soon as he leaves.
15	Whenever he comes, he asks for something.
16	Whenever you want to go to Labe, let me know.
G.	. Togetherness
•	Rewrite the following sentences using a plural pronoun and the associative infix -id-; then translate.
1	Mi yahii Pita. Men yaadii Pita. (WE WENT TOGETHER TO PITA.)
2	O jangii ka <i>lycée</i> .
3	Miɗo golla ka labutaani.
4	Ko min ari Maamu.
5	Ko kanko hoɗi ka takko lekkol.
Н.	. Translation drill
<b>■</b> alc	Translate the following sentences into Pular using the words <b>accugol</b> (to allow) or <b>jabugol</b> (to accept) ong with the simple imperfective.
1	Let me in! Accu mi naata!.
2	She won't let him go.
3	Let him eat.
4	They didn't let them cross the border.
5	He won't let them sit down.
6	He will let us sleep at his place.

### Text 1 [ CEREMONIES ]

# Dennaboo, dewgal, faatunde.

(Naming ceremonies, weddings, and funerals.)

#### Dennaboo

Ko yontere ka debbo on jibini, dennaboo on waɗetee. Gila o jibini, o yaltataa. Debbo on no ɗon haa ñande boobo on fembaa. Nden yontere fow, boobo on ko "sanfa" innetee. Musidal ngal e toolodal ngal fow hollitete ko ñalaande honde woni dennaboo on.

Jooni non, ko hande <u>yonti</u>. Hanki kiikiiɗe, rewɓe <u>kawtal</u> ngal fow <u>mooɓondiri</u> fii <u>hebulanagol</u> dennaboo on. <u>Cobbal</u> unaa, <u>ñi'e</u> defaa.

Jooni saa'i on <u>fewndike</u>. <u>Futuube</u> ben e musibbe ben fow hewti. Almaami juulirde nden ari.

Ko baalii maa mbeewa hirsetee fii innugol boobo on. <u>Feññinoowo</u> on immoo, salmina, <u>hunoo</u>: "Ko hewtini en doo ko innugol boobo. Awa boobo on innaama Salimatu. Ko yaaye makko o innitiraa."

Si boobo on innaama, ñi'e den <u>sendee</u> ñaamee, <u>goro</u> on e cobbal ngal senndee.

Aroobe dennaboo ben adda <u>gude</u> maa kaalisi maa saabunde. Dun doo fow ko fii yumma boobo on e ben boobo on.

Si fow lannii, futuuɓe gorko on yaha ka musiɓɓe debbo on naɓugol innde boobo on. Be adda teewu e kaalisi e goro, ɓe teddinira ɓe innde nden.

#### In this chapter

#### Vocabulary

- Phrasebook: Naming ceremonies
- Phrasebook: Weddings
- Phrasebook: Funerals
- Phrasebook: Holidays

#### Grammar

- The benefactive infix -an-
- The causative infix -in-
- Participles
- The true adjectives
- Subordination

#### **Cultural Notes**

• Gifts at ceremonies

#### **Key Words**

- goddo goo
- gooto

jibingol give birth
gila from the time
fembugol shave
sanfa unnamed baby
toolodal community
hollitugol inform
yontugol complete a week
kawtal neighborhood
moobondirgol gather together
hebulagol get ready
cobbal treat made of rice

and honey

ñiiri (*pl.* **ñi'e**) *cooked grain* 

fewndagol *be present* 

futuube relatives on one side feññinoowo announcer

hunagol explain one's reason for coming

innitirgol name after

sendugol *divide up* 

goro kola nuts

wudere (pl. gude) sheet of cloth

teddingol respect, honor

#### Dewgal

yamugol ask for a woman's hand toragol beg boggol (pl. boggi) rope si neebi seeda... after a while... humpitagol find out about dewgal marriage habbugol tie tiggugol marry haddugol tie skirt daneejo white (on class) raneere white (nden class) dadorgol belt jomba (sing. jombaajo) bride fawugol put on top of

jiwo *virgin* hersingol *embarass, shame* kaŋŋe *gold* 

fellugol loowande fire off a shot

dambugal *entrance*bambugol *carry on back* 

dowtugol guide

haaju affair nokku (pl. nokkeeli) place furee corpse jasugol dig qaburu grave berde cemetery juulugol pray

surrugol bury

Ko adii kon ko fii <u>yamal</u>. Fii yamal, ko musibbe gorko on torotoo musibbe debbo on. Si be jabii goro e <u>boggi</u> e landan nabee. <u>Si neebii seeda</u>, be <u>humpitoo</u> fii makko. Ontuma <u>dewgal</u> ngal habbee hakkunde mabbe.

Si tawi <u>tiggugol</u> ngol hewtii, futuuɓe ɓen addora wudere haddeteende e dolokke <u>daneejo</u> e tigaare <u>raneere</u> e <u>dadorgol</u>. Fow aray ka suudu yaye maa ka suudu yumma <u>jombaajo</u> on.

Be loota <u>jomba</u> on, ɓe ɓorna mo, ɓe <u>fawa</u> tigaare nden ka hoore makko. Tuma jombaajo on addaa haa ka <u>dambugal</u>, musiɓɓe gorko on yetta jombaajo on, <u>bamba</u> mo.

Tuma jombaajo on yaltinaa, ɓe <u>ɗowta</u> mo ka galle gorko makko on. Si ɓe hewtii ton, ɓe fija, ɓe ñaama.

Si jombajo on naatii ka suudu moodi makko, ɓe <u>fella loowande</u>. Bimbi, si ko o <u>jiwo</u>, futuuɓe ɓen ama ɓe weltoo. Ɓe inna, "O hersinaali mawɓe ɓen."

Be addida jombaajo on e conci e <u>kanne</u> e kaalisi e miranji e piiji buy. Si ɗun feyyi, ɓe ɗowtita mo ka galle moodi makko.

#### Faatunde

Si mayde waɗii e galle, ko ko yimɓe ɓen wullata kon noddata kawtal ngal. Si mayde waɗi wanaa haaju ɓeynguure nden tun, ko <u>haaju</u> hoddiiɓe ɓen e saare nden fow. Yimɓe ɓen iwray <u>nokkeeli</u> ɗin fow. Si yimɓe ɓen arii, ko mawɓe ɓen lootata <u>furee</u> on. Si ko debbo maayi ko rewɓe ɓen lootata. Ko worɓe ɓen <u>jasata qaburu</u> on ka <u>berɗe</u>. Si qaburu on gaynama jaseede, furee on <u>juule</u> ɗoo yo o surre.



#### **Phrasebook: Naming ceremonies**

#### Yo Alla wurnu boobo on barkina.1

May the baby live long and be blessed.

#### Yo Alla waɗumo mawɗo.

May (s)he grow to be old.

#### Yo Alla waɗumo nafoowo.

May (s)he be useful.

#### Yo Alla fewnumo.

May (s)he be upright.

#### Kori a hettike e jam?

Did you deliver without difficulty?

#### Kori a tampaali fota?

I hope you didn't suffer much?

#### Kori boobo on no e jam?

I hope the baby is well?

#### Kori neene boobo on no e jam?

I hope the mother is well?

#### **Phrasebook: Weddings**

#### Yo Alla tawu ko jom balde torii jom balde.

May God make us witness for years to come.

#### Yo Alla joddinirbe jiidi e jawdi.

response is always Amina (so be it).

May God provide children and wealth.

#### Men torike on muññagol.

**Phrasebook: Funerals** 

We beg you to hold up.

#### Kori on muññike?

Are you holding up?

#### No yurmi!

It's sad!

#### Yo Alla hinno mo yaafoo.

May God forgive her/him.

#### Yo Alla okku mo aljanna.

May (s)he be accepted into heaven.

#### Yo on ɓooyu mo sakkanaade.

May you live long to offer sacrifices for her/him.

#### Yo Alla dandu en wano mun.

May God protect us from such a thing.

#### Phrasebook: Holidays

#### Kori on juuli e jam? Kori juulaama e jam?

Did you pray in peace?

#### Alla tawnii en hikka, yo Alla tawnu en ko arata.

God saw us through to this year, may he see us through to the

<sup>1</sup> Blessings (du'aa) all begin with Yo Alla... The appropriate



# GRAMMAR

#### The benefactive infix -an-

This infix often takes the place of the word "for" in English.

Mi yoɓay mo. I will pay him. I will pay for him. Mi yoɓanay mo. Mi yahay ton. I'll go there.

Mi yah**an**ay mo ton. I'll go for him there. (I'll go get him).

Mido gollude. I am working. Mido gollande mo. I am working for him.

The object is usually, but not always, human.

Aranu deftere maa. Come get your book.

It is often used with verbs of communication.

haalugol haalangol goddo talk to someone windugol write windanagol goddo write to someone



Cadi didi nagodotaako.

You can't catch two rabbits at once.



#### Gifts at ceremonies

You should bring a gift to naming ceremonies, weddings, funerals, etc. Cash is usually your best bet: it's easy to carry, it's always welcome, and you don't have to worry about unintended symbolism. A thousand francs or two is usually appropriate.

#### PARTICIPLE FORMS

	PERFECT	IMPERFECTIVE
-ugol	-uɗo	-oowo -ayɗo
-agol	-iiɗo	-otoodo
-egol	-aaɗo	-eteedo

These forms are for the **on** class.

#### The causative infix -in-

This infix is very widely used. It turns an idle, intransitive verb into a causative one.

andugol to know andingol to inform someone (to cause someone to know) wulugol to be hot wulnugol to heat something (to cause something to be hot) hubbugol to be on fire hubbingol to light something on fire waalagol to lie down wallingol to lay something down hersugol to be ashamed hersingol to shame or embarrass someone yobugol to pay yobingol to charge someone money

It is often used figuratively.

feeñugol to appear feññingol to announce
teddugol to be happy teddingol to accord respect
feewugol to be straight fewnugol to bring up correctly

It is not always easy to recognize the causative infix, as it often messes with the verb root:

to fear hulugol hulbingol to frighten to study to teach jangugol jan**n**ugol heewugol to be full hebbingol to fill to burn (oneself) to burn something sumugol sunnugol

In can also create a stative verb from an active one.

jalugol *to laugh* Himo jal**n**i. *He is funny.* aanugol *to worry* No aan**in**i. *It's worrying.* 

#### **Participles**

A participle is a noun or adjective made by tacking a noun class ending onto a verb form. Consider the word **juutudo**, "one who is tall" (from **juutugol**, "to be tall"). As an adjective, it can modify a noun:

Ko o debbo juutudo. She is a tall woman.

Or it can stand alone as a noun:

Ko o juutudo. She is a tall (person).

The form of the participle depends on the type of the verb (-ugol, -agol, -egol).

sembudo fat from sembugol, to be fat
weltiido happy from weltagol, to be happy
arsikaado lucky from arsikegol, to be lucky

It also depends on the *aspect* of the verb: perfective (past actions) or imperfective (ongoing, habitual, or future actions).

gertogal hirs**aa**ngal a chicken that **was** slaughtered
gertogal hirs**etee**ngal a chicken that **will be** slaughtered

The **no** particle (preterite marker) can also be in there (see page 98).

gertogal hirsetenoongal a chicken that was going to be slaughtered

And the class marker, or course, depends on the noun in question:

sukaajo kaanu**do**faybe kaanu**be**paɗe kaanu**de**dolokaaji kaanu**di**gertogal kaanu**ngal**bareeru kaanu**ndu**paykun kaanu**kun** *ugly youngster ugly children ugly shirts ugly shirts ugly chicken ugly dog ugly kid* 

The words for many occupations are participles:

jangugolto readjangoowostudent (one who reads)yeeyugolto sellyeeyoowoshopkeeper (one who sells)ño'ugolto sewño'oowotailor (one who sews)

#### The true adjectives

Most adjectives in Pular are participles of a verb (**juutudo**, etc.) as we have just seen. There are a handful of adjectives, however, that do not come from any verb; rather, the associated verb—if there is one—seems to be derived from the adjective. Some common ones are listed to the right.

Unlike participles, which are regular and predictable in form, adjectives vary unpredictably from class to class: not only does the ending change, but the initial consonant as well. Let's look at the adjective **gooto** ("one").

golloowo **gooto**bareeru **wooturu**gertogal **gootal**danki **wooti**one worker
one dog
one chicken
one bed

And here's the adjective **keso** ("new").

jannoowo **keso**deftere **heyre**karambol **kesol**new book

new pen

No problem, right? This is what they mean when

they say "Le Pular est très riche." Maybe after you've spent ten years or so in the Fuuta you'll have them all figured out. If you're interested there's en exhaustive table, with all forms for several common adjectives, on page 117.

# Subordination

As we've just seen, a participle in Pular can stand in for a whole subordinate clause in English.

bareeru humaandu ndun

the dog that was tied up

In a more complex clause, the participle and the article (e.g. **humaandu** ... **ndun**) can bracket additional information.

bareeru humaandu **gaa** ndun the dog that was tied up **here** 

bareeru humaandu **gaa hanki** ndun the dog that was tied up **here yesterday** 

There is no such thing as a negative participle. We use a pronoun and the article (**ndu** ... **ndun**) to bracket the clause.

bareeru **ndu** humaaka **ndun** the dog that wasn't tied up

For nouns in the **on** class, the form is **mo** ... **on**.

debbo **mo** yahaali **on** the woman who didn't go

For some classes the pronoun and the article bracketing the phrase are identical (see page 58).

gertogal **ngal** hirsaaka **ngal** the chicken that wasn't slaughtered

ndiyan **dan** hibbaali **dan** the water that didn't spill

The same structure is used when the clause has its own subject (notice that in this case the verb is in focus form).

bareeru **ndu** Yaya humi **ndun** the dog that Yaya tied up

gerto **ngal** be hirsata jango **ngal** the chicken that they will slaughter tomorrow



one

someone

SOME COMMON ADJECTIVES

MEANING

good

big

short

RELATED

VERB

moyyugol

njandugol

rabbidugol

ADJECTIVE

(on class)

moýýo

njano

dabbo

gooto

gođđo



Fenaande ñappay kono đuwataa.

A lie builds a roof that gives no shade.

If the clause refers to something that is not specified, we don't know its class so we use **ko** ... **kon** as brackets.

Ko o soodi kon moyyaa.

What he bought is no good.

.....

If the clause refers to a place or a time, we use **ka** ... **don** or **ka** ... **ton**.

**Ka** o yahi **ton** no woddi. Where he went to is far away.

Mi andaa saa'i **ka** o hewti **don**. I don't know the time he arrived.

The end bracket (or definite article) is left off if the sentence is indefinite.

Bareeru **humaandu** nagataa waandu. A tied-up dog catches no monkeys.

Wata a ñaamu teew **ngu** defaaka. Don't eat meat that hasn't been cooked

Wata gerto yaw **ko** hocata. A chicken shouldn't sneer at what it gathers.

Mi andaa **ka** be woni. *I don't know where they are.*Neebii **ka** mi fini. *It's been a while since I woke up.* 



#### gooto

The word **gooto** means "one." It is an *adjective*.

## Himo mari debbo gooto

He only has one wife.

#### Mi yahaali ton hay nde wootere.

I haven't gone there even <u>one</u> time.

It also means "the same."

#### Ko be neene gooto.

They have the same mother.

#### Ko e galle goote be hodi.

They live in the <u>same</u> compound.

#### Ko gootun.

It's the same thing.

# EXERCISES

#### A. Matching, part 1

■ Next to each of the following expressions, write **F** for **faatunde** (funeral), **D** for **dennaboo** (naming ceremony), or **P** for **peera** (wedding), according to the ceremony to which it is appropriate.

1	Yo Alla hinno mo yaafoo.	F
2	Kori boobo on no e jam?	
3	Kori neene boobo on no e jam?	
4	Yo Alla joɗɗinirɓe jiidi e jawdi.	
5	Kori a tampaali fota?	
6	Yo Alla okku mo aljanna.	
7	Kori on muññike?	
8	Yo on ɓooyu mo sakkanaade.	
9	Men torike on muññagol.	
10	Yo Alla tawu ko jom balɗe torii jom balɗe.	
11	Yo Alla waɗumo nafoowo.	
12	No yurmi!	
13	Yo Alla dandu en wano mun.	
14	Yo Alla wurnu boobo on barkina.	
15	Kori a hettike e jam?	

B. Participles and adjectives		
■ Write the following in Pular.		
1 happy man gorko weltudo		
2 fat woman		
з ugly dog		
4 tall Portos		
s solid car		
6 good driver		KEY
7 black dog		WORDS
8 new teacher		goddo · goo
• big candle		goddo · goo
10 short woman		The word <b>goddo</b> shouldn't be
11 white kitten		confused with <b>gooto</b> . It is a <i>noun</i> meaning "someone" or
12 little jar		"something."
13 hungry girl		Goddo arii, lutti maa.
14 old clothes		Someone came by while you were gone.
15 skinny child		Wobbe susataa mafe
C. Matching, part 2		<b>haako.</b> <u>Some people</u> can't stand leaf sauce.
■ Match the Pular phrase with its English equival	lent.	The form <b>goddo e</b> means
1 coonci wonnɗi ka siyon ɗin	a the children who were going to town	"out of" or "some of."
2 cuudi ñappiraadi hudo din	<b>b</b> the child who was beaten at school	Bee goddo e men yaha. One of us should go.
3 debbo arnoodo gaa on	<ul> <li>the clothes in the bucket</li> </ul>	Wobbe e mabbe no kaani
4 galle dariiɗe ka tumbo saare ɗe	<b>d</b> the cow to be slaughtered tomorrow	kas. Some of them are extremely
s laawol yahangol Labe ngol	e the goat tied up outside	ugly.
6 mbeewa humaamba ka yaasi n	${f h}$ the house built in the middle of town	Mi hirsay wonnge e dii
7 nagge hirseteenge jango ngen	g the huts with thatch roofs	<b>na'i.</b> I'll slaughter <u>one of those</u>
8 ndiyan wonnɗan ka woyndu d	fan h the kid who stole my money	cows.
9 ñiiri wonnɗi ka nder fayande c	fin i the people who are going to Dalaba	The corresponding adjective is
10 payane wadorde naseele den	j the pots filled with medecine	<b>goo</b> , which could be translate as "some." It does not vary
11 paykoy yahaynookoy ka saare	koy <b>k</b> the rice in the pot	from class to class.
12 paykun piyaakun ka lekkol kur	a I the road to Labe	Portoobe goo no kaani.
13 suka wujjuɗo kaalisi an on	<b>m</b> the water in the well	Some white people are ugly.
14 yimbe yahaybe Dalaba ben	n the women who had come here	Bareeji goo yakataa be'i. Some dogs don't eat goats.
D. Translation drill, part 1		It can also mean "another" or "a different"
■ Now follow the same pattern to translate the		<b>0 yahi nookun goo.</b> He went somewhere (else).
1 the dog that bit me	bareeru ýakkunoondu lan ndun	Lekkoljo goo ari.
<b>2</b> the teacher who will come next year		A different student came.
3 the trail to Somba		Mi yahay ñande goo. I'll go another day.
4 the children playing under the tree		, " go anomer day.
5 the oil in the bottle		
6 the sauce in the kitchen		
7 the men sitting outside		

E. Matting, p		
	phrase with its English equivalent.	
1 boggo	l ngol mi humirno mbeewa mban ngol	a the kid I kicked out of class
2 debbo	mo araali hanki on	ь the book I gave you
3 debbo	mo mi jaɓɓoytoono Conakry on	c the story I heard on the radio
4 defter	e nde hoolunoɗammi nden	d the student that didn't get up
<b>s</b> defter	e nde mi jonnuma nden	e the water you washed the house with
6 donto	nal ngal hirsaaka ngal	f The woman I was to meet in Conakry
<b>7</b> goreel	be an ɓe mi wonduno ka lycée ɓen	g the book you showed me
<b>8</b> jiwo r	no jonnunoomi deftere on	h the cow you brought us
<b>9</b> kaalis	i mo mi ñawlunoma on	i the friends I went to lycée with
<b>10</b> kaydi	ndi jonnuɗammi ndin	j the stick I beat the dog with
11 labark	i ki mi fembortono kin	k the girl I gave the book to
12 lekkol	jo mo immaaki on	I the money I lent you
<b>13</b> nagge	nge addannodon men ngen	m the monkey that didn't die
14 ndiya	n ɗan lootirɗa suuɗu ndun ɗan	n the paper you gave me
<b>15</b> payku	n kun mi yaltini ka klaas kun	• the razor I used to shave with
16 sawru	ndu mi piiruno bareeru ndun ndun	p the rooster that wasn't slaughtered
17 taalol	ngol mi heɗino ka radio ngol	q the rope I had tied the goat up with
18 waand	lu ndu mayaali ndun	r the woman that didn't come yesterday
1 deftere	deftere nde mi jonnuma nden aertoaal naal mi jonnuma naa	L
2 gertogal	gertogal ngal mi jonnuma nga	l
з dolokke		
4 kaalisi		
<b>s</b> barehun		
6 mangoore		
7 lekki		
8 neɓɓan		
9 karambol		
<b>10</b> tiga		
■ Again.		
1 leemuneere	leemuneere nde okkudammi na	len
2 laɓi	labi ki okkuđammi kin	
з jiwo		
4 ñaariiru		
5 ñiiri		
6 bagi		
7 paɗe		
8 basalle		
<b>9</b> nagge		

G. My one	and only	
	e correct form of <b>goot</b>	("one" or "the same") for each noun and then write a possible English
meaning.		
1 bareeru		
2 ndiyan	gootan	THE SAME WATER
3 coggu		
4 ñande		
s woofon	ıde	
6 gertoga	1	
7 faybe		
8 sariya		
<b>9</b> paykun	ı	
10 golle		
11 bireediv	wal	
12 deftere		
13 neene		
14 lekkol		
15 jiwo		
16 nebban		
17 yontere	2	
18 labi		
19 nagge		
20 rewbe		
21 barehoy	у	
22 caangol	1	
23 ñariiru		
24 fello		
25 beyngu		
<b>26</b> Cuurun	·	
27 jullere		
28 feetudo	)	
29 suudu		
30 naange		
3		
<ul><li>jullere</li><li>feetudo</li><li>suudu</li></ul>	)	
Transla	ation drill, part 2	
Translate	the following into Pular	г.
They do	on't speak the same	language.
The san	ne dogs killed both	of these goats.
I caugh	t one rooster.	
There's	not a single stream	between Maali and Larewel.

They come from the same village.

6	I only have one mouth.
7	We drink the same water as you.
8	They slept in the same bed.
9	We dreamt the same dream last night.
10	We all live in the same house.

## Text **2** [ FABLE ]

# Fii nafa jeyeede.

(The advantages of being owned.)

This is an example of a **taalol**—a fable or tall tale, often involving animals, and often concluding with a moral. The moral of this story is that being someone's property is not such a bad thing. One wonders if the Fulbe nobility told this story to their **maccube** (slaves) to lift their spirits.

Abdalla Diallo has compiled nineteen taali, which make an excellent study tool (see page iv). This story was taken from Sitta Nde Dawi Wowti Jannde, a literacy manual in Pular (Labe: Mission Protestante, 1992).

o <u>sari</u> e nagge <u>yeddondirnoo</u> fii jeyeede e <u>angal</u> jeyeede ko honɗun ɓuri. Ko wonnoo sabu ɗun, ko sari arnoo tawi ka nge saanaa ɗon huɗo ɗuɗaa, kadi haako ko nge addananoo kon lannii.

Sari jali nge, inni: "Enee ngeya, ko honɗun bonnuɗaa?" Nagge ngen inni: "Mi bonnaa hay fus. Ko jeydo lan on saanimmi doo." Kisan sari inii: "Min goy mi jeyaaka. Ko ka faalaami yaarude woo yaaraymi. Ko ko faalaami waɗude woo waɗaymi." Nagge ngen hayli hoore, inni: "En fotti goy. Kono jooni yahu tun. Min non, mido sikki sitta jeyeede edii angal jeyeede, kono a faamoyay ontuma."

Woni seeda tun, jon nagge ngen ari, borti nge. Nge yaari ka sari yaarunoo ton. Laatii nge yahi seeda tun, nge tawi sari no walii ka leydi no fitoo. Kisan nagge ngen inni: "Ee kori jam?" Sari wulli, inni: "Ko goddo fellimmi." Tawi kure buy naatii e mayre: godde ka ɓaawo, godde ka koyngal baawowal. Nagge ngen inni: "Si hiɗa jeyanoo, goddo suusataano fellude ma." No nagge ngen gaynirnoo wowlude dun, nge banti gite, nge haynii faliido finkaari no ara. Nge faami kisan ko on felli sari. Nge seytini buy, kono tawi alaa ko nge waawi. Nge artoyi kiikiide, tawi nge beydii faamugol nafa jeyeede.

#### In this chapter

#### Grammar

- Talking about the past
- Class pronouns
- The aliative pronoun
- The narrative verb form

#### **Key Words**

sikkugol

sari rabbit yeddondirgol to argue angal lack, absence saanugol to tie up an animal to graze bonnugol to do wrong haylugol hoore to shake one's head sitta... edii...

better to ... than to ...

**bortugol** *untie* 

laatagol happen fitagol thrash about

Kori jam? What's wrong?

fellugol shoot

kural (pl. kure) bullet

bantugol raise

haynagol see from a distance

falagol carry on sholder finkaari *rifle* 

nafa benefit, advantage



#### Talking about the past

We have seen that verb forms in Pular are not as unambiguous about time as they are in English. Now we will look at two ways to situate an action firmly in the past.

• The simplest way to do this is to place the function word hari before the verb form. This is particularly useful with stative, locative, and progressive sentences:

Mido weltii. I am happy. (stative) Hari mido weltii. I was happy.

Hibe gaa. They're here. (locative) Hari hibe gaa. They were here.

Mido jangude. I am studying. (progressive) Hari mido jangude. I was studying.

Hari can be used with other verbs forms to indicate that the action takes place prior to a subsequent event, or has been superseded by a later event, or has no connection to the present.

Hari o araali He hadn't come (yet). Hari himo ara ñande woo. He used to come every day. Hari ko kanko yahata. It was he that was to go. It was he that would have gone.

Hari mi andaa ɗun. I didn't know that.

The word tawi (see page 104) is similar in use to hari:

Hari o alaa ton. He wasn't there.

Tawi o alaa ton. (As it turns out) he wasn't there. (We found that) he wasn't there.

The difference is subtle: with tawi, an observer is implied, whereas with hari a simple statement of fact is being made.

**②** Another way to move events into the past is to use the *preterite* verb forms with the **-no-** marker. Most verb forms we have can be marked for past this way; we'll look at a few constructions that require this marker. For the rest, it is easier to use hari.

#### PRETERITE VERB ENDINGS

	PERFECTIVE			I M P E R F E C T I V E	
INFINITIVE	STATIVE/ FOCUS/NARRATIVE	ASSERTED	NEGATIVE	SIMPLE/ ASSERTED/FOCUS	NEGATIVE
-ugol	-uno	-iino	-aano	-ayno	-ataano
-agol	-ino	-inoke	-anooki	-otono	-otanooko
-egol	-ano	-anooma	-anooka	-eteno	-etanooke

The **-no**- marker is often used with time words:

Hande mi yahuno ka saare. I've gone to town today.

Mi yahaano Conakry hikka. I haven't gone to Conakry this year.

Questions involving recently completed actions use it:

Where had she gone? Ko honto o yahunoo?

(The implication is that she is back.)

The no marker is also necessary to talk about things that could have happened, but didn't—along with their consequences. (There is also an example of this in the text.)

Si mi araano, mi yi'ataano ma. If I hadn't come, I wouldn't have seen you. Si o yahiino, o soodayno bireedi. If he had gone, he would have bought bread.



#### sikkugol

Sikkugol means "to think" or "to believe."

Mi sikki ko o biddo Cerno.

I think he's Cerno's son.

Mi sikkaa si himo ton. I doubt if he's there.

A sikkay ko o Pullo.

You'd think he was a Pullo.

Mido sikkude mi yahay.

I'm thinking I'll go.

When used in the stative, it implies doubt or suspicion.

Woo o wallay men, kono miɗo sikki.

He says he'll help us, but I'm not sure.

To emphasize that a belief is no longer held, the past mark-

ers hari or -no- can be used. Hari mi sikki ko samakala. I thought it was a joke.

Mi sikkuno ko samakala. I thought it was a joke.

It can also be used to ask a question politely.

Mi sikki hibe ɗanni? Perhaps he is sleeping?



#### Class pronouns

We have learned to use the class appropriate articles (bareeru **ndun**) and demonstratives (**nduu** bareeru). Every pronoun form we have seen for people (possessive, independent, etc.) also has a set of forms appropriate to each class. This means that there are an awful lot of different pronoun forms out there (see the table on page 116). Don't let this worry you, though; if you can master all the forms for one frequently-used noun class—say, for **ndun** or **ngal**—the rest will come more naturally.

The following examples are all in the **ndun** class and could refer, for instance, to a dog (**bareeru**).

	ON CLASS	NDUN CLASS	EXAMPLE (NDUN CLASS)			
ACTIVE SUBJECT PRONOUN	0	ndu	<b>Ndu</b> ƴakki lan.	It bit me.		
OBJECT PRONOUN	mo	ndu	Ontuma mi dampii <b>ndu</b> .	So I kicked it.		
STATIVE SUBJECT PRONOUN	himo	hindu	Hindu seytini.	It is angry.		
INTERROGATIVE	hombo	hondu	Ko bareeru <b>hondu</b> ?	Which dog is it?		
INDEPENDENT	kanko	kayru	Ko kayru.	lt's that one.		
POSSESSIVE	makko	mayru	Ko hombo woni jon <b>mayru</b> ?	Who is it's owner?		

#### The aliative pronoun

The aliative pronoun (from the Latin *alius*, "other") is used when two items are being discussed, and one has already been referred to, to refer to the second one. It roughly means "the other one."

Aliu no gaa kono **oya** araali taho.

Aliou is here but **the other guy** hasn't come yet.

Mi nangii ngal gertogal doo, kono **ngala** laawike.

I caught this chicken, but **the other one** got away.

Ko **dama** ndiyan ɓuri laabude. **That other** water is cleaner.

In the plural, it refers to a group of items.

Ko honto **koya** ñaarihoy woni? Where are **the other** kittens?

It can be used when someone or something's name doesn't come to mind.

Ko honto **oya** woni? Where's **what's-his-face**?

Mi yejjitii **duma** an ka taxi. / left my whatchamacallit in the taxi.

**Duma**, the aliative pronoun in the **dun** class, is an interesting case; it can stand in for any noun. It is so useful that it has taken on a life of its own: it has its own plural (**dumaaji**) and diminutives (**dumahun**, **dumahoy**). It has also produced a verb, **dumanagol**, which can stand in for any verb that doesn't come to mind. The question **duma dumanike?** can be maddeningly vague, or it can be absolutely unambiguous, depending on the situation.

#### The narrative verb form

The narrative uses the same verb endings (-i, -ii, -aa) we learned for the stative (where they take a long pronoun, as in himo sembi) and for the focus (where they go with ko and a short pronoun, as in ko ka saare o yahi). The narrative takes the short pronoun.

Nge yahi seeda nii... (The cow) went a little ways...

Lifted out of the context of the story, the same sentence would be in the asserted.

Nge yah**ii** seeda nii. (*The cow) went a little ways.* 

For **-ugol** verbs, the difference between the narrative (nge yahi) and the asserted (nge yahii) is not very noticeable; it is clearer for **-agol** verbs (nge haynii instead of nge haynike) and **-egol** verbs (nge faalaa instead of nge faalaama).

The narrative and the asserted perfective are both used to describe past events; the narrative, as the name suggests, is used in telling a story or recounting a sequence of events.



Α.	i tnink i čan
•	Write the following sentences in Pular, using the verb <b>sikkugol</b> (to think).
1	I think he'll come tomorrow. Mi sikki ko jango o arata.
2	Do you think I'm an idiot?
3	I doubt if they'll go.
4	Please forgive me, I thought you were French.
5	He thinks he's smart.
6	You'd think he was born here.
7	I thought she wasn't married.
8	Perhaps you're working?
9	He says he'll pay me tomorrow, but I doubt it.
10	You'd think he was at his own house.

### B. The other one

			its meaning
1	nduya	bareeru	Nduya bareeru ýakkii lan. (THE OTHER DOG BIT ME.)
2		teew	
3		fayande	
4		baafal	
5		jiwɓe	
6		maakiti	
7		lemuneere	
8		otowal	
9		ngesa	
10		koyngal	
11		debbo	
12		cofun	
13		ndiyan	
14		saabiwal	
15		golloobe	
16		juulirde	
17		paykoy	
18		karamoko	
19		galle	
20		taalol	
•	Class pron Replace the usessive).		with the appropriate class pronoun (subject/object, stative, independent, or
pos			
1		areeru maa ha	ande.
1	Mi yi'aali b	pareeru maa ha ali ndu haa	
	Mi yi'aali b Mi yi'aa Ko nduu ba	ali ndu han areeru yaaki la	nde. an.
2	Mi yi'aali b Mi yi'aa Ko nduu ba	ali ndu han areeru yaaki la u yakki lan	nde. an.
2	Mi yi'aali b Mi yi'aa Ko nduu ba Ko kayri	ali ndu han areeru yaaki la u yakki lan aa no kaani.	nde. an.
2 	Mi yi'aali b Mi yi'aa Ko nduu ba Ko kayru Bareeru ma Hindu k Jom bareer	ali ndu han areeru yaaki la u yakki lan aa no kaani. aani. u piyii ndu.	nde.  an.  .
2 	Mi yi'aali b Mi yi'aa Ko nduu ba Ko kayru Bareeru ma Hindu k Jom bareer	ali ndu han areeru yaaki la u gakki lan aa no kaani. aani.	nde.  an.  .
3	Mi yi'aali b Mi yi'aa Ko nduu ba Ko kayn Bareeru ma Hindu k Jom bareer Jom may	ali ndu han areeru yaaki la u yakki lan aa no kaani. aani. u piyii ndu.	nde. an du.
3 4	Mi yi'aali b Mi yi'aa Ko nduu ba Ko kayri Bareeru ma Hindii k Jom bareer Jom may Ngal datal	ali ndu han areeru yaaki la u yakki lan aa no kaani. aani. u piyii ndu. aru piyii n	nde. an du.
3 4 5 6	Mi yi'aali b Mi yi'aa Ko nduu ba Ko kayru Bareeru ma Hindu k Jom bareer Jom may Ngal datal Beyngu ma	ali ndu han areeru yaaki la u yakki lan aani. aani. u piyii ndu. uru piyii na yahataa Silige	nde.  an.  du.  me.
3 4 5 6 7	Mi yi'aali b Mi yi'aali b Ko nduu b Ko kayn Bareeru ma Hindu k Jom bareer Jom may Ngal datal Beyngu ma	ali ndu han areeru yaaki la u yakki lan aani. u piyii ndu. uru piyii ndu. yahataa Silige ua no seytini.	nde. an. du. me.

■ Write the correct aliative pronoun (**oya**, etc.) before each word. If you're really into it, give a simple Pular

■ ser	Remove the following sentence to the past using entences	ither <b>hari</b> or the <b>-no-</b> marker. Give the English for both
1	Miɗo yahude ka fulawa.	I AM GOING TO THE COUNTRY.
	Hari mido yahude ka fulawa.	I WAS GOING TO THE COUNTRY.
2	O sikkaa si o yahay.	HE'S NOT SURE HE'LL GO.
	0 sikkaano si o yahay.	HE'S WASN'T SURE HE WOULD GO.
3	Himo ɗuuɗi arsike.	
4	Mi wawataa Pular.	
5	Mi sikki ko a Faranseejo.	
6	Duma ɗumanike?	
7	Ko honto yahuɗaa?	
8	Hiɓe mari jawle buy.	
9	O alaa ton.	
10	Ko min jogii saabiwal ngal.	
11	Mido lootoo ñande woo ñande.	
12	O sooday sukkar.	

D. Passive sentences

## Text 3 [ USEFUL ADVICE ]

# Ko beyngure kala haani andude fii laabal.

(What every family should know about hygiene.)

This text is from the Pular version of *Savoir pour Sauver*, a basic health manual that has been translated into several local languages. *Andugol fii Dandugol* (trans. Aliou Diallo and Abdourahmane Diallo. Conakry: Service National d'Alphabetisation, 1995)

Soodorgol ndiyan e saabunde waray mikoroobuuji gasaydi maraade e bandu ndun. Ko ɗun <u>haɗata</u> ɗi wonde e ñaametee e naatugol majji ka hunduko. Beyngure kala no haani jogaade ndiyan laabuɗan e saabunde fii no fow lootira juuɗe e mun.

No <u>hitti</u> fota ka juude den soodoree ndiyan e saabunde, nde <u>ootigi</u> iwtiri ka hurgo maa ado o ñaamude e kadi nde ootigi gayniri <u>labbingol</u> paykun maa boobo <u>resiido</u>. No hitti kadi ka ootigi loota juude mun si o meemii ñaameteeji di defaaka.

Feere burnde moyyande, danda beyngure fii hebugol mikoroobuuji din, ko <u>hawkoygol</u> resaaji din ka haani ton. Yimbe ben no waawi <u>bennude</u> koy kulloy si koy hewtii ka ndiyan, ka ñaametee, ka juude, e ka defetee don.

Beyngure nden no haani <u>loowugol</u> ndiyan yareteeɗan ɗan e ndere miran laaɓuɗo ombotoodo.

Hay si ndiyan ɗan no laaɓi, <u>e kene</u> hiɗan ara wondude e mikoroobuuji. Ndiyan ɓurɗan laaɓude ɗan ko ndiyan iwɗan e pompi. Si hawrii ko ka <u>canɗi</u> maa ka <u>ɓoyli</u> ɗan iwi, <u>ko hasii kon</u> haray hiɗan wondi e mokoroobu.

Ko <u>fatingol</u> ndiyan ɗan warata mikoroobuuji ɗin. Ko yo ɗan fatine, ɗan <u>buttinee</u>, woni ko e caangol, maa e woyndu, maa e pompi ɗan yooga.

Ñaameteeji di defaaka din, kenen haray no wondi e mikoroobuuji. Haray bee di lootee maa di defee.

Ko e nder ñaameteeji wuldi, mikoroobuuji din burata <u>layude</u>. <u>Ko dun wadi si</u> no haani ka ñaameteeji din, no di defiraa, di ñaamee kisan. Si hawrii ñaameteeji din marete, nde hidi ñaamee, ko yo di wulnitee.

### In this chapter

#### Grammar

- The short question form
- Haray and Hara

#### **Key Words**

- tawugol
- bee maa
- haanugol fotugol

soodagol wash hands
hadugol prevent
hittugol be important
ootigi one, someone
labbingol clean up
resagol defecate (high respect)
hawkugol discard, throw away
bennugol swallow
loowugol pour
e kene sometimes
caangol (pl. candi) stream
woyndu (pl. boyli) well

woyndu (pl. boyli) well ko hasii kon usually fatingol bring to a boil buttingol allow to cóöl layugol spread

ko ɗun waɗi si... that is why...



#### The short question form

A subordinate clause (see page 91) can stand alone as a question.

Mi andaa ka o yahi. / don't know where she went. (CLAUSE)

Ka o yahi? / Where'd she go? (QUESTION)

This is perhaps a more brusque way of asking a question; in this case **Ko honto o yahi?** is possibly a more polite way.

Ko faalada? What do you want?
Ko hadunoda arde?¹ Why didn't you come?

(literally, What prevented you from coming?)

Ka yahunoɗa? Where'd you go?

## KEY WORDS

#### tawugol

**Tawugol** means "to find," in connection with a person or a situation.

Mi tawete ka saare.

I'll meet you in town.

O tawii hay gooto alaa ka

He discovered no one was

**Tawi** and **hari** are nearly interchangeable, as are **taway** and **haray**.

Tawi o alaa ton.

He wasn't there.

Taway be yahii. (You'll find) they've left.

**Tawi** implies an observer, whereas **hari** just states a fact. **Tawi** is often used in narratives.

#### **Haray and Hara**

As we have seen (page 98), **hari** can be used to situate a clause firmly in the past. A related word, **haray**, is used to make predictions, although it doesn't mark the future as unambiguously as **hari** marks the past. Perhaps it is best translated as "probably."

Haray mi artaali. I probably won't have returned

Haray himo ton.He is probably there.Haray himo jangude.He is probably studying.

**Harayno** is used to mark things that could have happened, but didn't.

Si a yahaano, harayno moyyaa. If you hadn't gone, it would have been bad.

**Hara** can indicate two things happening at once:

O yahi hara himo andi be alaa ton. She went knowing they weren't there.

Or, if the following clause is negative, it can indicate something happening *without* something else taking place.

Addu ndiyan, hara a hibbaali ɗan. Bring the water without spilling it.

It can also be used to say "but" or "however" in the place of **kono**.

Mi yahay hara wonaa hande. I'll go, but not today.

## EXERCISES

Α.	Don'	t q	jet s	hort	with	n me

- Rewrite the following questions using the short question form. Translate the question if you want.
- 1 Ko honto yahataa?

Ka yahataa? (WHERE ARE YOU GOING?)

- Ko honto Usmani woni?
- з Ko honɗun wi'unoɗa?

Text 3 [ USEFUL ADVICE ]

<sup>&</sup>lt;sup>1</sup> In rapid speech, you will hear **Ko hannoɗa arde?** 

4	Ko honɗun w	onu	ɗa e ñaamu	ıde?				
5	Ko fii honɗur	a h	alanaali lan	n?				
6	Ko honto iwr	uɗaa	?					
В.	Review: Stra	nge	plurals					
	The following we			Match each				
Eng	glish meaning to t	he lef	ft of the singu	llar word.				
pet	0 ,		taali	cuudi	hoɓɓe	bolle	budde	wuyɓe
ca'e	,		kaaki	be'i	yibbe	kaafaaje	beynguuli	gese
pell			lebbi	laawi	ɗate	lambe	koɗooli	canɗi
cof	oy noppi							
	STORY		taalol	ta	ali			
		2	beyngu					
		3	caangol					
		4	cofun					
		5	ɗatal					
		6	fayande					
		7	fello					
		8	fetere					
		9	galle					
		10	giɗo					
		11	gujjo					
			haako					
		13	hoɗo					
		14	kaafa					
			ngesa					

.....

22 nowru

\_\_\_\_\_ **23** Saare

24 suudu

\_\_\_\_\_ **25** wuddere

26 yontere



#### ɓee ∙ maa haanugol · fotugol

In English, we have a number of ways to say something is obligatory or desirable: "I must," "I have to," "I need to," "I should," "I ought to," etc.

In Pular there are also several choices. The following are ordered from strongest to weakest obligation.

Bee and maa are interchangeable, and express strong obligation.

Bee mi yaha. I must go.

Maa mi lootoo.

I must wash.

Notice that the verb is in the simple imperfective (-a, -oo, -ee; see page 81).

**Haanugol** means to be normal or appropriate.

Mido haani yaade. I should go.

Woo a haanaa tiggude njaatigi maa.

They say you shouldn't marry your girlfriend.

Hiɗa haanunoo daraade.

You should have stopped.

Fotugol means "nice" or "pretty," and also "appropriate."

Mido foti yaade. I ought to go.

Hiɗa footuno daraade. You ought to have stopped.

Faalegol, "to want," can also mean "to need."

Mi faalaama yaade. I need to go.

The imperative can be turned on oneself as well.

Yo mi yahu. I should go.

C.	Obligations
•	Translate the following into Pular.
1	I have to go home.
	Bee mi hoota.
2	You shouldn't have said that.
3	They say we should plant corn now.
4	You should have talked to me.
5	I need to eat.
6	He should have gone to Conakry.
7	You ought to pay him back.
8	A man shouldn't beat his wife.
D.	Translation drill
•	Use <b>haray</b> and <b>hara</b> to translate the following.
1	It's probably the wind.
2	When ou get back I'll be gone.
3	I went to Labe without passing by Yamberen.
4	If you hadn't gone, he would have been angry.
5	He went by without greeting me.
6	You probably can't.
7	He's probably at school.
8	He bought it without talking to me.
9	He went to Fougou carrying a bundle on his head.
10	You left without saying goodbye.

## Text 4 [ ORAL HISTORY ]

# Almaami sakkitoro on.

(The last Almaami.)

The Fulbe have a strong tradition of oral history. Accounts of the history of the Fuuta Jallon theocracy are remarkably consistent over time and from one end of the Fuuta to the other.

This text, taken from Alhajji Malaado Baame Kuree's oral history of the Fuuta Jallon, recounts how Buubakar Biro, the last Almaami, came to power. The reigning Almaami had just died; the chiefs of the nine provinces favored Buubakar Biro's half-brother, Mammadu Paate, who was weaker and would have likely let them do as they pleased. Buubakar Biro bullied the elders into crowning him anyway, he then defeated Mammadu Paate's armies in Timbo, the capital, and hunted down his own brother and killed him.

His victory was short-lived, though; the provincial chiefs conspired with the French against him, defeating him at Poredaka in 1896. Of course, they found before long that they had given away the kingdom to a far less accommodating power.

Almaami Donol Feelaa <u>faatii</u> e 1889. <u>Lontagol</u> be satti fota ka <u>Soriyaa</u>. Tawi ko <u>gedalbe</u> Almaami Umaru ben lontotoo. Moodi Mammadu Paate e Abdullaahi Dookire <u>mo</u> mabbe, hawri ko yumma gooto. Buubakar Biro ko mo neene <u>feere</u>. Tawi yumma ondon ko <u>taaraajo</u> inneteedo Jaarii'u.

No Fuuta <u>surrirnoo</u> Almaami Doŋol Feelaa, <u>lamɓe diiwe</u> ɗen e mawɓe <u>Timbo</u> ɓen <u>tumbindiri</u> geɗalɓe Almaami Umaru ɓen. Be inni yo ɓe fottu, ɓe suɓoo goɗdo e maɓɓe ko lontoo. Be andintini ɓe non wonde Moodi Mammadu Paate ko kañun woni mawɗo on. <u>Bayti</u> tawi kamɓe, ko Moodi Mammadu Paate burani ɓe, ɓayti si ko on laamii, ko ko ɓe faalaa ko ɗun ɓe <u>huuwata</u> e nder Fuuta.

Buubakar Biro andini ɓe le wonde kanko ɗoo, himo faalaa <u>laamu</u> ngun. Be inni yo o accan koto makko, kanko o wona miññiraawo Almaami on. O jaabii wonde kanko o accantaa hay gooto laamu, kanko e koto makko hiɓe fota e laamu ngun, ko <u>sahindindo</u> e oo laamoto.

Tawi non, Fuuta fow no andi Buubakar Biro. Himo <u>woowi</u> yaadude e baaba en makko ka jihaadi. Himo <u>nandi</u> e <u>ngayuuri</u> ka <u>tagudi</u>; si o waɗiino <u>hito</u>, a innay kanji <u>unsii</u>.



Geegere, si no sa'ideede, wata di latindir.

Crickets shouldn't kick at each other while they're being sautéed together.

faatagol pass away (high respect)

lontagol succeed, replace

Soriyaa house of Sori (with the Alfayaa, one of the two houses sharing power in the Fuuta)

gedal child, heir

A mo B A son of B

feere different, separate
taaraajo slave wife; concubine
surrugol bury

lando (*pl.* lambe) *chief* diiwal (*pl.* diwe) *province* 

**Timbo** capital city of the Fuuta **tumbindirgol** gather together

bayti *since* huuwuqol *do* 

laamu kingship, government sahindingol assassinate

woowugol have the habit of nandugol resemble

ngayuuri *lion* 

tagudi *build* hito *noise* 

-

unsagol growl

suudugol hide

taarugol crown with the royal turban

janfa *treachery* konu *army* 

Fugumbaa holy city of the Fuuta, where the Almaami was crowned

fodde ko o hulbini... he was so afraid that...

jabbagol receive

seenagol come (high respect)

yiltagol go back

luttugol remain

sakkagol ambush

tartugol go around misiide center of town

hare battle

foolugol win

**ley jimbe** *under the eaves of a hut* 

fellugol shoot

soppitugol cut to pieces

fesugol weep

Lambe diiwe ɗen e mawbe Timbo ɓen haldi yo <u>suuɗu</u> Moodi Mammadu Paate, ɓe naba mo Fugumbaa, ɓe <u>taaranoya</u> mo. Woɓɓe andinoyi Buubakar Biro <u>janfa</u> kan. O mooɓi <u>konu</u> makko ngun, o jokkiti ɓe. Be fottoyi e Alfaa Ibrahima, lando <u>Fugumbaa</u>, hakkunde Buriya e Pooredaka. Buubakar Biro landii Alfaa Ibrahima, ko honto ɓe yahata. <u>Fodde ko o hulɓinii</u>, lando Fugumbaa on inni ko <u>jaɓɓagol</u> mo ɓe <u>seenotoo</u>. O innaa yo ɓe <u>yiltodu</u> kisan, ɓe taaranoya mo. Be waɗi ɗun le, ɓe yiltodi. Bimbi law Buubakar Biro taranaa Fugumbaa.

<u>Luttitidunoobe</u> e Maamadu Paate taarani on kadi. Be inni mo Alfaa Mammadu Paate. Ko e on saa'i tun Fuuta hebi Almaamiibe tato: dido ka Soriyaa, gooto ka Alfaayaa.

Alfaa Mammadu Paate arti tinna Timbo. Kanko e konu makko be sakkitoyii Almaami Buubakar Biro ka naatugol Timbo. Almaami Buubakar tartoyi, naatiroyi laawol Daara. Ka nder misiide Timbo hare mawnde waɗi. Buubakar Biro fooli. Alfaa Mammadu Paate suuɗii e ley jimbe. Buubakar Biro jokkiti mo, yi'i ka Alfaa Mammadu Paate suuɗii. On fokkiti dogugol, Almaamii felli mo, konu mun ngun soppiti mo. Almaami on toolii, fesi.

Almaami Buubakar Biro wonti Timbo. Fuuta fow huli, rewi be.

# Reference Tables

#### Table 1. Comprehensive chart of verb endings

This table may seem complicated, but it's a lot simpler than, say, the book 501 French Verbs. The verbal system in Pular has no irregular verbs and no conjugation; so these endings are the only ones you ever need to learn. And most of what you need to know is in the top half of the table ("standard endings").

If this table seems a little abstract, compare it to the next few pages, where we give examples in Pular and English of every usage of every verb form here.

R M			PEI	R F E	СТІV	E			I M P	ERFI	ЕСТІV	Е	
F O I		INFINITIVE	ASSERTED	SIMPLE	INVERTED	NEGATIVE	INFINITIVE	SIMPLE	ASSERTED	FOCUS	INVERTED	NEGATIVE	DESIDERATIVE
SE	with active ( <b>mi, a</b> ,		active (past)		focus; narrati	ive	contextual	present; subjunctive	future; habitual; progressive		focus	negative	imperative; desiderative
Ω	with stative ( <b>mido</b> , hi	pronoun i <b>da</b> , etc.)		stative			progressive	habitual					
I N G S	ACTIVE	-ugol	-ii	-i	-uɗa <sup>1</sup> -uɗen -uɗon	-aali -aa²	-ude	-a	-ay	-ata	-ataa <sup>1</sup> -eten -oton	-ataa	-u¹ -en -ee
DARD END	REFLEXIVE	-agol	-ike	-ii	-iɗa -iɗen -iɗon	-aaki	-aade	-00	-oto	-oto	-otoɗa -otoɗen -otoɗon	-ataako	-o -oɗen -ee
STAN	PASSIVE	-egol	-aama	-aa	-aɗa -aɗen -aɗon	-aaka	-eede	-ee	-ete	-ete	-eteɗa -eteɗen -eteɗon	-ataake	-e <b>*</b>
DINGS	ACTIVE	-ugol	-iino	-unoo	-unoɗa -unoɗen -unoɗon	-aano		-ay	7no	-aynoo	-aynoɗa -aynoɗen -aynoɗon	-ataano	
RITE EN	REFLEXIVE	-agol	-inooke	-inoo	-inoɗa -inoɗen -inoɗon	-anooki		-oto	ono	-otonoo	-otonoɗa -otonoɗen -otonoɗon	-atanooko	
PRETEI	PASSIVE	-egol	-anooma	-anoo	-anoɗa -anoɗen -anoɗon	-anooka		-et	eno	-etenoo	-etenoden -etenodon	-atanooke	

<sup>&</sup>lt;sup>1</sup> Inverted and imperative forms are given for the pronouns "you" singular (a), "we" inclusive (en), and "you" plural (on), in that order.

<sup>&</sup>lt;sup>2</sup> Verbs ending in **-ugol** have separate negative forms for the stative (**-aa** as in **o moyyaa**) and for the active perfective (**-aali** as in **o yahaali**). For **-agol** and **-egol** verbs there is no difference between the stative and active negative forms.

## Table 2. Examples of the most common verb forms

## Active verbs; standard endings

			ACTIVE	REFLEXIVE	PASSIVE
FOSRM		USE	-ugol	-agol	-egol
		verbal noun	yah <b>ugol</b> to go	loot <b>agol</b> to wash oneself	piy <b>egol</b> to be beaten
	ASSERTED	active (past)	<b>o</b> yah <b>ii</b> she went	<b>o</b> loot <b>ike</b> she washed herself	<b>o</b> piy <b>aama</b> he was beaten
I V E		stative	<b>himo</b> yah <b>i</b> she is gone	<b>himo</b> loot <b>ii</b> she is washed	<b>himo</b> piy <b>aa</b> he is beaten
ECT	SIMPLE	focus	ko ka saare <b>o</b> yah <b>i</b> it's to town that she went	ko ka suudu <b>o</b> loot <b>ii</b> it's at home that she washed herself	ko ka lekkol <b>o</b> piy <b>aa</b> it's at school that he was beaten
P E R F		sequential (narrative)	o imike, <b>o</b> yah <b>i</b> she got up and went	o imike <b>, o</b> loot <b>ii</b> she got up and washed herself	o imike, <b>o</b> piy <b>aa</b> he got up and was beaten
	NEGATIVE	negative	<b>o</b> yah <b>aali</b> she didn't go	<b>o</b> loot <b>aaki</b> she didn't wash herself	<b>o</b> piy <b>aaka</b> he wasn't beaten
		progressive	<b>himo</b> yah <b>ude</b> she is going	<b>himo</b> loot <b>aade</b> she is washing herself	<b>himo</b> piy <b>eede</b> he is being beaten
	INFINITIVE	contextual	ɗoo e <b>o</b> yah <b>ude</b> <i>bef ore she goes</i>	doo e <b>o</b> loot <b>aade</b> before she washes herself	doo e <b>o</b> piy <b>eede</b> before he is beaten
	SIMPLE	habitual	ñande woo <b>himo</b> yah <b>a</b> every day she goes	ñande woo <b>himo</b> loot <b>oo</b> every day she washes herself	ñande woo <b>himo</b> piy <b>ee</b> every day he is beaten
		subjunctive	bee <b>o</b> yah <b>a</b> she must go	bee <b>o</b> loot <b>oo</b> she must wash herself	bee <b>o</b> piy <b>ee</b> he must be beaten
E		sequential	o imoto, <b>o</b> yah <b>a</b> she'll get up and go	o imoto, <b>o</b> loot <b>oo</b> she'll get up and wash herself	o imoto, <b>o</b> piy <b>ee</b> he'll get up and be beaten
CTIV		future	<b>o</b> yah <b>ay</b> she will go	<b>o</b> loot <b>oto</b> she will wash herself	<b>o</b> piy <b>ete</b> he will be beaten
R F E	ASSERTED	progressive	<b>o</b> yah <b>ay</b> woni <i>she is going</i>	<b>o</b> loot <b>oto</b> woni she is washing herself	<b>o</b> piy <b>ete</b> woni he is being beaten
M P E		habitual	ñande woo <b>o</b> yah <b>ay</b> every day she goes	ñande woo <b>o</b> loot <b>oto</b> every day she washes herself	ñande woo <b>o</b> piy <b>ete</b> every day he is beaten
I	FOCUS	focus	ko ka saare <b>o</b> yah <b>ata</b> it's to town that she'll go it's to town that she's going it's to town that she goes	ko ka suudu <b>o</b> loot <b>otoo</b> it's at home that she'll wash herself it's at home that she's washing herself it's at home that she washes herself	ko ka lekkol <b>o</b> piy <b>etee</b> it's at school that he'll be beaten it's at school that he's being beaten it's at school that he is beaten
	NEGATIVE	negative	• yahat <b>aa</b> she won't go	o loot <b>ataako</b> she won't wash herself	<b>o</b> piy <b>etaake</b> he won't be beaten
		imperative	yah <b>u</b> ! <i>go!</i>	loot <b>o</b> ! wash yourself!	*
	DESIDERATIVE	desiderative	woo yo <b>o</b> yah <b>u</b> (he said) she should go	woo yo <b>o</b> loot <b>o</b> (he said) she should wash herself	woo yo <b>o</b> piy <b>e</b> (he said) he should be beaten

## Active verbs; preterite endings

			ACTIVE	REFLEXIVE	PASSIVE
]	FORM	USE	-ugol	-agol	-egol
INFINITIVE		verbal noun	yah <b>ugol</b> to go	loot <b>agol</b> to wash oneself	piy <b>egol</b> to be beaten
E	ASSERTED	active (past)	<b>o</b> yah <b>iino</b> she had gone	<b>o</b> loot <b>inooke</b> she had washed herself	o piyanooma he had been beaten
CTIV	SIMPLE	stative	<b>himo</b> yah <b>unoo</b> she was gone	<b>himo</b> loot <b>inoo</b> she was washed	<b>himo</b> piy <b>anoo</b> he was beaten
ERFEC	SIMPLE	focus	ko ka saare <b>o</b> yah <b>unoo</b> it was to town that she'd gone	ko ka suudu <b>o</b> loot <b>inoo</b> it was at home that she'd washed herself	ko ka lekkol <b>o</b> piy <b>anoo</b> it was at school that he'd been beaten
Ь	NEGATIVE	negative	<b>o</b> yah <b>aano</b> she hadn't gone	<b>o</b> piy <b>anooka</b> he hadn't been beaten	
		future	<b>o</b> yah <b>ayno</b> she was going to go she would have gone	• loot <b>otono</b> she was going to wash herself she would have washed herself	<b>o</b> piy <b>eteno</b> he was going to be beaten he would have been beaten
	ASSERTED /SIMPLE	progressive	<b>o</b> yah <b>ayno</b> woni she was going	<b>o</b> loot <b>otono</b> woni she was washing herself	<b>o</b> piy <b>eteno</b> woni he was being beaten
FECTIVE		habitual	ñande woo <b>o</b> yah <b>ayno</b> ñande woo <b>himo</b> yah <b>ayno</b> <i>every day she used to go</i>	ñande woo <b>o</b> loot <b>otono</b> ñande woo <b>himo</b> loot <b>otono</b> every day she used to wash herself	ñande woo <b>o</b> piy <b>eteno</b> ñande woo <b>himo</b> piy <b>eteno</b> <i>every day he used to be beaten</i>
IMPER	FOCUS	focus	ko ka saare o yahaynoo it's to town that she used to go it's to town that she was going it's to town that she was going to go it's to town that she would have gone	ko ka suudu o loototonoo it's at home that she used to wash herself it's at home that she was washing herself it's at home that she was to wash herself it's at home that she would've washed herself	ko ka lekkol o piyetenoo it's at school that he used to be beaten it's at school that he was being beaten it's at school that he was to be beaten it's at school that he would've been beaten
	o yahataano she wasn't going she wasn't going to go she used not to go she wouldn't have gone		she wasn't going she wasn't going to go she used not to go	o lootatanooko she wasn't washing herself she wasn't going to wash herself she used not to wash herself she wouldn't have washed herself	o piyetanooke he wasn't being beaten he wasn't going to be beaten he used not to be beaten he wouldn't have been beaten

### Examples of the most common verb forms (continued)

## Stative verbs; standard endings

			ACTIVE	REFLEXIVE	PASSIVE
FORM		USE	-ugol	-agol	-egol
	INFINITIVE verbal noun		semb <b>ugol</b> to be fat	ɗaan <b>agol</b> to be asleep	weel <b>egol</b> to be hungry
	ASSERTED	active (past)	o semb <b>ii</b> he became fat	o ɗaan <b>ike</b> she fell asleep	o weel <b>aama</b> he became hungry
CTIVE	SIMPLE	stative	himo semb <b>i</b> he is fat	himo ɗaan <b>ii</b> she is asleep	himo weel <b>aa</b> he is hungry
PERFE		focus	ko hombo semb <b>i</b> ? who is fat?	ko hombo ɗaan <b>ii</b> ? who is asleep?	ko hombo weel <b>aa</b> / who is hungry?
	NEGATIVE	negative	o semb <b>aa</b> he is not fat	o ɗaan <b>aaki</b> she is not asleep	o weel <b>aaka</b> he is not hungry
VE	ASSERTED	future	o semb <b>ay</b> he will get fat	o ɗan <b>oto</b> she will fall asleep	o weel <b>ete</b> he will be hungry
RFECTI	INFINITIVE	progressive	himo semb <b>ude</b> <i>he is getting fat</i>	himo daan <b>aade</b> she is sleeping she is falling asleep	himo weel <b>eede</b> he is getting hungry
IMPEF	NEGATIVE	negative	o semb <b>ataa</b> he will not get fat he is not getting fat	o ɗaan <b>ataako</b> she won't sleep she is not falling asleep	o weel <b>ataake</b> he won't be hungry he won't become hungry

## Stative verbs; preterite endings

			ACTIVE	REFLEXIVE	PASSIVE	
FORM		USE	-ugol	-agol	-egol	
INFINITIVE		verbal noun	semb <b>ugol</b> to be fat	ɗaan <b>agol</b> to be asleep	weel <b>egol</b> to be hungry	
	ASSERTED active (past)		o semb <b>uno</b> he had become fat	o ɗaan <b>ino</b> she had slept	o weel <b>ano</b> he had become hungry	
CTIVE	SIMPLE	stative	himo semb <b>unoo</b> <i>he was fat</i>	himo ɗaan <b>inoo</b> she was asleep	himo weel <b>anoo</b> he had become hungry	
PERFEC		focus	ko hombo semb <b>unoo</b> ? who was fat?	ko hombo ɗaan <b>inoo</b> ? <i>who was asleep?</i>	ko hombo weel <b>anoo</b> ? who was hungry?	
	NEGATIVE	negative	o semb <b>aano</b> he wasn't fat	o ɗaan <b>anooki</b> she wasn't asleep	o weel <b>anooka</b> he wasn't hungry	
ECTIVE	ASSERTED	future	o semb <b>ayno</b> he was going to get fat he would have gotten fat	o ɗaan <b>otonoo</b> she was going to sleep she would have fallen asleep	o weel <b>etenoo</b> he was going to get hungry he would have gotten hungry	
IMPERF	o semb <b>ataano</b> he was not going to get fat he wouldn't have gotten fat		he was not going to get fat	o ɗaan <b>otanooko</b> she wasn't going to sleep she wouldn't have fallen asleep	o weel <b>etanooke</b> he wouldn't be hungry he wouldn't have gotten hungry	

**Table 3. Personal Pronouns** 

			SUBJECT				
	PERSON	ENGLISH	ACTIVE	STATIVE	ОВЈЕСТ	INDEPENDENT	POSSESSIVE
A R	1 <sup>ST</sup> PERSON	I	mi	miɗo <sup>1</sup>	lan	min	an
I G U L	2 <sup>ND</sup> PERSON	you	a	hiɗa	ma	an	maa
N I S	3 <sup>RD</sup> PERSON	he she	О	himo	mo	kanko	makko
	1 <sup>ST</sup> PERSON EXCLUSIVE	<b>we</b> <i>excluding the listener</i>	men	meɗen <sup>2</sup>	men	menen	amen
R A L	1 <sup>st</sup> Person Inclusive	<b>we</b> <i>including the listener</i>	en	hiɗen	en	enen	men
P L U	2 <sup>ND</sup> PERSON	you	on	hiɗon	on	onon	mon
	3 <sup>RD</sup> PERSON	they	бе	hiɓe	бе	kanɓe	таббе

<sup>&</sup>lt;sup>1</sup> An alternate form for **mido** is **hilan**.

 $<sup>^{\</sup>rm 2}$  An alternate form for  ${\bf meden}$  is  ${\bf himen}.$  (These alternate forms are rather less common.)

Table 4. Class system summary

PRONOUN	EXAMPLE	SEMANTIC USAGE	ENDINGS				
	gorko, jannoowo	human singular forms					
on	maakiti, saariya	borrowed terms	-0				
	leemune, ñaari	generic forms					
ɓen	worɓe, jannooɓe	human plurals	-ɓe				
ɗen	ledde, pelle, gertode	pelle, gertode plurals					
ɗin	karambi, cuuɗi, velooji plurals						
	ñande, hitaande, yontere measures of time						
	saare, juulirde, sakkitorde	locations					
	woofoonde, mangoore, leemuneere	singular forms					
nden	sariire, jawre	animals	-е				
	bonnere, fenaande, hiwre, hoolaare	instances of verbs; abstract nouns					
	hoodere, jullere, yiitere	(other)					
	ngayuuri, ngaari, mboddi	animals					
	nguleendi, mbeleendi	attributes (from stative verbs)					
ndin	njoddi, fodaari	instances of verbs	- <b>i</b>				
	ñiiri, soy'yaari, toori, njuuri	food					
	leydi, condi	(other)					
	ñariiru, sondu, waandu	small animals					
	hondu, nowru, reedu	body parts	-u				
ndun	dogudu, ardu, remuru	gudu, ardu, remuru <i>instances of verbs</i>					
	suudu, woyndu, sawru	(other)					
ngen	nagge, naange, heege, yiite	(highly restricted)	-e				
	yeeso, baawo, jungo	body parts					
	waaño, jaɓɓo	instances of verbs	_				
ngon	ombaalo, beɗo, waado	circular things	-0				
	hito, tobo, sengo	other					
ngun	coggu, puccu, teewu, ñappu, mokobaaku	(various)	-u				

PRONOUN	EXAMPLE	SEMANTIC USAGE	ENDINGS
	pellal, ca'al, kaayal	augmentative	
	otowal, gertogal, bireediwal	singular forms	
ngal	kinal, koyngal, yiyal	body parts	-al
	desal, nafiqiyaagal, malal, gandal	abstract nouns	
	taabal, gatal, ɗatal, muusiɗal	(other)	
ngel	gorel, pellel, barehel	diminutive (pejorative)	-el
	barewii, geesii, giitii	augmentative (pejorative)	
ngin	sonsoliwii, pirinwii, coongii	insects	-ii
	baalii, gurii, lingii	(other)	
	caangol, ɓoggol, laawol, keerol, duhol	long or linear things	
ngol	gimol, koyɗol, gamol, kulol, giggol	instances of verbs; abstract nouns	-ol
	doŋol, gabitanwol, jaangol	(other)	
mban	mawba, mbeewa, ngesa, tuuba (various; highly restricted)		-a
kan	diina, haala, kaafa, ɗonka (various)		-a
	mangohi, bohehi, piyahi	trees	
kin	lekki, nasi	medecine	···· -i
KIN	laɓarki, laɓi, keri	sharp things	-1
	barki, danki, wonkii, ŋari	(other)	
	foññe, huɗo, makko, maaro	grasses	
kon	hunduko, karaho	the mouth	-0
	maafe	other	
kal	nebbal, di'al, lankal	diminutive of dan class	-al
kol	boobotihol, dammol, ñalahol	livestock (highly restricted)	-ol
kun	paykun, barehun, pootihun	diminutive	
koy	paykoy, barehoy, pootihoy	plural of diminutive kun class	-oy
-f	ndiyan, biraadan, nebban	liquids	
ɗan	lanɗan, nguurndan	(other)	an
ɗun	×	(catch-all class; "that")	

#### Table 5. Class pronouns

These forms are explained on page 99. No one expects you to master these; just learn the more frequently used ones (for the **on** and **ben** classes), and learn to recognize the others when you hear them.

DEFINITE ARTICLE	DEMONSTRATIVE	ACTIVE SUBJECT/OBJECT	STATIVE SUBJECT	INDEPENDENT	POSSESSIVE	INTERROGATIVE	ALIATIVE
on	00	o mo¹	himo	kanko	makko	hombo	oya
беп	bee	бе	hiɓe	kamɓe	mabbe	homɓe	беуа
ɗen	ɗee	ɗе	hiɗe	kanje	majje	honɗe	ɗeya
ɗin	đii	dì	hiɗi	kanji	majji	honɗi	ɗiya
nden	ndee	nde	hinde	kayre	mayre	honde	ndeya
ndin	ndii	ndi	hindi	kayri	mayri	hondi	ndiya
ndun	nduu	ndu	hindu	kayru	mayru	hondu	nduya
ngen	ngee	nge	hinge	kange	magge	honge	ngeya
ngon	ngoo	ngo	hingo	kango	maggo	hongo	ngoya
ngun	nguu	ngu	hingu	kangu	maggu	hongu	nguya
$ngal^2$			hingal	kangal	maggal	hongal	ngala
ngel			hingel	kangel	maggel	hongel	ngela
ngin	ngii	ngii	hingii	kangii	maggii	hongii	ngiya
ngol			hingol	kangol	maggol	hongol	ngola
mban	mbaa	mba	himba	kamba	mabba	homba	mbaya
kan	kaa	ka	hika	kanka	makka	honka	kaya
kin	kii	ki	hiki	kanki	makki	honki	kiya
kon	koo	ko	hiko	kanko	makko	honko	koya
kal			hikal	kankal	makkal	honkal	kala
kol			hikol	kankol	makkol	honkol	kola
kun			hikun	kankun	makkun	honkun	kuma
koy			hikoy	kankoy	makkoy	honkoy	koya
ɗan			hiɗan	kanjan	majjan	honɗan	ɗama
ɗun			<b>*</b> 3	kañun	mun	honɗun	ɗuma

<sup>&</sup>lt;sup>1</sup> In the **on** class, the active subject pronoun is **o** (as in "**o** yi'i lan"); the object pronoun is **mo** (as in "mi yi'i **mo**"). For all other classes, the active subject and object pronouns have the same form ("**be** yi'i lan", "mi yi'i **be**"). See "Object pronouns," page 45.

<sup>&</sup>lt;sup>2</sup> In some classes (**ngal**, **ngel**, etc.) the definite article, the demonstrative, and the active subject/object pronoun all have the same form. For example, we say "gertogal **ngal**", "**ngal** gertogal", and "mi hirsay **ngal**", whereas we would say "gorko **on**", "**oo** gorko", and "mi hirsay **mo**". See "Demonstratives," page 58.

<sup>&</sup>lt;sup>3</sup> There is no stative pronoun for the **dun** class; one must say "**dun no** moyyl", whereas in other classes we would say "**himo** moyyl", "**hingal** moyyl", etc.

#### Table 6. Some common irregular adjectives

See "The true adjectives," page 91. Irregular adjectives such as these are one of the hardest aspects of Pular to learn; as with plurals, not only the ending changes, but the initial consonant alternates unpredictably. As with the previous table, no one expects you to master these; just learn the more frequently used ones (for the **on** and **ben** classes), and learn to recognize the others when you hear them.

Other irregular adjectives include **kiddo** (old), **bajjo** (unique), **baaso** (poor), **dabbo** (short), **bodeejo** (red), **baleejo** (black), **daneejo** (white), **nayeejo** (old), **arano** (first), and **tosooko** (small).

DEFINITE ARTICLE	big	new	good	one	someone/ another one 1
on	njano	keso	moyŷo	gooto	goddo
беп	njanɗuɓe	heyɓe	moy'y'uɓe	woote	wobbe
ɗen	njane	kese	moy'y'e	goote	godde
ɗin	njani	kesi	moyyi	gooti	goɗɗi
nden	njande	heyre	moyyere	wootere	wonnde
ndin	njandi	heyri	moy⁄yiri	wootiri	wonndi
ndun	njandu	heyru	moyyuru	wooturu	wonndu
ngen	njane	hese	moy'y'e	woote	wonnge
ngon	njano	heso	moyŷo	wooto	wonngo
ngun	njanu	hesu	moyُŷu	wootu	wonngu
ngal	njanal	kesal	moyyal	gootal	gonngal
ngel	njanel	kesel	moyyel	gootel	gonngel
ngin	njanii	kesii	moyyii	gootii	gongii
ngol	njanol	kesol	moy⁄yol	gootol	gonngol
mban	njana	hesa	moy'y'a	woota	wommba
kan	njana	hesa	moy'y'a	woota	wokka
kin	njani	hesi	moyyi	wooti	wokki
kon	njano	heso	moy⁄ýo	wooto	wokko
kal	njanal	kesal	moyyal	gootal	gokkal
kol	njanol	kesol	moyyol	gootol	gokkol
kun	njanun	kesun	moyyun	gootun	gokkun
koy	njanoy	kesoy	moyyoy	gootoy	gokkoy
ɗan	njanan	kesan	moyyan	gootan	godɗan
ɗun	njanun	kesun	moyyun	gootun	goddun

<sup>&</sup>lt;sup>1</sup> This is not technically an adjective but a pronoun; we include it here to contrast with the forms of the word "one", with which it could be easily confused. See pages 92 and 93.

REFERENCE TABLES

117